

| | | Page |
|----|---------------------------------------------------|--------|
| Ι. | Foreword | 1-2 |
| 2. | Review of the Year | |
| | 2.1 Pensions Administration | 3-6 |
| | 2.2 Actuarial Valuation | 7 |
| | 2.3 Funding Strategy Statement | 7 |
| | 2.4 International Accounting Standard 19 (IAS19) | 7-8 |
| | and Financial Reporting Standard 17 (FRS17) | |
| | 2.5 Consultation on Collaboration | 8-9 |
| 3. | Recent Trends | 10 |
| 4. | Management Report | |
| | 4.1 Scheme Adminstration | - 3 |
| | 4.2 Actuarial Position | 13-14 |
| | 4.3 Administrative and Custodial Arrangements | 14-15 |
| | 4.4 Investment Powers | 16 |
| | 4.5 Investments Management | 17 |
| | 4.6 Investment Performance | 18-20 |
| | 4.7 Statement of Investment Principles | 20-21 |
| | 4.8 Funding Strategy Statement | 21 |
| | 4.9 Knowledge and Skills Framework | 21 |
| 5. | Management Structure | 22 |
| 6. | Membership Summary | 23 |
| 7. | The accounts – subject to audit | |
| | Statement of Accounts 2013-2014 | 24-25 |
| | Notes to the Accounts 2013-2014 | 26-58 |
| 8. | Appendices | |
| | Communication Policy | 59-70 |
| | Governance Policy Statement | 71-72 |
| | Governance Compliance Statement | 73-77 |
| | Statement of Investment Principles | 78-94 |
| | Statement of Compliance with the Stewardship Code | 95-96 |
| | Funding Strategy Statement | 97-117 |

I. Foreword

It has been a better year for the Gwynedd Pension Fund, largely as a result of improved performance by our equity managers and the position taken by the Fund in relation to its bond investments. In terms of our investment expectations, the overall Fund return of 8.2% is above the benchmark for the year of 6.3%. This reflects the improved performance from the active equity managers who outperformed their benchmarks, as did the absolute bond mandate which is now beginning to serve its purpose.

In comparative terms, the performance for 2013/14 was significantly better than the previous year, with the Gwynedd Fund ranked 19^{th} out of 85 in terms of investment performance compared with other local authority funds.

Markets generally produced better performance than the previous year, with equities and property performing well. Our bond mandate is absolute return and now that bond yields are negative our returns remained positive, returning 3.3% for the year (see pages 18 to 20 for details).

The fund assets stood at \pounds 1,310m at 31 March 2014, an increase of \pounds 117m during the year, as shown in the accounts on page 24.

During 2013/14 the triennial actuarial valuation as at 31 March 2013 was completed. It was good to see that the funding level increased to 85%, which is ahead of the average of 79% in England and Wales. However, the deficit increased, which was generally the case across all funds. This is primarily due to increases in life expectancy and the low level of gilt yields at the time of valuation.

The results for individual employers can be very different from those for the whole fund, and this has been taken into consideration in setting the contribution levels. For this valuation, pooling of smaller employers for contribution purposes was discontinued, and insurance was introduced to protect them from the risk of costs from early retirements due to ill-health.

In order to protect the Pension Fund from decreases in total employer contributions, from April 2014 the deficit element of each employer's contributions is paid as a monthly cash sum, rather than as a percentage of pay.

The decisions made during the valuation process were formalised in the new Funding Strategy Statement, which was circulated to all interested parties prior to formal approval by the Pensions Committee in March 2014.

The administrative unit continued their effective performance as measured against their targets (see page 6). The communications activity has been critical in helping employers to introduce the new Local Government Pensions Scheme from 1st April 2014. A significant amount of work was involved in implementing the new systems to ensure that a smooth transfer was possible.

It has been a busy year for the Pension Fund, with a number of changes and consultations taking place. The collaboration project developed by the eight pension funds in Wales has been overtaken by the Westminster Government's consultation on opportunities for collaboration, cost savings and efficiencies. Whilst there was a possibility that mergers of pension funds would be an option, this has not been proposed with the Government recognising it should be possible to achieve

efficiencies and savings through collaboration. The proposal that all equity investment should be passive, rather than active, in order to save costs was more unexpected. That would have been to this Fund's detriment last year. Our response supported the view that funds should be given the choice to comply with this proposal or explain why a decision has been made to pursue active management.

A further consultation on changes in governance arrangements is underway. The draft regulations require a Pensions Board to be established, with equal representation for employers and employees. Elected councillors can also be members of the Board, but cannot outnumber the other representatives. The current arrangement for Gwynedd Pension Fund is a Pensions Committee under Gwynedd Council's constitution. The consultation period closes in the middle of August and the Fund will be responding to the proposals.

This is my last report as Corporate Director responsible for strategic investment of the Pension Fund, as I will be taking up my new post as Gwynedd Council's Chief Executive in the Autumn. I have enjoyed my work for the Fund and I look forward to seeing it grow in the future.



Dilwyn O. Williams Corporate Director

2. Review of the Year

2.1 Pensions Administration

General and Introduction

Completing the Welsh and English Pension fund valuations, taxation on individual pension accrual, and ongoing consultation on the carrying over of the 85 year rule protections into the new CARE arrangement were the leading issues and topics during the year. The results of the funds' valuations would, for the first time, measure liabilities on a combination of final salary accruals to March 2014 and assumptions based on the new CARE arrangement. All other things being equal, it is hoped that the introduction of the CARE scheme would see Local Government Pension Scheme (LGPS) prove more sustainable in the longer term.

Gwynedd Pension Fund Valuation 2013

Scheme deficits have been a concern for a number of years, especially in light of continual increases in longevity, low gilt yields and lower than expected investment returns. Historically, smaller employers in the Gwynedd Fund had been pooled to determine common contribution rates and to share the high risk associated with fluctuations in membership, in particular the cost impact of ill health retirements.

A series of video conferences took place between Fund officers and the Actuary during the summer of 2013 to determine, agree and set assumptions for the valuation. Employers were consulted on a number of issues, with the smaller employers in particular asked to attend valuation meetings to discuss the consequences of de-pooling and the introduction of ill health insurance cover.

Ill health insurance cover

The main drawback of small employer pooling is cross subsidization of employer liabilities. In order to mitigate this, the Fund looked at alternative ways of covering the risk associated with ill health retirements, the principle reason behind pooling. Hymans Robertson recommended an insurance policy, where the premium costs would be broadly equivalent to reductions in employer contributions by not covering the previous pooled risk. Cover started from the 1 April 2014, allowing individual employers their own contribution rates based on membership profile and historical experience.

Deficit Recovery

Shifts in individual employers' active membership raised further concerns. Historically, recovery of deficits was made by means of adding a percentage of payroll on the future accrual rate based on assumtions of consistent levels of membership. However, with membership levels under threat from the current financial climate, there was a real risk that the recovery of deficit would not reach the expected level. Therefore, for the 2013 valuation the Actuary was asked to identify deficits in cash terms, rather than percentage of payroll. As a result, from I April 2014 employer contributions towards deficit were based on equal monthly cash amounts for the recovery of deficits, and percentage of payroll to account for future benefit accrual. This way the amount recovered would remain constant, irrespective of future membership levels.

The valuation timetable ran relatively smoothly, with data being sent to the Actuary on time. Preliminary results were available mid-autumn and a valuation employer meeting was arranged at Siambr Dafydd Orwig for the 7th November 2013. Individual results were distributed and employers invited to question any aspect of valuation, in terms of assumptions and results, with senior officers of Gwynedd Pension Fund and Mr Richard Warden from Hymans Robertson present to answer accordingly.

LGPS 2014 (the CARE scheme)

With the Local Government Pension Scheme Regulations 2013 being laid before parliament on 19th September 2013, there was concern over the issuing of Transitional Regulations. These regulations were, amongst other things, to set out how the "85 year rule" protections, the most complex area of the scheme, were to carry over into the new arrangement.

Draft Transitional Regulations were issued in December 2013, but the final, and much changed, regulations were only laid before Parliament on 10th March 2014 and received at Gwynedd Council on the afternoon of 12th March 2014, only nineteen days before they came into force. These were followed on 31 March by the first of eight sets of actuarial guidance, with yet more to follow.

The lateness of the transitional regulations meant that our software was not able to calculate retirement estimates accurately, resulting in manual intervention whilst upgrades were installed. Transfer and divorce calculations had to be put on hold pending further actuarial guidance, and other normally routine calculations had to be double checked manually, causing some delay. We apologise for any problems this may have caused for employers.

A presentation on LGPS 2014 was given as part of the Fund's Annual General Meeting on 25th July 2013, and followed by updated presentations during the employers' valuation meeting in November. The Fund's Communication Team organised and attended over 150 bilingual employee presentations between January and May 2014, ranging in area from Wrexham in the east to Pwllheli in the west and Holyhead in the north to Dolgellau in the south. It is estimated that approximately 2,500 have attended these presentations. The Fund's website was updated in the period leading up to 1st April to provide extensive information to both employers and members. This included new forms, documents, leaflets and booklets, most of which were also distributed in hard copy versions. I would like to offer my thanks to the Unit staff for their hard work and conscientious efforts during the valuation year, and in particular in preparing for LGPS 2014.

Taxation on Individual pension

The continuing reduction in allowances for annual and lifetime pension accrual has seen an increase in enquiries and requests for information. In the year 2014/15 these allowances will reduce further to £40,000 and £1.25m respectively, and it is expected that more members will become subject to tax charges, and consequently further enquiries.

Analysis of Scheme Demographics

In the 18 years since reorganisation in Wales (1 April 1996), the number of pensions in payment has grown from 5,043 to 8,323, an increase of 65.04%. The pension payroll now has more monthly payments than all the other Gwynedd Council payrolls combined. It includes 192 pensioners in the 90 to 100 age group with a further six over the age of 100.

The number of actives and deferreds has also grown significantly over the years. A comparison between the 1995 valuation report (the nearest year to reorganisation) and the 2013 report (the latest valuation) are shown in the table below:

| | 31/03/1995 | 31/03/2013 | % increase |
|------------------|------------|------------|------------|
| Actives | 5,428 | 14,344 | 64% |
| *Pensioners | 4,033 | 7,264 | 80% |
| Deferred Members | 1,198 | 11,000 | 818% |
| Total | 10,659 | 32,608 | 206% |

*this time the number of pensioners in the above table does not include former teachers receiving compensation

Whilst accepting that members with multi posts are now treated with separate records, the increase in general membership remains substantial, in particular the increase in deferred members. The number of early retirements during reorganisation resulted in the age profile of the fund getting younger. Now those 'younger' members are approaching or have already reached retirement age. The following table shows the number of active and deferred members in the age groups 50-55 and over 55 in the fund in March 2014.

| | Actives | Deferreds | Total |
|---------------------|---------|-----------|-------|
| Age between 50 – 55 | 2,230 | I,385 | 3,615 |
| Age 55 and over | 2,929 | 1,569 | 4,498 |
| Total | 5,199 | 2,954 | 8,113 |

These statistics point to further growth in pensioner numbers in the short to mid term. The 4,498 in the over 55 age group can, from 1 April 2014, terminate their employment and voluntarily claim immediate, if reduced, benefits.

All Wales Partnership

Discussions continue on the future of scheme administration, both in England and Wales, with pressure rising for a wholesale review of governance arrangements. As far as administration in Wales is concerned, a report produced in 2011 concluded that a greater effort on collaboration would be undertaken. So far the fruits of this collaboration have been more on producing consistent documentation, such as scheme leaflets, booklets and annual benefit statements. The next logical step to be undertaken is to look at standarising working practices and targets, so that Wales will have a more flexible pensions specialist workforce able to share work during peaks and troughs.

Budget 2014

Some significant proposals to reform defined contribution (DC) pensions were announced as part of Budget 2014, including plans to make fundamental reforms to the tax treatment of such schemes and in particular flexibility around the ability to take lump sums as an alternative to purchasing an annuity. Whilst these changes may not directly apply to the LGPS there are some changes that will apply, including increases to the trivial commutation amount, and the possibility of stopping transfers from public service pension scheme to DC schemes except in certain limited circumstances. With regard to the latter, HM Treasury has launched a consultation entitled 'Freedom and choice in pensions'.

Performance Monitoring

A certain number of the section's core activities are measured as part of the Council's Performance Monitoring. From 2010/11 targets CD9.05 and CD9.06 were reduced from a target of an average of twelve working days to ten. Both of these involve the administrative work required to process death and dependant benefits.

| | | | 2012/2013 | | 2013/2014 | |
|--------|-------------------------------------------------------------------------------------------------|---------------------------------------|------------------------------------|------------------------|-------------------------------------|------------------------|
| REF | CORE ACTIVITIES | TARGET | NO OF CASES | AVERAGE DAYS TAKEN | NO OF CASES | AVERAGE DAYS TAKEN |
| CD9.01 | Average number of work days taken to send a quotation letter offering a transfer in | 40 days | 122 | 20.55 | 132 | 28.6 |
| CD9.02 | Average number of work days taken to send a quotation letter detailing a transfer out | 40 days | 67 | 10 | 70 | 5.9 |
| CD9.03 | Average number of work days taken to send a letter informing value of benefits – estimate | 10 days | 1,255 | 5.9 | 1,109 | 7.6 |
| CD9.04 | Average number of work days taken to send a letter informing value of benefits – actual | 10 days | 638 | 38 | 471 | 5.1 |
| CD9.05 | Average no of days taken to acknowledge death of active / preserved / pensioner member | 10 days | 9 | 6.8 | 23 | 6.4 |
| CD9.06 | Average number of work days taken to notify dependents benefits | 10 days | 192 | 9.3 | 162 | 7.7 |
| CD9.07 | Monthly pension payments processed and paid on time | 100% | *Approx. Average 7877 pr mth | Reached 100% target | * Approx. Average 8193 pr mth | Reached 100% target |
| CD9.08 | Number of cases where amended payments were necessary as a result an error in the section | Not to exceed 8 cases for the year | 3 | N/A | 2 | N/A |

*The number of monthly pension payments shown includes approximately 940 former teachers in receipt of compensatory pension



Gareth Jones Pensions Manager

2.2 Actuarial Valuation

During 2013/14 the triennial formal actuarial valuation as at March 2013 was completed. The Gwynedd Fund's funding level increased from 84% to 85%, which is better than the England and Wales pension funds' average funding level of 79%. However, the deficit increased from £183m at 31 March 2010 to £210m at 31 March 2103. The deterioration in the deficit reflects the adverse conditions that the Fund has had to contend with since the previous valuation. In particular, the decrease in the real gilt yield has increased the value placed on the Fund's liabilities. The impact of the lower gilt yield has been reduced slightly by the Administering Authority's decision to increase the asset outperformance assumption from 1.4% used at the 2010 valuation to 1.7% at the 2013 valuation.

As with any set of pension scheme valuation results, this triennial valuation is just a snapshot at a particular point in time. Whilst adhering to prudent actuarial assumptions, the Gwynedd fund has managed to restrict the impact on future employer contribution rates to a reasonable increase, helping to keep the LGPS affordable, viable and fair to taxpayers.

Following advice from the actuary the employer pension contributions have been calculated as a percentage of pay for future service liabilities, and an annual cash sum paid in monthly instalments from 1st April 2014. This is to protect the pension fund from significant decreases in contributions if the numbers of employees decline due to budget reductions in the challenging current economic climate.

Further details are shown in section 4.2 below.

2.3 Funding Strategy Statement

The Funding Strategy Statement was reviewed during 2013/14, to reflect the Actuarial Valuation at 31 March 2013, and the employers participating in the Fund were consulted during this process. The Funding Strategy Statement sets out the fund-specific strategy which will identify how employers' pension liabilities are best met going forward. It includes the employer contribution rates from I April 2014 onwards.

Further details are included in section 4.8 below and a copy of the Funding Strategy is available at http://www.gwyneddpensionfund.org.uk/upload/public/attachments/1222/Funding_Strategy_Stateme http://www.gwyneddpensionfund.org.uk/upload/public/attachments/1222/Funding_Strategy_Stateme http://www.gwyneddpensionfund.org.uk/upload/public/attachments/1222/Funding_Strategy_Stateme http://www.gwyneddpensionfund.org.uk/upload/public/attachments/1222/Funding_Strategy_Stateme http://www.gwyneddpensionfund.org.uk/upload/public/attachments/1222/Funding_Strategy_Stateme

2.4 International Accounting Standard 19 (IAS19) and Financial Reporting Standard 17 (FRS17)

Definition of IASI9

IAS19 effectively defines how pension scheme assets and liabilities are to be measured for financial reporting purposes and notes that any deficit or surplus should be recognised in full as a balance sheet item, with any movements being recognised in the annual profit and loss account. IAS19 is relevant to bodies required to report under IFRS. This affected the scheduled bodies in the Pension Fund, which are part of Government accounting, namely Gwynedd Council, Isle of Anglesey County Council, Conwy County Borough Council and their foundation schools, Snowdonia

National Park Authority and the Police and Crime Commissioner for North Wales. All other employers are still subject to FRS17 reporting requirements.

Accounting for IAS19 and FRS17

Adoption of IAS19 or FRS17 means that employers have to recognise the net asset or liability, and a pensions reserve, in the balance sheet. They also have to make entries in the Consolidated Revenue Account for movements in the asset or liability relating to defined benefit schemes. For those reporting under IAS19 there were new reporting requirements and a seminar was held with employers to explain the changes prior to production of the year end reports.

IASI9 and FRSI7 Reports as at 31/03/2014

In January 2014, work was undertaken to collect all the necessary data required by the Actuary to calculate the individual IAS19 or FRS17 information for each of the Fund's employers. The majority of the reports were sent to the employers between 6th May and 12th May 2014.

IASI9 and FRSI7 Results as at 31/03/2014

The significant changes that have taken place during the year for a typical employer in the Fund are that:

- the deficit has increased due to falling real bond yields;
- this has been partially offset by strong asset returns;
- the projected pension expense for next year has also risen, due to falling bond yields.

2.5 Consultation on Collaboration

The project to examine the opportunities for improvement through collaboration across the eight local government pension funds in Wales continued during the year, with the decision to commission a business case for a collective investment vehicle in Wales. This work is currently on hold due to the relevant consultation by the Department of Communities and Local Government regarding 'Local Government Pension Scheme: Opportunities for collaboration, cost savings and efficiences' regarding the way forward for pension funds in England and Wales.

The Westminster Government's proposals include:

- Establishing common investment vehicles to provide funds with a mechanism to access economies of scale.
- Reducing investment fees and other costs of investment by using passive management for listed assets.
- Leaving discretion regarding asset allocation with the local fund authorities.
- Not to pursue fund mergers at this time.

The consultation period lasted 10 weeks to 11 July 2014. Gwynedd Council responded as administering authority for the Pension Fund. A joint response from the eight Welsh pension funds was also submitted.

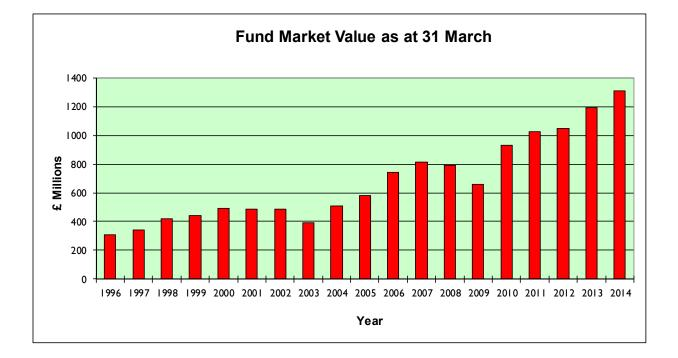
The Pension Fund's response welcomed the intention not to pursue fund mergers and to concentrate of the option of collaboration in investments in order to achieve savings and efficiencies. It also stressed the need for good governance, which allows local participation and influence on the proposed collective investment vehicles.

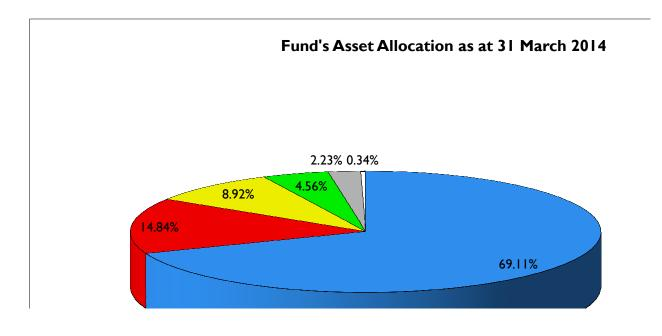
Following the consultation above, draft regulations have been issued on scheme governance, to establish a standard structure for all LGPA funds in England and Wales. The Westminster Government's intention is to enact provisions set out in the Public Service Pensions Act 2013 requiring funds to establish local pension boards to govern each fund by 1st April 2015.



Dafydd L. Edwards Head of Finance

3. Recent Trends





4. Management Report

4.1 Scheme Administration

General

The basis for the Local Government Pension Scheme (LGPS) is contained in the Local Government Pension Scheme (Benefits, Membership and Contributions) Regulations 2007 (as amended) and the Local Government Pension Scheme (Administration) Regulations 2008 (as amended).

Gwynedd Council administers the Gwynedd Pension Fund for its own employees and those of 22 other scheduled bodies (including 2 Local Authorities) and 17 admitted bodies. The Fund does not cover teachers, for whom separate arrangements exist. The Fund is financed by contributions from employees and employers, together with income earned from investments. Up to March 2008 employees contributed to the Fund at the statutory rate of 6%, with manual workers who were paying at 5% prior to 31st March 1998 contributing at this protected rate. The employer's contribution rate is assessed periodically by the Fund's Actuary.

Since April 2008 employees' contribution rates have been determined in bands according to their full time equivalent pay indexed annually in line with inflation. The bandings from 1 April 2013 are shown in the table below:

| Band | Salary Range | Contribution rate |
|------|-------------------|-------------------|
| I | £0 - £13,700 | 5.5% |
| 2 | £13,701 - £16,100 | 5.8% |
| 3 | £16,101 - £20,800 | 5.9% |
| 4 | £20,801 - £34,700 | 6.5% |
| 5 | £34,701 - £46,500 | 6.8% |
| 6 | £46,501 - £87,100 | 7.2% |
| 7 | More than £87,100 | 7.5% |

Benefits

The LGPS provides significant benefits to members. Listed below are brief details of some of the principal benefits available to members.

Benefits will normally be based on two factors: length of service during which contributions have been paid to the scheme, known as "Total Membership", and the wage or salary on which those contributions were paid (normally the last 12 months of service), known as "Final Pay".

Annual Pension

The Calculation of the annual standard pension is based on the following formula:

Final Pay x 1/80 x Total Membership to 31 March 2008, plus Final Pay x 1/60 x Total Membership from 1 April 2008 to 31 March 2014

Once the pension is in payment it will rise each April in line with the increase in the Consumer Price Index. Details of the changes to scheme regulations from 1 April 2014 will be included in the 2014/15 report.

• Lump Sum

There is also an entitlement to a standard tax-free lump sum on membership to 31 March 2008, based on the following formula:

Final Pay x 3/80 x Total Membership to 31 March 2008 only

• Conversion of Benefits

There is an option to convert part of the pension into an additional lump sum in excess of the formula shown above, but subject to HMRC limits.

Councillor Pensions

The scheme also provides access to Councillors. The benefit package is based on the pre April 2008 formula for pension and lump sum shown above but using Career Average Salary instead of Final Pay.

III-Health Retirement

If the membership period is 3 months or more, and an administering authority approved independent registered medical practitioner certifies that the member has become permanently unable to do their job or any comparable job with their employer, they will receive a pension and tax free lump sum immediately.

Benefits are calculated in the same way as for normal retirement except that if the membership period is 5 years or more, it is increased by adding extra years to compensate for premature retirement.

Early Retirement

If the membership period is 3 months or more, a member can elect to retire and receive their LGPS benefits at any time from age 60 onwards.

Between and including the ages of 55 and 59 members can elect to retire and receive their LGPS benefits, but only if their employer gives their consent.

If a member retires before the age of 65 and has not reached their normal retirement date, their pension and lump sum, may be reduced, and if retiring after age 65 benefits would be increased.

Preserved Benefits

Leavers with 3 or more months of membership are awarded preserved benefits, calculated in the same way as described in the paragraph 'Benefits', but with payment being deferred and index linked until Normal Retirement Date. Alternatively, it may be possible to transfer the equivalent value of benefits to another pension scheme.

Leavers with less than 3 months membership and no transfer of benefits in to the scheme are to be treated as if they had never been in the scheme and should have their contributions refunded directly through their pay.

Death in Service

A death grant of 3 times Final Pay is payable, regardless of the length of membership. For part-time employees, the Final Pay is not increased to its whole-time equivalent rate.

In addition, pensions are payable to surviving spouses for life, and dependent children while still in full-time education, based on the former employee's Membership and Final Pay.

Death after Retirement

Spouses and partners' pensions are payable for life whilst dependant eligible children's' pensions are payable up to a maximum age of 23 and are all based on the former employee's membership in the scheme. If death of a pensioner occurs before the pension has been paid for ten years (five years if retired before I April 2008), the balance will be paid as a lump sum.

4.2 Actuarial Position

General

The most recent actuarial valuation of the Fund was undertaken as at 31st March 2013 (previously 31st March 2010), and it requires full solvency of the Fund.

Method and Assumptions Used

The actuarial methods used in the valuation were the "Projected Unit Method" for the fund as a whole and employers who will continue to admit new entrants to the fund and the "Attained Age Method for employers who no longer admit new entrants to the fund. The main financial assumptions were as follows:

| | % per annum |
|-------------------------------------|-------------|
| Discount Rate | 4.7% |
| Pay Increases * | 4.3%** |
| Price Inflation / Pension Increases | 2.5% |

* Plus an allowance for promotional pay increases

** 1% per annum for 2013/14, 2014/15 and 2015/16, reverting to 4.3% thereafter.

The Results

The key funding objective of the Fund is to build up sufficient assets to provide adequate security for members' benefits as they accrue. When the value of the Fund's assets match the value of its liabilities the Fund is said to be 100% funded. In the valuation report for 31 March 2013, published on the 31 March 2014 by Hymans Robertson the Funding level was 85% (compared to 84% at 31 March 2010) and there was a funding shortfall of £210m. The market value of assets at the valuation date was £1,195m and liabilities were assessed to be £1,405m.

The following table sets out the valuation results for the Fund as a whole:

| | £m |
|-----------------------|-------|
| Net Liabilities :- | |
| Active Members | 699 |
| Deferred Pensioners | 185 |
| Pensioners | 521 |
| Total Net Liabilities | I,405 |
| Total Value of Assets | 1,195 |
| Surplus (Deficit) | (210) |
| Funding Level | 85% |

Common Rate of Contribution (CRC)

The CRC payable is the cost of future benefit accrual increased by an amount to bring the funding level back to 100% over a period of up to 20 years as set out in the Funding Strategy Statement. Based on the Fund's funding level at 31 March 2013, the future service contribution rate was set at 18.3% with a further 5.6% required to fund the past service deficit. The contribution from each employer is the CRC plus an individual adjustment, if appropriate, to reflect the individual circumstances of each employer.

4.3 Administrative and Custodial Arrangements

Governance

The Fund is administered within the framework established by statute, which stipulates that Gwynedd Council is the Administering Authority.

Governance Policies

The Governance Policy Statement (GPS) and the Governance Compliance Statement (GCS) states the governance practices of the Pension Fund.

Copies can be seen on the Pension Fund website.

Specialist Advice

The Local Government Pension Scheme Regulations oblige the Council to take specialist advice on investment. This advice is provided by an independent advisor from Hymans Robertson (the Fund's advisers), who joins the Pensions Committee in monitoring the Investment Managers. An advisor from Hymans is always present at the Pensions Committee's quarterly meetings with the Investment Managers.

Investment Managers

Over the period of this report, there were 5 Investment Managers, as follows: BlackRock, Fidelity International (Fidelity), Insight Investment (Insight), Veritas and Partners Group. We have also invested directly in Lothbury Investment Management's (Lothbury) Property Fund, Threadneedle's Pensions Property Fund, UBS Life Triton Property Fund and UBS Central London Office Value Added Fund.

The target distribution of Fund assets for the year is shown in the table below. The investment in infrastructure will be built up over a period of time and therefore the actual allocation has not reached the target during the year.

The target distribution of Fund assets is as follows:

| Manager | % |
|-----------------------------------------------------------|-------|
| BlackRock | 29.5 |
| Veritas | 19.0 |
| Fidelity | 19.0 |
| Insight | 15.0 |
| UBS / Lothbury / Threadneedle / BlackRock (Property Only) | 10.0 |
| Partners – Private equity | 5.0 |
| Partners – Infrastructure | 2.5 |
| Total | 100.0 |

Custodians

Some of our investment mangers have an associated custodian who holds the assets of their part of the portfolio. The managers and their associated custodians are as follows:

- BlackRock's custodian is JP Morgan Chase Bank;
- Fidelity's custodian is also JP Morgan Chase Bank;
- Insight's custodian is The Northern Trust Company;

As one of our investment managers does not have an associated custodian, the Pensions Committee has chosen to appoint:

• The Northern Trust Company as custodian of those assets managed by Veritas.

Lothbury, Threadneedle and UBS, with whom we have direct investments, have the Northern Trust Company as their custodians.

Partners Group is not included in the Fund's custody arrangements.

Administrative Procedures

Administrative procedures ensure that those transfers which do take place, between the Council and the Investment Managers, must be authorised by the signatories of two of the named officers who are on the Pension Fund's authorised signature list.

Asset Allocation

One of the key determinants of the Fund's long-term overall performance is its strategic asset allocation. The Fund's strategic asset allocation is 72.5% equities, 15% UK bonds, 10% property and 2.5% infrastructure.

| | BlackRock % | Veritas % | Fidelity % | Insight % | UBS/Thread- needle/ Lothbury/ BlackRock Property % | Partners Group % | Total % |
|--------------------------|----------------|--------------|---------------|--------------|-------------------------------------------------------------------|------------------------|------------|
| Percentage of Fund | 29.5 | 19.0 | 19.0 | 15.0 | 10.0 | 7.5 | 100.0 |
| UK Equities | 56.0 | 8.3 | 8.3 | - | - | - | 19.5 |
| Overseas Equities | 44.0 | 91.7 | 91.7 | - | - | - | 48.0 |
| North America | 7.4 | 51.8 | 51.8 | - | - | - | 21.4 |
| Europe ex-UK | 14.1 | 14.5 | 14.5 | - | - | - | 10.1 |
| Japan | 6.0 | 7.8 | 7.8 | - | - | - | 4.8 |
| Pacific Basin | 9.0 | 4.9 | 4.9 | - | - | - | 4.5 |
| Emerging Markets | 7.5 | 12.7 | 12.7 | - | - | - | 7.2 |
| Private Equity | - | - | - | - | - | 66.7 | 5.0 |
| Total Equities | 100.0 | 100.0 | 100.0 | - | - | 66.7 | 72.5 |
| UK Bonds | - | - | - | 100.0 | - | - | 15.0 |
| Total Bonds | - | - | - | 100.0 | - | - | 15.0 |
| Property | - | - | - | - | 100.0 | - | 10.0 |
| Infrastructure | | | | | | 33.3 | 2.5 |
| Total | 100.0 | 100.0 | 100.0 | 100.0 | 100.0 | 100.0 | 100.0 |

The following table shows the Fund's benchmark allocation for 2013/14.

4.4 Investment Powers

Investment Powers

The principal powers to invest are contained in the Local Government Pension Scheme (Management and Investment of Funds) Regulations 2009 as amended. These permit a wide range of investment for Fund monies which are not immediately required to pay pensions and other benefits.

Investment Restrictions

Gwynedd's current restrictions are noted in Column (A) below. However, the regulations allow administering authorities to set limits up to those to those noted in Column (B) below:

| | The Fund's Current Restrictions | Regulations: Increase the Limits to |
|---------------------------------------------------------------------------------------------------------------------------------------------------------------------------------------------------------------------------------------------------------------------------------------------------------------------------------------------------------------------------------------------------------------------------------------------------|---------------------------------------|-------------------------------------------|
| | (A) | (B) |
| 1. Any single sub-underwriting contract. | 1% | 5% |
| 2. All contributions to any single partnership. | 5% | 5% |
| 3. All contributions to partnerships. | 15% | 30% |
| 4. The sum of all loans and any deposits with any local authority, or any body with power to issue a precept or requisition to a local authority, or to the expenses of which a local authority can be required to contribute, which is an exempt person (within the meaning of the Financial Services and Markets Act 2000 [4]) in respect of accepting deposits as a result of an order made under section 38(1) of that Act. | 10% | 10% |
| 5. All investments in unlisted securities of companies. | 10% | 15% |
| 6. Any single holding. | 10% | 10% |
| 7. All deposits with any single bank, institution or person (other than the National Savings Bank). | 10% | 10% |
| 8. All sub-underwriting contracts | 15% | 15% |
| 9. All investments in units or shares of the investments subject to the trusts of unit trust schemes managed by any one body. | 25% | 35% |
| 10. All investments in open-ended investment companies where the collective investment schemes constituted by the companies are managed by one body | 25% | 35% |
| 11. All investments in units or other shares of the investments subject to the trusts of unit trust schemes and all investments in open-ended investment companies where the unit trust schemes and the collective investment schemes constituted by those companies are managed by any one body. | 25% | 35% |
| 12. Any single insurance contract. | 35% | 35% |
| I3. All securities transferred (or agreed to be transferred) by the authority under stock lending arrangements. | 25% | 35% |

4.5 Investment Management

General

The main objective of investment policy is to maximise the return on the money entrusted to the Council, consistent with acceptable levels of risk and for the annual return in the longer run to exceed the level of wage inflation. It must be borne in mind that the Fund's liabilities (pensions) are very long-term, extending to the middle of the century. These liabilities will increase with inflation, both because of the index-linking of pensions and also due to the rising level of employees' salaries and wages to the time of retirement. There is a relationship between the level of returns achieved and the contribution rate which employers are expected to pay. The Pensions Committee considers that in the long run equity returns will exceed bond returns and it is for this reason that the majority of the Fund is invested in Equities.

Investment Manager Briefs

As a result of a deliberate policy to diversify assets and investment styles, the Fund has 5 Investment Managers with varying briefs:

| Investment Manager | Brief |
|--------------------|---------|
| BlackRock | Passive |
| Fidelity | Active |
| Insight | Active |
| Veritas | Active |
| Partners | Active |

BlackRock is briefed to be a "passive" manager. The manager will allocate their mandate's asset allocation in line with that of the benchmark and in each market they aim to track stock exchange indices. As a result, their mandates' performance should be in line with their respective benchmarks. Appointing a passive manager reduces the risk of underperformance, relative to benchmark; however, it also reduces the possibility of out performance, relative to the benchmark.

All the others are "active" managers. They are given the discretion to invest in their best investment ideas. Whilst they have a great deal of flexibility, in terms of which stocks, regions and sectors they can invest in, there are a number of restrictions in place which prevents the managers deviating too far from the benchmark and taking excessive risk. Appointing active managers increases the possibility of out performance, relative to the benchmark; however it also increases the risk of underperformance, relative to benchmark.

Veritas and Fidelity have an "active" equity brief while Insight has an "active" bond brief. Partners Group has been given "active" private equity and infrastructure briefs.

4.6 Investment Performance

Quarterly Meetings

The performance of the Investment Managers is monitored on a quarterly basis. Investment Managers submit quarterly reports and valuations to the Pensions Committee, the relevant officers at Gwynedd Council and the Fund's adviser. Every quarter a meeting is held between Investment Managers, the Committee, officers and the adviser to monitor their performance during the quarter.

Performance Monitoring

Gwynedd subscribes to a service provided by the State Street Global Services which calculates the rate of return for Gwynedd and for other Pension Funds and provides comparisons.

Targets

Individual performance benchmarks for the Investment Managers are shown in the table below.

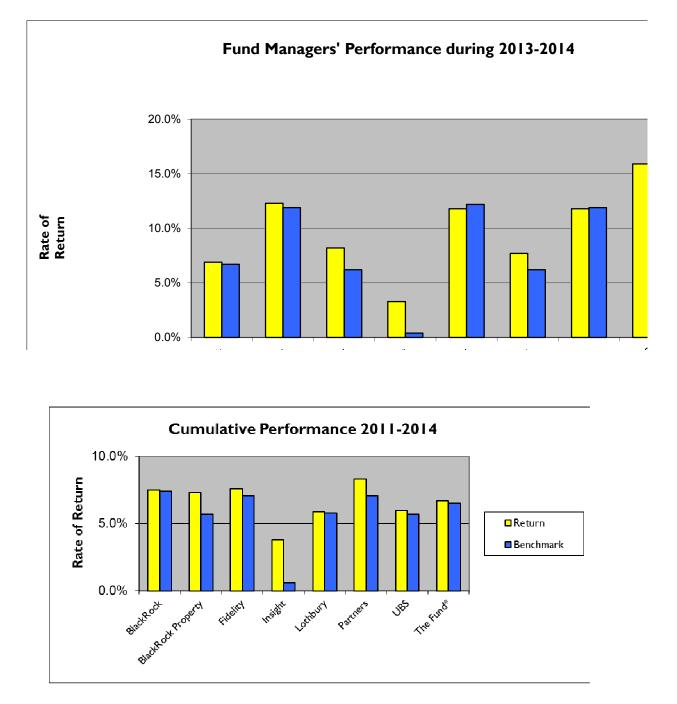
| Manager | Benchmark | Target |
|-----------|-------------------------------------------|----------------------------------------|
| BlackRock | FTSE All-Share and FTSE All-World Indices | Benchmark Return |
| Veritas | MSCI All Countries World Index | Benchmark + 2% p.a. (gross of fees) |
| Fidelity | MSCI All Countries World Index | Benchmark + 2%-3% p.a. (gross of fees) |
| Insight | Cash (Libor) | Benchmark +2% p.a. |
| Partners | MSCI World | Benchmark + 5% p.a.* |

*Partners do not have an official performance target. The target stated above is purely for indicative purposes. MSCI=Morgan Stanley Capital International

We have made direct investments with Lothbury, UBS and Threadneedle, so therefore have not given them a benchmark. However, for indicative purposes we monitor them against the IPD Balanced Property Unit Trust Index.

Fund Performance

Against the benchmark, the Fund outperformed by 1.9% during the 2013/14 financial year. The Fund achieved a return of +8.2% against a benchmark return of +6.3%. Over a three year period the Fund outperformed against the benchmark, with a return of +6.7% against a benchmark return of +6.5%.



The following graphs and table show the performance of the Managers over I and 3 years.

*These figures include an element of Capital's performance until their termination in July 2012 and an element of Veritas performance, since their inception in July 2012.

It is generally accepted that investment performance over a long period of time (say 3+ years) is a more valid indicator than over a single year as investment strategies designed to bring good performance in the longer run may from time to time suffer from short-term setbacks.

| | I Year Return | l Year | 3 Year Return | 3 Year |
|--------------------|---------------|-----------|---------------|-----------|
| | | Benchmark | | Benchmark |
| BlackRock | 6.9% | 6.7% | 7.5% | 7.4% |
| BlackRock Property | 12.3% | 11.9% | 7.3% | 5.7% |
| Fidelity | 8.2% | 6.2% | 7.6% | 7.1% |
| Insight | 3.3% | 0.4% | 3.8% | 0.6% |
| Lothbury | 11.8% | 12.2% | 5.9% | 5.8% |
| Partners | 7.7% | 6.2% | 8.3% | 7.1% |
| Threadneedle | 11.8% | 11.9% | n/a | n/a |
| UBS | 15.9% | 11.9% | 6.0% | 5.7% |
| Veritas | 11.6% | 6.2% | n/a | n/a |
| TOTAL FUND | 8.2% | 6.3% | 6.7% | 6.5% |

Local Authority League Table

Each year The WM Company produces a League Table that ranks Local Authority Pension Funds according to their investment performance during the financial year. Out of the 85 pension funds who subscribe to the service, Gwynedd was 12^{th} and ranked in the 19^{th} percentile with a return of +8.2% compared to the median of +6.5%.

The following table shows the performance of the Fund in the Local Authority League Tables each year over the past 10 years.

| The Year to | Fund | Fund | Fund | Median | Percentile |
|---------------|-----------|---------|---------|---------|-------------------------|
| | Benchmark | Target | Return | Return | |
| 31 March 2014 | 6.7% | 7.71% | 8.2% | 6.5% | 19 th |
| 31 March 2013 | 12.7% | 14.2% | 11.7% | 13.8% | 90 th |
| 31 March 2012 | 0.70% | 0.99% | 0.50% | 3.0% | 92 nd |
| 31 March 2011 | 7.80% | 9.26% | 8.50% | 8.10% | 40 th |
| 31 March 2010 | 40.80% | 41.59% | 39.70% | 35.60% | 20 th |
| 31 March 2009 | -20.60% | -20.25% | -20.60% | -20.30% | 57 th |
| 31 March 2008 | -3.70% | -2.80% | -5.70% | -3.10% | 85 th |
| 31 March 2007 | 7.70% | 8.56% | 6.70% | 7.00% | 56 th |
| 31 March 2006 | 25.70% | 26.89% | 24.4% | 25.0% | 54 th |
| 31 March 2005 | 12.30% | 13.15% | 11.5% | 11.3% | 43 rd |

4.7 Statement of Investment Principles

General

Local Government Pension Scheme administering authorities are required to prepare and publish a written Statement of Investment Principles (SIP).

Reviewing the SIP

A full review of the SIP was undertaken during 2012/13. Following consultation with employers and union representatives the following changes were made:

- Inclusion of infrastructure as an asset classification for investment by the fund.
- Change of investment limits in limited partnerships and benchmarks to include the agreed infrastructure investment.
- Inclusion of the Fund's commitment to the Stewardship Code and membership of the Local Authority Pension Fund Forum (LAPFF) to enhance consideration of and influence over social, environmental and ethical issues in investee companies.

Copies of the SIP

Copies of the current SIP have been sent out to all the Fund's employers, investment managers, the actuary, adviser and union representatives.

A copy can be seen on the Pension Fund website.

4.8 Funding Strategy Statement

General

Local Government Pension Scheme (LGPS) administering authorities are required to prepare and publish a Funding Strategy Statement (FSS).

LGPS benefits are guaranteed by statute and thereby the pensions promise is secure. The FSS addresses the issue of managing the need to fund those benefits over the long term, whilst at the same time facilitating scrutiny and accountability through improved transparency and disclosure. It also provides LGPS administering authorities with a statutory framework within which to manage their Funds' long-term pension liabilities going forward.

Reviewing the FSS

The FSS was reviewed during 2013/14 as part of the 31 March 2013 Actuarial Valuation process. The review process involved consultation with all the Fund's employers and the Fund's Actuary. The current FSS was adopted by the Pensions Committee on 17th March 2014.

Copies of the FSS

Copies of the FSS were sent out to all the Fund's employers and the fund's actuary, adviser and union representatives on 31st March 2014.

A copy can be seen on the Pension Fund website.

4.9 Knowledge and Skills Framework

The Pensions Committee has formally adopted the following knowledge and skills policy statement:

This organisation recognises the importance of ensuring that all staff and members charged with the financial administration and decision-making with regard to the pension scheme are fully equipped with the knowledge and skills to discharge the duties and responsibilities allocated to them.

It therefore seeks to utilise individuals who are both capable and experienced and it will provide training for staff and members of the pensions decision-making bodies to enable them to acquire and maintain an appropriate level of expertise, knowledge and skills.

The Pensions Committee agreed that a self assessment questionnaire be circulated to members of the Committee in order to establish the training requirements before moving on to develop an appropriate training programme. The results of the questionnaire will be used to identify the training required.

5. Management Structure

Administering Authority Gwynedd Council

Pensions Committee 2013/14

Councillor Peter Read (Chairman 2013/14) Councillor John Pughe Roberts (Vice-Chairman 2013/14) Councillor Stephen Churchman (Vice-Chairman 2014/15) Councillor Trevor Edwards Councillor Peredur Jenkins Councillor Peredur Jenkins Councillor Dafydd Meurig Councillor Dafydd Meurig Councillor W. Tudor Owen (Chairman 2014/15) Councillor Tom Jones (Co-opted Member to April 2013) Councillor Hywel Eifion Jones (Co-opted Member from May 2013) Councillor Margaret Lyon (Co-opted Member)

Corporate Director

Mr Dilwyn O. Williams

Head of Finance ("Section 151 Officer")

Mr Dafydd L. Edwards

Advisor

Mr Paul Potter (Hymans Robertson)

Investment Managers

BlackRock Fidelity International Insight Investment Lothbury Partners Group Threadneedle UBS Global Asset Management Limited Veritas

Actuaries Hymans Robertson

Custodian Northern Trust

Bankers Barclays Bank plc Auditors

Wales Audit Office

Contact Details

Enquiries and more detailed information regarding:

• the Gwynedd Pension Fund can be obtained by contacting:

Mr Gareth Jones, Pensions Manager, Gwynedd Council, Council Offices, Caernarfon, Gwynedd. LL55 ISH

© 01286 679612
 © 01286 679589
 I garethjones@gwynedd.gov.uk

• the Fund's investment and accounting activities should be made to:

Mrs Caroline Roberts, Investment Manager, Finance Department, Gwynedd Council, Council Offices, Caernarfon, Gwynedd. LL55 ISH

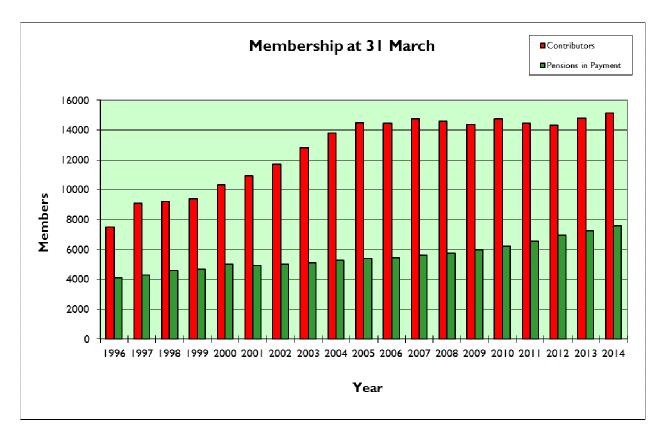
© 01286 679128
 © 01286 679589
 ⊆ carolineroberts@gwynedd.gov.uk

Fund Website

www.gwyneddpensionfund.org.uk

6. Membership Summary

The graph below shows the changes in the Fund's membership over the last 19 years. It shows that while the number of pensioners has slowly increased from 4,092 in 1996 to 7,584 in 2014, the number of active contributors has more than doubled, from 7,511 in 1996 to 15,131 in 2014.



The table below provides the membership summary:

| 31 March | Description | 31 March |
|----------|---------------------|----------|
| 2013 | | 2014 |
| 14,798 | Contributors | 15,131 |
| 8,369 | Deferred Pensioners | 10,500 |
| 7,231 | Pensions in Payment | 7,584 |
| 1,385 | Unclaimed Benefits | 1,424 |
| 31,783 | Total Membership | 34,639 |

7. Statement of Accounts 2013 -14 subject to audit

| 31 March 2013 £'000 | | Notes | 31 March 2014 £'000 |
|---------------------------|-----------------------------------------------------------------------------------------------|-------|---------------------------|
| £ 000 | Dealings with members, employers and | | £ 000 |
| | others directly involved in the fund | | |
| 63,451 | Contributions Receivable | 7 | 65,700 |
| 18 | Interest on Deferred Contributions | | 17 |
| I | Income from Divorce Calculations | | 3 |
| 0 | Interest on Late Payment of Contributions | | (|
| 3,126 | Transfers in from other pension schemes | 8 | 3,810 |
| 66,596 | Total contributions received | | 69,530 |
| (41,714) | Benefits Payable | 9 | (45,167 |
| (2,592) | Payments to and on account of leavers | 10 | (1,516 |
| (1,068) | Administrative Expenses | 11 | (1,268 |
| (45,374) | Total benefits paid | | (47,951 |
| 21,222 | Net additions from dealings with members | | 21,579 |
| | Returns on Investments | | |
| 11,929 | Investment income | 12 | 13,993 |
| (335) | Taxes on income | 13 | (466 |
| 116,102 | Profit and (losses) on disposal of investments and changes in the market value of investments | 15 | 88,42 |
| (5,720) | Investment management expenses | 14 | (6,850 |
| 121,976 | Net returns on investments | | 95,098 |
| | | | |
| | Net assets of the Fund | | |
| 1,049,671 | | | 1,192.86 |
| 1,049,671 21,222 | At I st April | | 1,192,86' 21,57' |
| | | | |

GWYNEDD PENSION FUND ACCOUNTS 2013-14

| 31 March 2013 | | Notes | 31 March 2014 |
|------------------|------------------------|-------|------------------|
| £'000 | | Notes | £'000 |
| 1,170,051 | Investment assets | 15 | 1,280,403 |
| 17,316 | Cash deposits | 15 | 15,453 |
| 1,187,367 | | | 1,295,856 |
| (4,297) | Investment liabilities | 15 | (308) |
| 13,682 | Current assets | 20 | 17,450 |
| (3,883) | Current liabilities | 21 | (3,452) |
| 1,192,869 | | | 1,309,546 |

NET ASSETS STATEMENT AS AT 31 MARCH

The Financial Statements do not take into account the Fund's liability to pay pensions and other benefits to all the present contributors to the Fund after the scheme year end, but rather summarise the transactions and net assets of the scheme. The liabilities of the Fund are taken into account in the periodic actuarial valuations of the Fund (the most recently as at 31 March 2013) and are reflected in the levels of employers' contributions determined at the valuation, so that the Fund will again be able to meet 100% of future liabilities. The actuarial present value of promised retirement benefits is shown in Note 19.

NOTES TO THE GWYNEDD PENSION FUND ACCOUNTS

NOTE I – DESCRIPTION OF FUND

The Gwynedd Pension Fund ("the fund") is part of the Local Government Pension Scheme and is administered by Gwynedd Council. The council is the reporting entity for this pension fund. The following description of the fund is a summary only. For more detail, reference should be made to the Gwynedd Pension Fund Annual Report 2013/14 and the underlying statutory powers underpinning the scheme, namely the Superannuation Act 1972 and the Local Government Pension Scheme (LGPS) Regulations.

a) General

The fund is governed by the Superannuation Act 1972. The fund is administered in accordance with the following secondary legislation:

- the LGPS (Benefits, Membership and Contributions) Regulations 2007 (as amended);
- the LGPS (Administration) Regulations 2008 (as amended);
- the LGPS (Management and Investment of Funds) Regulations 2009.

It is a contributory defined pension scheme administered by Gwynedd Council to provide pensions and other benefits for pensionable employees of Gwynedd Council, two other local authorities and other scheduled, resolution and admission bodies within the old Gwynedd County Council area. Teachers, police officers and firefighters are not included as they are in other national pension schemes. The fund is overseen by the Pensions Committee, which is a committee of Gwynedd Council.

b) Membership

Membership of the LGPS is voluntary and employees are free to choose whether to join the scheme, remain in the scheme or make their own personal arrangements outside the scheme. Organisations participating in the Gwynedd Pension Fund include:

- Scheduled bodies, which are local authorities and similar bodies whose staff are automatically entitled to be members of the fund.
- Resolution bodies, which are city, town and parish councils. They have the power to decide if their employees can join the LGPS and pass a resolution accordingly.
- Admission bodies, which are other organisations that participate in the fund under an admission agreement between the fund and the relevant organisation. Admitted bodies include voluntary, charitable and similar bodies or private contractors undertaking a local authority function following outsourcing to the private sector.

There are 59 employer organisations within Gwynedd Pension Fund including the council itself, as detailed below:

| Gwynedd Pension Fund | 31 March 2013 | 31 March 2014 |
|-----------------------------------------|---------------|---------------|
| Number of employers with active members | 40 | 39 |
| Number of employees in scheme | | |
| Gwynedd Council | 5,391 | 6,525 |
| Other employers | 9,408 | 8,606 |
| Total | 14,799 | 15,131 |
| Number of pensioners | | |
| Gwynedd Council | 2,153 | 2,296 |
| Other employers | 5,078 | 5,288 |
| Total | 7,23 I | 7,584 |
| Deferred pensioners | | |
| Gwynedd Council | 3,601 | 4,313 |
| Other employers | 4,768 | 6,187 |
| Total | 8,369 | 10,500 |

The following bodies are active employers within the Pension Fund:

| Scheduled Bodies | | | | |
|-----------------------------------------------------|-----------------------------------|--|--|--|
| Gwynedd Council | Snowdonia National Park | | | |
| Conwy County Borough Council | Bryn Eilian School | | | |
| Isle of Anglesey County Council | Emrys ap Iwan School | | | |
| Police and Crime Commissioner for North Wales | Pen y Bryn School | | | |
| Llandrillo – Menai Group | Eirias High School | | | |
| Resolution Bo | dies | | | |
| Llanllyfni Community Council | Ffestiniog Town Council | | | |
| Bangor City Council | Llandudno Town Council | | | |
| Abergele Town Council | Llangefni Town Council | | | |
| Colwyn Bay Town Council | Menai Bridge Town Council | | | |
| Beaumaris Town Council | Towyn and Kinmel Bay Town Council | | | |
| Holyhead Town Council | Tywyn Town Council | | | |
| Caernarfon Town Council | | | | |
| Admission Bo | dies | | | |
| Coleg Harlech WEA | North Wales Society for the Blind | | | |
| CAIS | Conwy Voluntary Services | | | |
| Conwy Citizens Advice Bureau | Careers Wales North West | | | |
| Ynys Môn Citizens Advice Bureau | Mantell Gwynedd | | | |
| Cwmni Cynnal | Medrwn Môn | | | |
| Cwmni'r Fran Wen | Menter Môn | | | |
| Holyhead Joint Burial Committee | | | | |
| Community Admiss | ion Bodies | | | |
| Cartrefi Conwy | Cartrefi Cymunedol Gwynedd | | | |
| Transferee Admiss | ion Body | | | |
| Eden Foods (no active members since 31 August 2013) | Jewsons | | | |

c) Funding

Benefits are funded by contributions and investment earnings. Contributions are made by active members of the fund in accordance with the LGPS (Benefits, Membership and Contributions) Regulations 2007 and range from 5.5% to 7.5% of pensionable pay for the financial year ending 31 March 2014. Employee contributions are matched by employers' contributions which are set based on triennial actuarial funding valuations. During 2013/14 employer contribution rates ranged from 5.1% to 29.1% of pensionable pay. New employer contribution rates will be applied from 1st April 2014 following the actuarial valuation carried out as at 31 March 2013.

d) Benefits

Pension benefits under the LGPS are based on final pensionable pay and length of pensionable service, summarised below:

| | Service pre I April 2008 | Service post 31 March 2008 | |
|------------------------------------------|---------------------------------------------|-------------------------------------------------|--|
| Panaian | Each year worked is worth | Each year worked is worth | |
| Pension I/80 x final pensionable salary. | | 1/60 x final pensionable salary. | |
| | Automatic lump sum of 3 x salary. | No automatic lump sum. | |
| | In addition, part of the annual pension can | Part of the annual pension can be | |
| Lump Sum | be exchanged for a one-off tax-free cash | exchanged for a one-off tax-free cash | |
| | payment. A lump sum of £12 is paid for each | payment. A lump sum of $\pounds 12$ is paid for | |
| | £1 of pension given up. | each £1 of pension given up. | |

Service from 1 April 2014 onwards will be based on new regulations as follows:

| | Service post 31 March 2014 | |
|----------|---------------------------------------------------|--|
| Pension | Each year worked is worth | |
| Felision | 1/49 x career average revalued earnings (CARE) | |
| | No automatic lump sum. | |
| Lump Sum | Part of the annual pension can be exchanged for a | |
| | one-off tax-free cash payment. A lump sum of £12 | |
| | is paid for each £1 of pension given up. | |

There are a range of other benefits provided under the scheme including early retirement, disability pensions and death benefits. For more details, please refer to the Gwynedd Pension Fund scheme handbook available from Gwynedd Council's Pensions Section.

Benefits are index-linked in order to keep pace with inflation.

NOTE 2 – BASIS OF PREPARATION

The Statement of Accounts summarises the fund's transactions for the 2013/14 financial year and its position at year-end as at 31 March 2014. The accounts have been prepared in accordance with the Code of Practice on Local Authority Accounting in the United Kingdom 2013/14 which is based upon International Financial Reporting Standards (IFRS), as amended for the UK public sector.

The accounts summarise the transactions of the fund and report on the net assets available to pay pension benefits. The accounts do not take account of obligations to pay pensions and benefits which fall due after

the end of the financial year. The actuarial present value of promised retirement benefits, valued on an International Accounting Standard (IAS) 19 basis, is disclosed at Note 19 of these accounts.

NOTE 3 – SUMMARY OF SIGNIFICANT ACCOUNTING POLICIES

Fund account – revenue recognition

a) Contribution Income

Normal contributions, both from the members and from the employer, are accounted for on an accruals basis at the percentage rate recommended by the fund actuary in the payroll period to which they relate.

Employers' augmentation contributions and pensions strain contributions are accounted for in the period in which the liability arises. Any amount due in year but unpaid will be classed as a current financial asset. Amounts not due until future years are classed as long-term financial assets.

b) Transfers to and from other schemes

Transfer values represent the amounts received and paid during the year for members who have either joined or left the fund during the financial year and are calculated in accordance with the Local Government Pension Scheme Regulations (see Notes 8 and 10).

Individual transfers in and out are accounted for on a receipts and payments basis, which is normally when the member liability is accepted or discharged.

Transfers in from members wishing to use the proceeds of their additional voluntary contributions (see below) to purchase scheme benefits are accounted for on a receipts basis and are included in Transfers In (see Note 8).

Bulk (group) transfers are accounted for on an accruals basis in accordance with the terms of the transfer agreement.

c) Investment income

i) Interest income

Interest income is recognised in the fund account as it accrues, using the effective interest rate of the financial instrument as at the date of acquisition or origination. Income includes the amortisation of any discount or premium, transaction costs or other differences between the initial carrying amount of the instrument and its amount at maturity calculated on an effective interest rate basis.

ii) Dividend income

Dividend income is recognised on the date the shares are quoted ex-dividend. Any amount not received by the end of the reporting period is disclosed in the net assets statement as a current financial asset.

iii) Distributions from pooled funds including property

Distributions from pooled funds are recognised at the date of issue. Any amount not received by the end of the reporting period is disclosed in the net assets statement as a current financial asset.

iv) Movement in the net market value of investments.

Changes in the net market value of investments (including investment properties) are recognised as income and comprise all realised and unrealised profits/losses during the year.

Fund account – expense items

d) Benefits payable

Pensions and lump-sum benefits payable include all amounts known to be due as at the end of the financial year. Any amounts due but unpaid are disclosed in the net assets statement as current liabilities.

e) Taxation

The fund is a registered public service scheme under section I(I) of Schedule 36 of the Finance Act 2004 and as such is exempt from UK income tax on interest received and from capital gains tax on the proceeds of investments sold. Income from overseas investments suffers withholding tax in the country of origin, unless exemption is permitted. Irrecoverable tax is accounted for as a fund expense as it arises.

f) Administrative expenses

All administrative expenses are accounted for on an accruals basis. All staff costs of the pensions administration team are charged direct to the fund. Management, accommodation and other overheads are apportioned to the fund in accordance with council policy.

g) Investment management expenses

All investment management expenses are accounted for an accruals basis.

Fees of the external investment managers and custodian are agreed in the respective mandates governing their appointments. Broadly, these are based on the market value of the investments under their management and therefore increase or reduce as the value of these investments change.

In addition the fund has negotiated with the following manager that an element of their fee be performance related:

Fidelity – Global Equity

Performance-related fees of £37,844 were paid to the managers in 2013/14 (£0 in 2012/13).

The cost of obtaining investment advice from external consultants is included in investment management charges.

A proportion of the council's costs representing management time spent by officers on investment management is also charged to the fund.

Net assets statement

h) Financial assets

Financial assets are included in the net assets statement on a fair value basis as at the reporting date. A financial asset is recognised in the net assets statement on the date the fund becomes party to the contractual acquisition of the asset. From this date any gains or losses arising from changes in the fair value of asset are recognised by the fund.

The values of investments as shown in the net assets statement have been determined as follows:

i) Market-quoted investments

The value of an investment for which there is a readily available market price is determined by the bid market price ruling on the final day of the accounting period.

ii) Fixed interest securities

Fixed interest securities are recorded at net market value based on their current yields.

iii) Unquoted investments

The fair value of investments for which market quotations are not readily available is determined as follows:

- Valuations of delisted securities are based on the last sale price prior to delisting, or where subject to liquidation, the amount the Fund expects to receive on wind-up, less estimated realisation costs.
- Securities subject to takeover offer the value of the consideration offered under the offer, less estimated realisation costs.
- Directly held investments include investments in limited partnerships, shares in unlisted companies, trusts and bonds. Other unquoted securities typically include pooled investments in property, infrastructure, debt securities and private equity. The valuation of these pools or directly held securities is undertaken by the investment manager or responsible entity and advised as a unit or security price. The valuation standards followed in these valuations adhere to industry guidelines or to standards set by the constituent documents of the pool or the management agreement.
- Investments in unquoted property and infrastructure pooled funds are valued at the net asset value or a single price advised by the fund manager.
- Investments in private equity funds and unquoted listed partnerships are valued based on the fund's share of the net assets in the private equity fund or limited partnership using the latest financial statements published by the respective fund managers in accordance with IFRS guidelines. It is important to recognise the highly subjective nature of determining the fair value of private equity investments. They are inherently based on forward-looking estimates and judgements involving many factors.

iv) Limited partnerships

Fair value is based on the net asset value ascertained from periodic valuations provided by those controlling the partnership.

v) Pooled investment vehicles

Pooled investments vehicles are valued at closing bid price if both bid and offer prices are published; or if single priced, at the closing single price. In the case of pooled investment vehicles that are accumulation funds, change in market value also includes income which is reinvested in the fund, net of applicable withholding tax.

i) Foreign currency transactions

Dividends, interest and purchases and sales of investments in foreign currencies have been accounted for at the spot market rates at the date of transaction. End-of-year spot market exchange rates are used to value cash balances held in foreign currency bank accounts, market values of overseas investments and purchases and sales outstanding at the end of the reporting period.

j) Derivatives

The fund uses derivative financial instruments to manage its exposure to specific risks arising from its investment activities. The fund does not hold derivatives for speculative purposes.

Derivative contract assets are fair valued at bid prices and liabilities are fair valued at offer prices. Changes in the fair value of derivative contracts are included in change in market value.

The future value of forward currency contracts is based on market forward exchange rates at the year-end date and determined as the gain or loss that would arise if the outstanding contract were matched at the year-end with an equal and opposite contract.

k) Cash and cash equivalents

Cash comprises cash in hand and demand deposits. Cash equivalents are short-term, highly liquid investments that are readily convertible to known amounts of cash and that are subject to minimal risk of changes in value.

I) Financial liabilities

The fund recognises financial liabilities at fair value as at the reporting date. A financial liability is recognised in the net assets statement on the date the fund becomes party to the liability. From this date any gains or losses arising from changes in the fair value of the liability are recognised by the fund.

m) Actuarial present value of promised retirement benefits

The actuarial present value of promised retirement benefits is assessed on a triennial basis by the scheme actuary in accordance with the requirements of IAS19 and relevant actuarial standards.

As permitted under IAS26, the fund has opted to disclose the actuarial present value of promised retirement benefits by way of a note to the net assets statement. (Note 19).

n) Additional voluntary contributions

Gwynedd Pension Fund provides an additional voluntary contributions (AVC) scheme for its members, the assets of which are invested separately from those of the pension fund. There are three AVC funds. They are held with Clerical Medical, The Equitable Life Assurance Society and Standard Life. The AVC providers secure additional benefits on a money purchase basis for those members electing to pay additional voluntary contributions. Members participating in these arrangements each receive an annual statement made up to 31 March confirming the amounts held in their account and the movements in year.

AVCs are not included in the accounts in accordance with section 4(2)(b) of the Local Government Pension Scheme (Management and Investment of Funds) Regulations 2009 (SI 2009/3093) but are disclosed as a note only (Note 22).

NOTE 4 – CRITICAL JUDGEMENTS IN APPLYING ACCOUNTING POLICIES

Unquoted private equity and infrastructure investments

It is important to recognise the highly subjective nature of determining the fair value of private equity investments. They are inherently based on forward-looking estimates and judgements involving many factors. Unquoted private equities and infrastructure are valued by the investment managers using guidelines set out by IFRS accounting standards. The value of unquoted securities at 31 March 2014 was £64 million (£62 million at 31 March 2013).

Pension fund liability

The pension fund liability is calculated every three years by the appointed actuary, with annual updates in the intervening years. The methodology used is in line with accepted guidelines and in accordance with IAS19. Assumptions underpinning the valuations are agreed with the actuary and are summarised in Note 18. This estimate is subject to significant variances based on changes to the underlying assumptions.

NOTE 5 – ASSUMPTIONS MADE ABOUT THE FUTURE AND OTHER MAJOR SOURCES OF ESTIMATION UNCERTAINTY

The Statement of Accounts contains estimated figures that are based on assumptions made by the council about the future or that are otherwise uncertain. Estimates are made taking into account historical experience, current trends and other relevant factors. However, because balances cannot be determined with certainty, actual results could be materially different from the assumptions and estimates.

The items in the net assets statement at 31 March 2014 for which there is a significant risk of material adjustment in the forthcoming financial year are as follows:

| ltem | Uncertainties | Effect if actual results differ from assumptions |
|---------------------|-------------------------------------------------|--------------------------------------------------|
| Actuarial present | Estimation of the net liability to pay pensions | The net pension liability would change if |
| value of promised | depends on a number of complex judgements | the assumptions used were changed. For |
| retirement benefits | relating to the discount rate used, the rate at | instance, an increase in the discount rate |
| | which salaries are projected to increase, | assumption would result in a decrease in |
| | changes in retirement ages, mortality rates | the pension liability, an increase in assumed |
| | and expected returns on pension fund assets. | earnings inflation would increase the value |
| | A firm of consulting actuaries is engaged to | of liabilities and an increase in assumed life |
| | provide the fund with expert advice about | expectancy would increase the liability. |
| | the assumptions to be applied. | |
| Debtors | At 31 March 2014, the fund had a balance of | If collection rates were to deteriorate, it |
| | sundry debtors of £6.8m. A review of | would be necessary to reconsider this |
| | significant balances suggested that it was not | decision. |
| | appropriate to make any impairment of the | |
| | debts. | |
| Private equity and | Private equity and infrastructure investments | The total private equity investments in the |
| infrastructure | are valued at fair value in accordance with | financial statements are £64 million. There |
| | IFRS accounting standards. These investments | is a risk that this investment may be under |
| | are not publicly listed and as such there is a | or overstated in the accounts. |
| | degree of estimation involved in the | |
| | valuation. | |

NOTE 6 - EVENTS AFTER THE BALANCE SHEET DATE

There have been no events since 31 March 2014, and up to the date when these accounts were authorised, that require any adjustments to these accounts.

NOTE 7 – CONTRIBUTIONS RECEIVABLE

| 2012/13 | | 2013/14 |
|---------|-------------------|---------|
| £'000 | | £'000 |
| 49,126 | Employers | 50,908 |
| 14,325 | Employees/Members | 14,792 |
| 63,451 | | 65,700 |

By category

By authority

| 2012/13 | | 2013/14 |
|---------|---------------------------|---------|
| £'000 | | £'000 |
| 21,333 | Gwynedd Council | 23,297 |
| 36,999 | Other Scheduled bodies | 38,065 |
| 2,827 | Admission bodies | 1,722 |
| 2,033 | Community admission body | 2,369 |
| 63 | Transferee admission body | 31 |
| 142 | Resolution Body | 162 |
| 54 | Closed fund* | 54 |
| 63,451 | | 65,700 |

* Closed fund – These are contributions received from North Wales Magistrates Court Committee which was an admitted body but is now a closed fund.

NOTE 8 – TRANSFERS IN FROM OTHER PENSION FUNDS

| 2012/13 | | 2013/14 |
|---------|----------------------|---------|
| £'000 | | £'000 |
| 3,126 | Individual transfers | 3,810 |
| 3,126 | | 3,810 |
| 5,120 | | |

NOTE 9 - BENEFITS PAYABLE

By category

| 2012/13 | | 2013/14 |
|---------|----------------------------------------------|---------|
| £'000 | | £'000 |
| 32,237 | Pensions | 34,425 |
| 8,583 | Commutation and lump sum retirement benefits | 9,787 |
| 894 | Lump sum death benefits | 955 |
| 41,714 | | 45,167 |

By authority

| 2012/13 | | 2013/14 |
|---------|---------------------------|---------|
| £'000 | | £'000 |
| 10,169 | Gwynedd Council | 11,613 |
| 18,182 | Other Scheduled bodies | 20,012 |
| 1,223 | Admission bodies | 984 |
| 543 | Community admission body | 1,000 |
| 15 | Transferee admission body | 75 |
| 11,495 | Closed Fund | 11,414 |
| 87 | Resolution Body | 69 |
| 41,714 | | 45,167 |
| | | |

NOTE 10 - PAYMENTS TO AND ON ACCOUNT OF LEAVERS

| 2012/13 | | 2013/14 |
|---------|-----------------------------------------------|---------|
| £'000 | | £'000 |
| | Refunds to members leaving service net of tax | |
| 37 | repayments | (1) |
| I | Payments for members joining state scheme | I |
| 2,554 | Individual transfers | 1,516 |
| 2,592 | _ | 1,516 |
| | = | |

NOTE || – ADMINISTRATIVE EXPENSES

| 2012/13 | | 2013/14 |
|---------|-------------------------------|---------|
| £'000 | | £'000 |
| 393 | Direct employee costs | 427 |
| 87 | Other direct costs | 209 |
| 434 | Support services including IT | 366 |
| 66 | Pension fund committee | 50 |
| 25 | External audit fees | 29 |
| 63 | Actuarial fees | 187 |
| 1,068 | | 1,268 |

Administrative expenses include amounts charged to the Pension Fund by Gwynedd Council for staff costs, support services and accommodation. Further details are given in Note 23.

NOTE 12 – INVESTMENT INCOME

| 2012/13 | | 2013/14 |
|---------|-----------------------------|---------|
| £'000 | | £'000 |
| 6 | Fixed Interest Securities | 0 |
| 1,176 | UK equities | 2,816 |
| 5,052 | Overseas equities | 5,374 |
| 923 | Private equity | 1,264 |
| 0 | Infrastructure | 99 |
| 4,593 | Pooled property investments | 4,322 |
| 179 | Interest on cash deposits | 118 |
| 11,929 | | 13,993 |
| 11,929 | | |

The Gwynedd Pension Fund has three bank accounts which are held as part of Gwynedd Council's Group of Bank Accounts. The overall surplus cash held in the Group of Bank Accounts is invested on a daily basis. At the end of the financial year, Gwynedd Council pays interest over to the Pension Fund, based on the Fund's daily balances over the year.

The Council had a deposit of £4m with Heritable Bank, which went into administration in October 2008. An impairment of £2,723 was charged to the Pension Fund in 2012/13. During 2013/14 a distribution of £36,327 was received by the Pension Fund. These amounts have been included in the interest on cash deposits figure for the relevant year in the above table. Further information is included in Note 26.

NOTE 13 – TAXES ON INCOME

| 2012/13 | | 2013/14 |
|---------|----------------------------|---------|
| £'000 | | £'000 |
| 335 | Withholding tax – equities | 466 |
| 335 | | 466 |
| | | |

NOTE 14 – INVESTMENT MANAGEMENT EXPENSES

| 2012/13 | | 2013/14 |
|---------|--------------------------------|---------|
| £'000 | | £'000 |
| 5,614 | Management fees | 6,720 |
| 46 | Custody fees | 50 |
| 16 | Performance monitoring service | 16 |
| 44 | Investment consultancy fees | 64 |
| 5,720 | | 6,850 |
| | | |

NOTE 15 – INVESTMENTS

| 2012/13 | | 2013/14 |
|-----------|-------------------------------|-----------|
| £'000 | | £'000 |
| | Investment assets | |
| 157,644 | Absolute return | 194,386 |
| 206,697 | Equities | 238,975 |
| 634,387 | Pooled investments | 666,049 |
| 105,974 | Pooled property investments | 116,800 |
| 58,723 | Private Equity | 59,696 |
| 3,064 | Infrastructure | 4,497 |
| | Derivative contracts: | |
| 3,562 | Forward currency contracts | C |
| 1,170,051 | | 1,280,403 |
| 17,316 | Cash deposits | 15,453 |
| 1,187,367 | Total investment assets | 1,295,856 |
| | Investment liabilities | |
| | Derivative contracts: | |
| (3,620) | Forward currency contracts | C |
| (677) | Amounts payable for purchases | (308) |
| (4,297) | Total investment liabilities | (308) |
| 1,183,070 | Net investment assets | 1,295,548 |

| 2013/14 | Market value at I April 2013 | Purchases during the year | Sales during the year | Change in market value during the year | Market value at 31 March 2014 |
|----------------------------------------------|---------------------------------------|---------------------------------|-----------------------------|----------------------------------------------------|-------------------------------------------|
| | £'000 | £'000 | £'000 | £'000 | £'000 |
| Fixed interest absolute return securities | 157,644 | 31,000 | 0 | 5,742 | 194,386 |
| Equities | 206,697 | 58,392 | (49,222) | 23,108 | 238,975 |
| Pooled investments | 634,387 | 7,834 | (19,413) | 43,242 | 666,050 |
| Pooled property investments | 105,974 | 1,531 | 0 | 9,295 | 116,800 |
| Private equity / infrastructure | 61,787 | 16,273 | (16,894) | 3,026 | 64,192 |
| | 1,166,489 | 115,030 | (85,529) | 84,413 | 1,280,403 |
| Forward foreign currency contracts | (58) | | | 11 | 0 |
| Cash deposits | 17,316 | | | (44) | 15,453 |
| Amount receivable for sales of investments | 0 | | | | 0 |
| Amounts payable for purchases of investments | (677) | | | | (308) |
| Fees within pooled vehicles | | | | 4,041 | |
| Net investment assets | 1,183,070 | 115,030 | (85,529) | 88,421 | 1,295,548 |

| 2012/13 | Market value at I April 2012 | Purchases during the year | Sales during the year | Change in market value during the year | Market value at 31 March 2013 |
|----------------------------------------------|---------------------------------------|---------------------------------|-----------------------------|-------------------------------------------------|-------------------------------------------|
| | £'000 | £'000 | £'000 | £'000 | £'000 |
| Fixed interest absolute return securities | 150,723 | 0 | (210) | 7,131 | 157,644 |
| Equities | 153,058 | 206,019 | (171,726) | 19,346 | 206,697 |
| Pooled investments | 577,137 | 1,716 | (30,999) | 86,533 | 634,387 |
| Pooled property investments | 92,685 | 17,851 | 0 | (4,562) | 105,974 |
| Private equity / infrastructure | 58,645 | 9,359 | (10,970) | 4,753 | 61,787 |
| | 1,032,248 | 234,945 | (213,905) | 113,201 | 1,166,489 |
| Forward foreign currency contracts | 16 | | | (82) | (58) |
| Cash deposits | 17,624 | | | (219) | 17,316 |
| Amount receivable for sales of investments | 284 | | | | 0 |
| Amounts payable for purchases of investments | (6,756) | | | | (677) |
| Fees within pooled vehicles | | | | 3,202 | |
| Net investment assets | 1,043,416 | 234,945 | (213,905) | 116,102 | 1,183,070 |

Transaction costs, such as commissions, stamp duty and other transaction fees, are included in the cost of purchases and in sale proceeds. Transaction costs incurred during the year total £186,342 (2012/13 £426,308). The costs for 2012/13 were higher than usual due to the transition to a new manager which involved a significant number of purchases and sales of investments. In addition to these costs indirect costs are incurred through the bid-offer spread on investments within pooled funds.

| 31 March | | 31 March |
|-----------|-----------------------|-----------|
| 2013 | | 2014 |
| £'000 | | £'000 |
| | Equities | |
| | UK | |
| 45,299 | Quoted | 45,272 |
| | Overseas | |
| 161,398 | Quoted | 193,703 |
| | Pooled funds | |
| | UK | |
| 218,891 | Unit trusts | 229,634 |
| | Global (including UK) | |
| 157,644 | Fixed income | 194,386 |
| 211,337 | Unit trusts | 231,295 |
| | Overseas | |
| 204,159 | Unit trusts | 205,120 |
| 105,974 | Property unit trusts | 116,800 |
| 58,723 | Private equity | 59,696 |
| 3,064 | Infrastructure | 4,497 |
| 1,166,489 | | 1,280,403 |

Note 15b - Analysis of investments (excluding derivative contracts)

Analysis of derivatives

Objectives and policies for holding derivatives

Most of the holding in derivatives is to hedge liabilities or hedge exposures to reduce risk in the fund. Derivatives maybe used to gain exposure to an asset more efficiently than holding the underlying asset. The use of derivatives is managed in line with the investment management agreement agreed between the fund and the various investment managers.

Forward foreign currency

In order to maintain appropriate diversification and to take advantage of overseas investment returns, a significant proportion of the fund's quoted equity portfolio is in overseas stock markets. The fund no longer hedges a proportion of the Euro within the portfolio managed by UBS.

| | Asset | Liability |
|---------------------------------------------------------|-------|-----------|
| Settlement | Value | Value |
| | £'000 | £'000 |
| Net forward foreign currency contracts at 31 March 2014 | | 0 |
| Prior year comparative | | |
| Open forward foreign currency contracts at 31 March | | |
| 2013 | 3,534 | (3,518) |
| Net forward foreign currency contracts at 31 March 2013 | _ | 16 |

Investments analysed by fund manager

| Market Valu | e at | | Market Va | lue at |
|-------------|-------|----------------|-----------|--------|
| 31 March 20 | 013 | | 31 March | 2014 |
| £'000 | % | | £'000 | % |
| 412,513 | 34.9 | BlackRock | 427,249 | 33.0 |
| 240,729 | 20.3 | Fidelity | 258,421 | 19.9 |
| 157,648 | 13.3 | Insight | 194,394 | 15.0 |
| 20,887 | 1.8 | Lothbury | 23,395 | 1.8 |
| 61,787 | 5.2 | Partners Group | 64,193 | 5.0 |
| 10,736 | 0.9 | Threadneedle | 12,001 | 0.9 |
| 56,223 | 4.8 | UBS | 63,323 | 4.9 |
| 222,547 | 18.8 | Veritas | 252,572 | 19.5 |
| 1,183,070 | 100.0 | _ | 1,295,548 | 100.0 |

The following investments represent more than 5% of the net assets of the scheme

| Market value | % of total | | Market value | % of total |
|---------------|------------|----------------------------------------------------------------|---------------|------------|
| 31 March 2013 | fund | Security | 31 March 2014 | fund |
| £'000 | | | £'000 | |
| 211,337 | 17.71 | Fidelity Institutional Select Global Equity | 231,295 | 17.66 |
| 218,889 | 18.34 | BlackRock Asset Management Aquila Life UK Equity Index Fund | 229,633 | 17.53 |
| 157,644 | 13.21 | Insight LDI Solution Bonds Plus | 194,386 | 14.84 |

Note 15c – Stock lending

The Statement of Investment Principles (SIP) states that stock lending will be permitted subject to specific approval. Currently the fund does not undertake any stock lending.

NOTE 16 – FINANCIAL INSTRUMENTS

Note 16a – Classification of financial instruments

Accounting policies describe how different asset classes of financial instruments are measured, and how income and expenses, including fair value gains and losses, are recognised. The following table analyses the carrying amounts of financial assets and liabilities (excluding cash) by category and net assets statement heading. No financial assets were reclassified during the accounting period.

| As a | t 31 March 20 | 13 | | As a | t 31 March 20 | 14 |
|--------------------------------------------------------------|-----------------------------|-------------------------------------|------------------------------|--------------------------------------------------------------|-----------------------------|-------------------------------------|
| Designated as fair value through profit and loss | Loans and receivables | Financial liabilities at cost | | Designated as fair value through profit and loss | Loans and receivables | Financial liabilities at cost |
| £'000 | £'000 | £'000 | | £'000 | £'000 | £'000 |
| | 2000 | 2000 | Financial assets | 2000 | 2000 | 2000 |
| 157,644 | | | Fixed interest securities | 194,386 | | |
| 206,697 | | | Equities | 238,975 | | |
| 634,387 | | | Pooled investments | 666,049 | | |
| 105,974 | | | Pooled property investments | 116,800 | | |
| 58,723 | | | Private equity | 59,696 | | |
| 3,064 | | | Infrastructure | 4,497 | | |
| 3,562 | | | Derivative contracts | 0 | | |
| 121 | 24,662 | | Cash | 189 | 25,959 | |
| | 6,216 | | Debtors | | 6,755 | |
| 1,170,172 | 30,878 | 0 | | 1,280,592 | 32,714 | 0 |
| | | | Financial liabilities | | | |
| (3,620) | | | Derivative contracts | 0 | | |
| (650) | | (3,911) | Creditors | (308) | | (3,452) |
| (4,270) | 0 | (3,911) | | (308) | 0 | (3,452) |
| 1,165,902 | 30,878 | (3,911) | | 1,280,284 | 32,714 | (3,452) |

Note 16b - Fair value of financial instruments and liabilities

The following table summarises the carrying values of the financial assets and financial liabilities by class of instrument compared with their fair values.

| 31 March | 2013 | | 31 March | 2014 |
|----------|-----------|------------------------------------|----------|-----------|
| Carrying | Fair | | Carrying | Fair |
| value | value | | value | value |
| £'000 | £'000 | | £'000 | £'000 |
| | | Financial assets | | |
| 916,860 | 1,170,172 | Fair value through profit and loss | 964,240 | 1,280,593 |
| 30,878 | 30,878 | Loans and receivables | 32,728 | 32,714 |
| 947,738 | 1,201,050 | Total financial assets | 996,968 | 1,313,307 |
| | | Financial liabilities | | |
| (4,216) | (4,270) | Fair value through profit and loss | (254) | (253) |
| (3,911) | (3,911) | Financial liabilities at cost | (2,325) | (3,508) |
| (8,127) | (8,181) | Total financial liabilities | (2,579) | (3,761) |
| 939,611 | 1,192,869 | Net financial assets | 994,389 | 1,309,546 |

The fund has not entered into any financial guarantees that are required to be accounted for as financial instruments.

Note 16c - Valuation of financial instruments carried at fair value

The valuation of financial instruments has been classified into three levels, according to the quality and reliability of information used to determine fair values.

Level I

Financial instruments at Level I are those where the fair values are derived from unadjusted quoted prices in active markets for identical assets or liabilities. Products classified as Level I comprise quoted equities, quoted fixed securities, quoted index linked securities and unit trusts. Listed investments are shown at bid prices. The bid value of the investment is based on the bid market quotation of the relevant stock exchange.

Level 2

Financial instruments at Level 2 are those where quoted market prices are not available; for example, where an instrument is traded in a market that is not considered to be active, or where valuation techniques are used to determine fair value and where these techniques use inputs that are based significantly on observable market data.

Level 3

Financial instruments at Level 3 are those where at least one input that could have a significant effect on the instrument's valuation is not based on observable market data. Such instruments could include unquoted equity investments and hedge fund of funds, which are valued using various valuation techniques that require significant judgement in determining appropriate assumptions.

The values of the investment in private equity are based on valuations provided by the general partners to the private equity funds in which Gwynedd Pension Fund has invested. These valuations are prepared in accordance with the International Private Equity and Venture Capital Valuation Guidelines, which follow the valuation principles of IFRS and US GAAP. Valuations are usually undertaken annually at the end of

December. Cash flow adjustments are used to roll forward the valuations to 31 March as appropriate. The values of the investment in hedge funds are based on the net asset value provided by the fund manager. Assurances over the valuation are gained from the independent audit of the value.

The following table provides an analysis of the financial assets and liabilities of the pension fund grouped into Levels I to 3, based on the level at which the fair value is observable.

| | | | With | |
|-------------------------------------|--------------|------------|--------------|-----------|
| | | Using | significant | |
| | Quoted | observable | unobservable | |
| | market price | inputs | inputs | |
| Values at 31 March 2014 | Level I | Level 2 | Level 3 | Total |
| | £'000 | £'000 | £'000 | £'000 |
| Financial assets | | | | |
| Financial assets at fair value | | | | |
| through profit and loss | 556,347 | 660,053 | 64,193 | 1,280,593 |
| Loans and receivables | 32,714 | 0 | 0 | 32,714 |
| Total financial assets | 589,061 | 660,053 | 64,193 | 1,313,307 |
| Financial liabilities | | | | |
| Financial liabilities at fair value | | | | |
| through profit and loss | 0 | (253) | 0 | (253) |
| Financial liabilities at cost | (3,508) | 0 | 0 | (3,508) |
| Total financial liabilities | (3,508) | (253) | 0 | (3,761) |
| Net financial assets | 585,553 | 659,800 | 64,193 | 1,309,546 |

| Total financial assets | 544,723 | 594,540 | 61,787 | 1,201,050 |
|----------------------------------------------------|--------------------------------------------|---------------------------------------------------|-------------------------------------------------------------------|---------------------|
| through profit and loss Loans and receivables | 513,845 30,878 | 594,540 0 | 61,787 0 | 1,170,172 30,878 |
| Financial assets Financial assets at fair value | 512.045 | 50/5/0 | () - | |
| Values at 31 March 2013 | Quoted market price Level I £'000 | Using observable inputs Level 2 £'000 | With significant unobservable inputs Level 3 £'000 | Total £'000 |

NOTE 17 – NATURE AND EXTENT OF RISKS ARISING FROM FINANCIAL INSTRUMENTS

Risk and risk management

The fund's primary long-term risk is that the fund's assets will fall short of its liabilities (i.e. promised benefits payable to members). Therefore the aim of investment risk management is to minimise the risk of an overall reduction in the value of the fund and to maximise the opportunity for gains across the whole fund portfolio. The fund achieves this through asset diversification to reduce exposure to market risk to an acceptable level. In addition, the fund manages its liquidity risk to ensure there is sufficient liquidity to meet the fund's forecast cash flows. The council manages these investment risks as part of its overall pension fund risk management programme.

Responsibility for the fund's risk management strategy rests with the pensions committee. The Pension Fund's overall risk management programme focuses on the unpredictability of financial markets and seeks to minimise potential adverse effects on the resources available to pay pensions. The Funding Strategy Statement produced by the Administering Authority in conjunction with the Fund's Actuaries, states how solvency and risk will be managed in relation to liabilities. The Administering Authority has produced this Funding Strategy Statement having taken an overall view of the level of risk inherent in the investment policy set out in the Statement of Investment Principles published under Regulation 12 of the Local Government Pension Scheme (Management and Investment of Funds) Regulations 2009 (the Investment Regulations) and the funding policy set out in this Statement. The Administering Authority will continue to review both documents to ensure that the overall risk profile remains appropriate.

a) Market risk

Market risk is the risk of loss from fluctuations in equity and commodity prices, interest and foreign exchange rates and credit spreads. The fund is exposed to market risk for its investment activities, particularly through its equity holdings. The level of risk exposure depends on market conditions, expectations of future price and yield movements and the asset mix.

The objective of the fund's risk management strategy is to identify, manage and control market risk exposure within acceptable parameters, whilst optimising the return on risk.

In general, excessive volatility in market risk is managed through the diversification of the portfolio in terms of geographical and industry sectors and individual securities. To mitigate market risk, the council and its investment advisors undertake appropriate monitoring of market conditions and benchmark analysis.

The fund manages these risks in two ways:

- the exposure of the fund to market risk is monitored through a risk factor analysis to ensure that risk remains within tolerable levels
- specific risk exposure is limited by applying risk-weighted maximum exposures to individual investments

Other price risk

Other price risk represents the risk that the value of a financial instrument will fluctuate as a result of changes in market prices (other than those arising from interest rate risk or foreign exchange risk), whether those changes are caused by factors specific to the individual instrument or its issuer or factors affecting all such instruments in the market.

The fund is exposed to share and derivative price risk. This arises from investments held by the fund for which the future price is uncertain. All securities investments present a risk of loss of capital. Except for shares sold short, the maximum risk resulting from financial instruments is determined by the fair value of the financial instruments. Possible losses from shares sold short are unlimited.

Other price risk – sensitivity analysis

Following analysis of the observed historical volatility of asset class returns in consultation with the fund's investment analytics advisors potential price changes have been determined for the various classes of assets held by the fund. The rates to be applied to the fund's asset categories are as follows:

| Asset type | Potential market movement (+/-) | | | |
|-------------------------------|---------------------------------|---------------|--|--|
| | 31 March 2013 | 31 March 2014 | | |
| | % | % | | |
| Equities | 12.5 | 11.6 | | |
| Fixed Income | 1.5 | 1.3 | | |
| Alternatives (Private Equity) | 9.6 | 6.2 | | |
| Property | 1.9 | 2.4 | | |
| Cash | 0.0 | 0.0 | | |

The potential volatilities disclosed above are consistent with a one-standard deviation movement in the change of value of the assets over the latest three years. This analysis assumes that all other variables, in particular foreign currency exchange rates and interest rates remain the same.

Had the market price of the fund investments increased/decreased in line with the above, the change in the market price of the net assets available to pay benefits would have been as follows:

| Asset type | Value as at 31 | Percentage | Value on | Value on |
|-------------------------------------------|----------------|------------|-----------|-----------|
| | March 2014 | change | increase | decrease |
| | £'000 | % | £'000 | £'000 |
| Equities | 905,024 | 11.6 | 1,009,826 | 800,222 |
| Fixed Income | 194,386 | 1.3 | 196,913 | 191,859 |
| Alternatives (Private Equity) | 64,193 | 6.2 | 68,154 | 60,232 |
| Property | 116,800 | 2.4 | 119,615 | 113,985 |
| Cash | 25,839 | 0.0 | 25,844 | 25,834 |
| Total assets available to pay benefits | 1,306,242 | | 1,420,352 | 1,192,132 |

| Asset type | Value as at 31 | Percentage | Value on | Value on |
|-------------------------------|----------------|------------|-----------|-----------|
| | March 2013 | change | increase | decrease |
| | £'000 | % | £'000 | £'000 |
| Equities | 841,084 | 12.5 | 946,556 | 735,612 |
| Fixed Income | 157,644 | 1.5 | 160,056 | 155,232 |
| Alternatives (Private Equity) | 61,787 | 9.6 | 67,694 | 55,880 |
| Property | 105,974 | 1.9 | 108,009 | 103,939 |
| Cash | 24,047 | 0.0 | 24,049 | 24,044 |
| Total assets available to pay | 1,190,536 | | 1,306,364 | 1,074,707 |
| benefits | 1,170,000 | | .,, | .,, |

Interest rate risk

The fund invests in financial assets for the primary purpose of obtaining a return on investments. These investments are subject to interest rate risks, which represent the risk that the fair value or future cash flows of a financial instrument will fluctuate because of changes in market interest rates.

The fund's interest rate risk is routinely monitored in accordance with the fund's risk management strategy, including monitoring the exposure to interest rates and assessment of actual interest rates against the relevant benchmarks.

The fund's direct exposure to interest rate movements as at 31 March 2014 and 31 March 2013 is set out below. These disclosures present interest rate risk based on the underlying financial assets at fair value:

| Asset type | As at 31 March 2013 | As at 31 March 2014 |
|---------------------------|---------------------|---------------------|
| | £'000 | £'000 |
| Cash and cash equivalents | 7,466 | 10,695 |
| Cash balances | 17,316 | 15,452 |
| Fixed interest securities | 157,644 | 194,386 |
| Total | 182,426 | 220,353 |

Interest rate risk sensitivity analysis

The council recognises that interest rates can vary and can affect both income to the fund and the value of net assets available to pay benefits. A 1% movement in interest rates is consistent with the level of sensitivity applied as part of the fund's risk management strategy. The analysis that follows assumes that all other variables, in particular exchange rates, remain constant, and shows the effect in the year on the net assets available to pay benefits of a +/-1% change in interest rates:

| Asset type | Carrying amount as at 31 March 2014 | | |
|----------------------------------|-------------------------------------------|---------|-------|
| | | +1% | -1% |
| | £'000 | £'000 | £'000 |
| Cash and cash equivalents | 10,695 | 107 | (107) |
| Cash balances | 15,452 | 155 | (155) |
| Fixed interest securities* | 194,386 | (1,108) | 1,108 |
| Total change in assets available | 220,533 | (846) | 846 |

| Asset type | Carrying amount as at 31 March 2013 | Change in year in the available to pay l | |
|----------------------------------|-------------------------------------------|---------------------------------------------|---------|
| | | +1% | -1% |
| | £'000 | £'000 | £'000 |
| Cash and cash equivalents | 7,466 | 75 | (75) |
| Cash balances | 17,316 | 173 | (173) |
| Fixed interest securities* | 157,644 | 851 | (851) |
| Total change in assets available | 182,426 | 1,099 | (1,099) |

A change of 1% in interest rate does not have a direct impact on fixed interest securities but does have a partial impact as calculated in the tables above.

Currency risk

Currency risk represents the risk that the fair value of future cash flows of a financial instrument will fluctuate because of changes in foreign exchange rates. The fund is exposed to currency risk on financial instruments that are denominated in any currency other than the functional currency of the fund (\pounds UK). The fund holds assets denominated in currencies other than \pounds UK.

The fund has made commitments to private equity and infrastructure in foreign currency, (\in 140million and \$7million). These commitments are being drawn down on request from the investment manager over a number of years. The current commitments still outstanding are shown in Note 24. The risk is that the pound is weak relative to the dollar and euro at the time of the drawdown and then strengthens when the fund is fully funded. The fund has been funding the commitments since 2005 and therefore the liability is balanced out over a long period.

The fund's currency rate risk has been calculated based on the volatility of the currencies which would affect the value of the investments and any cash held in those currencies.

The following table summarises the fund's currency exposure as at 31 March 2014 and as at the previous period end:

| Currency exposure - asset type | exposure - asset type As at | |
|-----------------------------------------------------------|-----------------------------|---------------|
| | 31 March 2013 | 31 March 2014 |
| | £'000 | £'000 |
| Overseas and Global Equities | 576,897 | 630,118 |
| Global Fixed Income | 157,644 | 194,386 |
| Overseas Alternatives (Private Equity and infrastructure) | 61,787 | 64,193 |
| Overseas Property | 3,673 | 3,276 |
| Overseas Currency | 121 | 189 |
| Total overseas assets | 800,122 | 892,162 |

Currency risk – sensitivity analysis

Following analysis of historical data in consultation with the fund investment analytics advisors, the likely volatility associated with foreign exchange rate movements has been calculated with reference to the historic volatility of the currencies and their relative amounts in the fund's investments.

A 5.2% fluctuation in the currency is considered reasonable based on the fund investment analytics advisors analysis of long-term historical movements in the month-end exchange rates over a rolling 36-month period to 31 March 2014. The equivalent rate for the year ended 31 March 2013 was 5.2 %. This analysis assumes that all other variables, in particular interest rates, remain constant.

| Currency exposure - by | Value at 31 | Change | Value on | Value on |
|----------------------------------|-------------|--------|----------|----------|
| currency | March 2014 | | increase | decrease |
| | £'000 | % | £'000 | £'000 |
| Australian Dollar | 12,958 | 9.8 | 14,227 | 11,687 |
| Brazilian Real | 5,543 | 12.7 | 6,247 | 4,840 |
| EURO | 91,180 | 6.3 | 96,933 | 85,426 |
| Hong Kong Dollar | 8,320 | 8.0 | 8,984 | 7,656 |
| South African Rand | 7,290 | 11.3 | 8,114 | 6,465 |
| Swedish Krona | 6,701 | 7.0 | 7,172 | 6,230 |
| Swiss Franc | 9,897 | 7.4 | 10,631 | 9,163 |
| US Dollar | 119,472 | 8.1 | 129,114 | 109,831 |
| Pooled Investments | | | | |
| Global Basket | 425,681 | 5.2 | 447,859 | 403,503 |
| Global ex UK Basket | 177,994 | 5.7 | 188,087 | 167,902 |
| Emerging Basket | 27,126 | 6.4 | 28,853 | 25,398 |
| Total change in assets available | 892,162 | 5.2 | 938,366 | 845,958 |

The following tables show analyses of the fund's exposure to individual foreign currencies as at 31 March 2014 and as at the previous year end:

* The % change for Total Currency in the table above includes the impact of correlation across the underlying currencies.

| Currency exposure - by | Value at 31 | Change | Value on | Value on |
|----------------------------------|-------------|--------|----------|----------|
| currency | March 2013 | | increase | decrease |
| | £'000 | % | £'000 | £'000 |
| Australian Dollar | 11,926 | 10.0 | 3, 3 | 10,739 |
| Brazilian Real | 6,175 | 11.6 | 6,892 | 5,457 |
| EURO | 88,385 | 7.8 | 95,279 | 81,491 |
| Hong Kong Dollar | 5,876 | 8.5 | 6,378 | 5,375 |
| Japanese Yen | 5,850 | 11.8 | 6,538 | 5,161 |
| Norwegian Krone | 5,720 | 9.0 | 6,237 | 5,202 |
| South African Rand | 6,692 | 12.0 | 7,492 | 5,892 |
| Swedish Krona | 5,794 | 8.1 | 6,265 | 5,323 |
| Swiss Franc | 6,993 | 9.4 | 7,648 | 6,339 |
| US Dollar | 83,570 | 8.7 | 90,873 | 78,266 |
| Pooled Investments | | | | |
| Global Basket | 368,981 | 5.3 | 388,611 | 349,351 |
| Global ex UK Basket | 174,768 | 5.8 | 184,904 | 164,631 |
| Emerging Basket | 29,392 | 6.4 | 31,281 | 27,502 |
| Total change in assets available | 800,122 | 5.2 | 841,405 | 758,835 |

| Currency Exposure - by asset type | Carrying amount as at 31 March 2014 | Change in year in the net assets available to pay benefits | |
|-----------------------------------------------------------|-------------------------------------------|------------------------------------------------------------|----------------------|
| | | Value on increase | Value on decrease |
| | £'000 | £'000 | £'000 |
| Overseas and Global Equities | 630,118 | 662,751 | 597,485 |
| Global Fixed Income | 194,386 | 204,453 | 184,319 |
| Overseas Alternatives (Private Equity and infrastructure) | 64,193 | 67,517 | 60,869 |
| Overseas Property | 3,276 | 3,446 | 3,106 |
| Overseas Currency | 189 | 199 | 179 |
| Total change in assets available | 892,162 | 938,366 | 845,958 |

| Currency Exposure - by asset type | Carrying amount as at 31 March 2013 | Change in year in the net asse available to pay benefits | |
|-----------------------------------------------------------|-------------------------------------------|-------------------------------------------------------------|----------------------|
| | | Value on increase | Value on decrease |
| | £'000 | £'000 | £'000 |
| Overseas and Global Equities | 576,897 | 606,662 | 547,128 |
| Global Fixed Income | 157,644 | 165,778 | 149,510 |
| Overseas Alternatives (Private Equity and infrastructure) | 61,787 | 64,975 | 58,599 |
| Overseas Property | 3,673 | 3,862 | 3,483 |
| Overseas Currency | 2 | 128 | 115 |
| Total change in assets available | 800,122 | 841,405 | 758,835 |

b) Credit risk

Credit risk represents the risk that the counterparty to a transaction or a financial instrument will fail to discharge an obligation and cause the fund to incur a financial loss. The market values of investments generally reflect an assessment of credit in their pricing and consequently the risk of loss is implicitly provided for in the carrying value of the fund's financial assets and liabilities.

In essence the fund's entire investment portfolio is exposed to some form of credit risk, with the exception of the derivatives positions, where the risk equates to the net market value of a positive derivative position. However the selection of high quality counterparties, brokers and financial institutions minimises credit risk that may occur through the failure to settle a transaction in a timely manner.

The benchmark for the concentration of the funds held with investment managers is as follows.

| Investment Manager | Percentage of Portfolio | |
|------------------------------|----------------------------|--|
| BlackRock | 29.5% | |
| Fidelity | 19% | |
| Insight | 15% | |
| Partners Group | 7.5% | |
| Property (UBS, Threadneedle, | | |
| Lothbury, BlackRock) | 10% | |
| Veritas | 19% | |

All investments held by investment managers are held in the name of the Pension Fund so, if the investment manager fails, the Fund's investments are not classed amongst their assets.

Contractual credit risk is represented by the net payment or receipt that remains outstanding, and the cost of replacing the derivative position in the event of a counterparty default. The residual risk is minimal due to the various insurance policies held by the exchanges to cover defaulting counterparties.

Credit risk on over-the-counter derivative contracts is minimised as counterparties are recognised financial intermediaries with acceptable credit ratings determined by a recognised rating agency.

In order to maximise the returns from Short Term Investments and Cash Deposits, the Council invests any temporarily surplus funds in its bank accounts along with any surplus funds in the Gwynedd Pension Fund bank accounts. An appropriate share of the interest earned is paid to the Pension Fund and any losses on investment are shared with the Pension Fund in the same proportion. Due to the nature of the banking arrangements any surplus cash in the Pension Fund bank accounts is not transferred to the Council's bank accounts. As the Short Term Investments are made in the name of Gwynedd Council they are shown in full on the Council's Balance Sheet. The Pension Fund element of the Short Term Investments and Cash Deposits at 31 March 2014 was $\pounds 12.1m$ ($\pounds 7.4m$ at 31 March 2013).

Deposits are not made with banks and financial institutions unless they are rated independently and meet the council's credit criteria. The council has also set limits as to the maximum percentage of deposits placed with any one class of financial institution. In addition, the council invests an agreed percentage of funds in the money markets to provide diversification. Money market funds chosen all have AAA rating from a leading ratings agency. The council believes it has managed its exposure to credit risk, and has had only one experience of default or uncollectable deposits when Heritable Bank went into administration in 2008. Full details can be seen in Note 26.

Employers in the fund are not currently assessed for their creditworthiness or individual credit limits set. There is risk of being unable to collect contributions from employers with no contributing members (e.g. risk associated with employers with a small number of declining contributing members) so the Administering Authority monitors membership movements on an annual basis.

New employers to the fund will need to agree to the provision of a bond or obtain a guarantee to save the risk of future financial loss to the fund in the event of not being able to meet its pension liability on cessation. As shown in Note 25 three employers have provided bonds. Any future liabilities falling on the fund as a result of cessation are borne by the whole fund and spread across all employers. This is done to ensure that actuarial recovery periods and amounts are kept at a manageable level for smaller employers.

This risk has increased by a recent legal judgement, which potentially indicates that employers with no contributing members cannot be charged contributions under the LGPS Administration Regulations. This ruling, however, does not affect the ability to collect contributions following a cessation valuation under Regulation 38(2). The Actuary may be instructed to consider revising the rates and Adjustments certificate to increase an employer's contributions under Regulation 38 of the LGPS (Administration) Regulations 2008 between triennial valuations.

c) Liquidity risk

Liquidity risk represents the risk that the fund will not be able to meet its financial obligations as they fall due. The council therefore takes steps to ensure that the pension fund has adequate cash resources to meet its commitments. This will particularly be the case for cash from the cash flow matching mandates from the main investment strategy to meet the pensioner payment costs; and also cash to meet investment commitments.

The Administering Authority has a comprehensive cash flow management system that seeks to ensure that cash is available if needed. In addition, current contributions received from contributing employers and members far exceed the benefits being paid. Surplus cash is invested and cannot be paid back to employers. The Fund's Actuaries establish the contributions that should be paid in order that all future liabilities can be met.

There is no limit on the amount that the Pension Fund bank account can hold. The amounts held in this account should meet the normal liquidity needs of the fund. Any temporary surplus is invested by the Administering Authority in accordance with the Treasury Management Strategy Statement to provide additional income to the Pension Fund. Surplus cash is invested in accordance with the Statement of Investment Principles.

The fund also has access to an overdraft facility through the Administering Authority's group bank account arrangements. This facility would only be used to meet short-term timing differences on pension payments. As these borrowings are of a limited short term nature, the fund's exposure to credit risk is considered negligible.

The fund defines liquid assets as assets that can be converted to cash within three months. Illiquid assets are those assets which will take longer than three months to convert into cash. As at 31 March 2014 the value of illiquid assets was $\pounds 126m$, which represented 9.6% of the total fund assets (31 March 2013: $\pounds 117m$, which represented 10.1% of the total fund assets).

Management prepares periodic cash flow forecasts to understand and manage the timing of the fund's cash flows. The appropriate strategic level of cash balances to be held forms part of the fund investment strategy.

All financial liabilities at 31 March 2014 are due within one year as was the case at 31 March 2013.

Refinancing risk

The key risk is that the council will be bound to replenish a significant proportion of its pension fund financial instruments at a time of unfavourable interest rates. The fund does not have any financial instruments that have a refinancing risk as part of its treasury management and investment strategies.

NOTE 18 – FUNDING ARRANGEMENTS

In line with the Local Government Pension Scheme (Administration) Regulations 2008, the fund's actuary undertakes a funding valuation every three years for the purpose of setting employer contribution rates for the forthcoming triennial period. The last such valuation took place as at 31 March 2013.

Description of Funding Policy

The funding policy is set out in the Funding Strategy Statement (FSS) dated March 2014.

The key elements of the funding policy are:

- to ensure the long-term solvency of the fund (and the share of the fund attributable to individual employers)
- to ensure that sufficient funds are available to meet all pension liabilities as they fall due for payment
- not to restrain unnecessarily the investment strategy of the fund so that the Administering Authority can seek to maximise investment returns (and hence minimise the cost of the benefits) for an appropriate level of risk
- to help employers recognise and manage pension liabilities as they accrue
- to minimise the degree of short-term change in the level of each employer's contributions where the Administering Authority considers it reasonable to do so
- to use reasonable measures to reduce the risk to other employers and ultimately to the council tax payer from an employer defaulting on its pension obligations
- to address the different characteristics of the disparate employers or groups of employers to the extent that this is practical and cost-effective

The FSS sets out how the Administering Authority seeks to balance the conflicting aims of securing the solvency of the Fund and keeping employer contributions stable.

For employers whose covenant was considered by the Administering Authority to be sufficiently strong, contributions have been stabilised below the theoretical rate required to return their portion of the Fund to full funding over 21 years if the valuation assumptions are borne out. Asset-liability modelling has been carried out which demonstrates that if these contribution rates are paid and future contribution changes are constrained as set out in the FSS, there is still a better than 80% chance that the Fund will return to full funding over the 21 years.

Funding Position as at the Last Formal Funding Valuation

The most recent actuarial valuation carried out under Regulation 36 of the Local Government Pension Scheme (Administration) Regulations 2008 was at 31 March 2013. This valuation revealed that the Fund's assets, which at 31 March 2013 were valued at \pounds 1,195 million, were sufficient to meet 85% of the liabilities (i.e. the present value of promised retirement benefits) accrued up to that date. The resulting deficit at the 2013 valuation was \pounds 210 million.

The common contribution rate for the whole fund based on the funding level at 31 March 2013 is 18.3% for future service and a further 5.6% to fund the past service deficit, giving a total rate of 23.9%. The common

contribution rate is a theoretical figure – an average across the whole fund. Individual employers' contributions for the period I April 2014 to 31 March 2017 were set in accordance with the Fund's funding policy as set out in its FSS.

Principal Actuarial Assumptions and Method used to Value the Liabilities

Full details of the methods and assumptions used are described in the valuation report dated 31 March 2014.

Method

The liabilities were assessed using an accrued benefits method which takes into account pensionable membership up to the valuation date, and makes an allowance for expected future salary growth to retirement or expected earlier date of leaving pensionable membership.

Assumptions

A market-related approach was taken to valuing the liabilities, for consistency with the valuation of the Fund assets at their market value.

The key financial assumptions adopted for the 2013 valuation were as follows:

| | % per annum Nominal | % per annum Real |
|-------------------------------------|------------------------|---------------------|
| Discount rate | 4.7 | 2.2 |
| Pay increases* | 4.3 | 1.8 |
| Price inflation / Pension increases | 2.5 | - |

* Salary increases are assumed to be 1% per annum until 31 March 2016 reverting to the long term assumption shown thereafter.

The key demographic assumption was the allowance made for longevity. The life expectancy assumptions that were adopted for the 31 March 2013 valuation are a bespoke set of VitaCurves that are specifically tailored to fit the membership profile of the fund. These curves are based on actual data supplied by the Administering Authority. The life expectancy assumptions based on the actuary's fund-specific mortality review are as follows:

| Mortality assumption at age 65 | Male | Female |
|--------------------------------------------|-------|--------|
| | Years | Years |
| Current pensioners | 22.0 | 24.0 |
| Future pensioners (assumed current age 45) | 24.4 | 26.6 |

Experience over the Period since April 2013

Experience has been slightly better than expected since the last valuation (excluding the effect of any membership movements). Real bond yields have risen and asset returns have been better than expected meaning that future funding levels are likely to have improved since the 2013 valuation.

The next actuarial valuation will be carried out as at 31 March 2016. The Funding Strategy Statement will also be reviewed at that time.

NOTE 19 - ACTUARIAL PRESENT VALUE OF PROMISED RETIREMENT BENEFITS

In addition to the triennial funding valuation, the fund's actuary also undertakes a valuation of the pension fund liabilities, on an IAS19 basis every year using the same base data as the funding valuation rolled forward to the current financial year, taking account of changes in membership numbers and updating assumptions to the current year.

In order to assess the value of the benefits on this basis the actuary has updated the actuarial assumptions (set out below) from those used for funding purposes (see Note 18) and has also used them to provide the IAS19 and FRS 17 reports for individual employers in the fund. The actuary has also valued ill health and death benefits in line with IAS19.

The actuarial present value of promised retirement benefits at 31 March 2014 was \pounds 1,747m (\pounds 1,667m at 31 March 2013). All the retirement benefits are vested. The fund accounts do not take account of liabilities to pay pensions and other benefits in the future.

The liabilities above are calculated on an IAS19 basis and therefore differ from the results of the 2013 triennial funding valuation (see Note 18) because IAS19 stipulates a discount rate rather than a rate that reflects market rates.

Assumptions used

The financial assumptions used are those adopted for the Administering Authority's IAS19 report as shown below:

| | 31 March 2013 | 31 March 2014 |
|----------------------------------|---------------|---------------|
| Assumption | % | % |
| Inflation/ pension increase rate | 2.8 | 2.8 |
| Salary increase rate | 5.1* | 4.6** |
| Discount rate | 4.5 | 4.3 |

* Salary increases are assumed to be 1% p.a. until 31 March 2015 reverting to the long term rate shown thereafter.

** Salary increases are assumed to be 1% p.a. until 31 March 2016 reverting to the long term rate shown thereafter.

The longevity assumption is the same as used for assessing the funding position as shown in Note 18 above.

The commutation assumption allows for future retirements to elect to take 50% of the maximum tax-free cash up to HMRC for pre-April 2008 service and 75% of the maximum tax-free cash for post-April 2008 service.

NOTE 20 – CURRENT ASSETS

| 2012/13 | | 2013/14 |
|---------|-------------------------------|---------|
| £'000 | | £'000 |
| 753 | Contributions due - employees | 1,119 |
| 2,584 | Contributions due – employers | 3,861 |
| 2,879 | Sundry Debtors | 1,775 |
| 6,216 | Total Debtors | 6,755 |
| 7,466 | Cash | 10,695 |
| 13,682 | – Total | 17,450 |

Analysis of debtors

| 2012/13 | | 2013/14 |
|---------|--------------------------------|---------|
| £'000 | | £'000 |
| 1,918 | Administering Authority | 2,116 |
| 1,394 | Central government bodies | 955 |
| 1,347 | Other local authorities | 2,564 |
| 3 | NHS bodies | 3 |
| 1,554 | Other entities and individuals | 1,117 |
| 6,216 | Total | 6,755 |

NOTE 21 – CURRENT LIABILITIES

| 2012/13 | | 2013/14 |
|---------|------------------|---------|
| £'000 | | £'000 |
| 1,616 | Sundry creditors | 1,904 |
| 2,267 | Benefits payable | I,548 |
| 3,883 | Total | 3,452 |

Analysis of creditors

| 2012/13 | | 2013/14 |
|---------|--------------------------------|---------|
| £'000 | | £'000 |
| 866 | Administering Authority | 1,126 |
| 15 | Central government bodies | 22 |
| 5 | Other local authorities | 0 |
| 2,997 | Other entities and individuals | 2,304 |
| 3,883 | Total | 3,452 |

NOTE 22 - ADDITIONAL VOLUNTARY CONTRIBUTIONS (AVC's)

The market value of the funds is stated below:

| | Market value at 31 | Market value at |
|------------------|--------------------|-----------------|
| | March 2013 | 31 March 2014 |
| | £'000 | £'000 |
| Clerical Medical | 2,734 | 2,792 |
| Equitable Life | 413 | 380 |
| Standard Life | 189 | 214 |
| Total | 3,336 | 3,386 |

AVC contributions were paid directly to the three managers as follows:

| | 2012 / 2013 £'000 | 2013 / 2014 £'000 |
|------------------|----------------------|----------------------|
| Clerical Medical | 372 | 331 |
| Equitable Life | I | 0 |
| Standard Life | 12 | 10 |
| Total | 385 | 341 |

NOTE 23 - RELATED PARTY TRANSACTIONS

Gwynedd Council

The Gwynedd Pension Fund is administered by Gwynedd Council. Consequently there is a strong relationship between the council and the pension fund.

The council incurred costs of £1,001,991 (£835,101 in 2012/13) in relation to the administration of the fund and was subsequently reimbursed by the fund for these expenses. The council is also one of the largest employers of members of the pension fund and contributed £17.65m to the fund in 2013/14 (£16.65m in 2012/13). At the end of the year the council owed £2,116 to the fund (see Note 20) which was primarily in respect of contributions for March 2014 and the fund owed £1,126 to the Council (see Note 21) which was primarily in respect of recharges from the council.

The Gwynedd Pension Fund has three bank accounts which are held as part of Gwynedd Council's Group of Bank Accounts. The overall surplus cash held in the Group of Bank Accounts is invested on a daily basis. At the end of the financial year, Gwynedd Council pays interest over to the Pension Fund, based on the Fund's daily balances over the year. During 2013/14, the fund received interest of £77,251 (£86,481 in 2012/13) from Gwynedd Council.

Governance

There was I member of the pensions committee who was in receipt of pension benefits from the Gwynedd Pension Fund during 2013/14 (Committee member T.O. Edwards). In addition, committee members T.O. Edwards, P. Jenkins, D. Meurig and W.T. Owen are active members of the pension fund.

Two senior managers of Gwynedd Council who hold key positions in the financial management of the Gwynedd Pension Fund are active members of the Pension Fund (D.O. Williams and D.L. Edwards).

Three members of the pensions committee and two chief officers of Gwynedd Council have declared an interest in bodies which have dealings with the fund. In all cases these bodies are employers which are part of the fund.

NOTE 24 - COMMITMENTS UNDER INVESTMENT CONTRACTS

| | Total | Commitment at | Commitment at |
|---------------------------------|------------|---------------|---------------|
| | commitment | 31 March 2013 | 31 March 2014 |
| | €'000 | €'000 | €'000 |
| P.G. Direct 2006 | 20,000 | I,384 | 1,384 |
| P.G. Global Value 2006 | 50,000 | 4,592 | 4,091 |
| P.G. Secondary 2008 | 15,000 | 1,960 | 1,960 |
| P.G. Global Value 2011 | 15,000 | 10,657 | 7,883 |
| P.G. Global Infrastructure 2012 | 40,000 | 36,213 | 34,039 |
| P.G. Direct 2012 | 12,000 | 0 | 8,280 |
| P.G. Global Value 2014 | 12,000 | 0 | 10,178 |
| Total Euros | 164,000 | 54,806 | 67,815 |
| | \$'000 | \$'000 | \$'000 |
| P.G. Emerging Markets 2011 | 7,000 | 5,268 | 3,843 |

Outstanding capital commitments (investments) at 31 March were as follows:

'PG' above refers to Partners Group, the investment manager who invests in 'alternatives' (private equity and infrastructure) on behalf of the fund.

These commitments relate to outstanding call payments on unquoted limited partnership funds held in the private equity part of the portfolio. The amounts 'called' by these funds are irregular in both size and timing over a number of years from the date of the original commitment.

NOTE 25 – CONTINGENT ASSETS

Three admitted body employers in the Gwynedd Pension Fund hold insurance bonds to guard against the possibility of being unable to meet their pension obligations. These bonds are drawn in favour of the pension fund and payment will only be triggered in the event of employer default.

NOTE 26 – IMPAIRMENT LOSSES

a) Impairment for bad and doubtful debts

As explained in Note 5 there has not been any impairment for bad and doubtful debts.

b) Impairment of Icelandic bank deposit

During 2008/09 the Council made a deposit of \pounds 4m with Heritable Bank which is a UK registered bank under Scottish Law. The pension fund's share of that investment was \pounds 565,200.

The company was placed in administration on 7 October 2008. The creditor progress report issued by the administrators Ernst and Young, dated 17 April 2009, outlined that the return to creditors was projected to be 80p in the \pounds by the end of 2013. The Council received a return of 77.25% amounting to \pounds 3,105,729 from the administrators up to 31 March 2013. During 2013/14 the administrators distributed a further 16.74% bringing the total return up to 93.99%.

The relevant proportion of the decrease in impairment $(\pounds 34,022)$ and the increase in notional interest $(\pounds 2,305)$ has been allocated to the pension fund.

8. APPENDICES

GWYNEDD PENSION FUND COMMUNICATION POLICY STATEMENT March 2010 Version

Introduction

The Gwynedd Pension Fund is committed to providing a high quality and consistent service to their customers in the most efficient and cost effective manner, in compliance with the Local Government Pension Scheme regulatory requirements.

Gwynedd Council is responsible for administering the Fund for over 40 Employing Bodies, including its own employees and those of two other Unitary Bodies.

The membership of the Fund as at 1st March 2010 was:

| Active members | l 4,885 |
|-------------------|---------|
| Pensioner members | 6,185 |
| Deferred members | 6,223 |

The Communications Policy Statement of the Gwynedd Pension Fund is drawn up to ensure clear communications to all the various stakeholders of the Local Government Pension Scheme. It will be kept under review and amended when there is a material change in the policy.

Stakeholders include:

- Contributing Scheme members
- Deferred members
- Pensioner members
- Prospective scheme members
- Employing Bodies
- Tax payer

The statement sets out the policy for the provision of information and how the Fund intends to publicise and promote the Scheme to each group.

All Gwynedd Pension Fund's publications are bilingual, in line with the Language Policy of Gwynedd Council as Administering Authority of the Gwynedd Pension Fund.

The intention is that all responses to requests are as timely as possible, are factual and in plain language, and presented in a manner appropriate to the receiver.

Where individuals have specific needs in relation to the format of information, steps are taken to ensure that the required format is available, such as Braille, Audio, and Large Print. Information in other languages may be available on request.

Where legislative Scheme changes are known in advance, procedures will be put in place to implement the changes in the most effective manner.

All Fund communications are fully compliant with all regulations regarding:

- Confidentiality
- Disclosure
- Freedom of Information

The Gwynedd Pension Fund actively participates with the other six Welsh Pension Funds to produce common and consistent Scheme documents and literature.

Communication with contributing members

Contributing scheme members are those who are contributing to the Local Government Pension Scheme through one of the employers who participate in the Gwynedd Pension Fund. The methods of communicating with these members are described below.

Annual Benefit Statements

An Annual Benefit Statement is sent to each scheme member's home address which details their benefits accrued up to the end of the previous financial year and forecasts the benefits payable at age 65. The statement also contains the member's service history, pay details and explanatory notes as to how the benefits are calculated. Future statements will include a State Pension forecast and the statements issued from 2010/2011 will include a forecast of the pension benefits the member would receive from the Gwynedd Pension Fund if they were to retire at age 60 (the figures will include any reduction applicable for early payment of benefits). All statements also have a covering letter and include a feedback form for completion by members to note any queries or comments they have in relation to their statement.

Website

The Gwynedd Pension Fund website was launched in March 2009 and contains a section dedicated to current scheme members. The website provides general information about the Local Government Pension Scheme and has a section with frequently asked questions. The website continues to be developed and by March 2010, will include a Pensions Interactive section, which will enable scheme members to view their pension details, update their personal details and generate a range of calculations online.

A section dedicated to the Councillors Pension Scheme has been added to the Gwynedd Pension Fund website since December 2009.

Scheme Literature

A new short scheme guide was produced following the introduction of the Local Government Pension Scheme Regulations in 2008. The short scheme guide provides general information on the Local Government Pension Scheme and is issued to all new employees (through their employer) and is also issued to existing members of the scheme on request. Copies of the scheme guide are also available on request in Braille, large print and audio.

A range of fact sheets have also been produced for scheme members which give information on specific topics relating to the Local Government Pension. A full list of the fact sheets available are noted under the publications section on page 11 of this booklet and an additional fact sheet giving information on transferring previous pensions is due to be available by the end of 2010. DVD's providing information on the Local Government Pension Scheme and outlining the changes that were made to the regulations in 2008 are also available to scheme members.

Newsletters

Paper based newsletters are sent to the home address of all contributing scheme members as and when needed to inform of changes in the scheme regulations.

Gwynedd Pension Fund Road Shows

The Gwynedd Pension Fund is available to attend employer events and provide a pensions stand in order for scheme members to discuss any pensions issues with pension section staff. An extensive range of scheme literature and general forms will also be available at these events.

Communication with contributing members continued...

Presentations

The Pensions Administration Unit is always available to offer talks or presentations on the scheme.

A program of pre retirement seminars already exists, arranged by a partnership of North Wales councils and organized by Chadwick Mclean, a firm of financial advisors from Chester. Gwynedd and Flintshire Pension Fund Administration units provide alternate local government pension scheme presentations at these events.

Presentations are also held as and when needed to give information to current contributors on the local Government Pension Scheme and are used as a method of informing scheme members of major changes to scheme regulations. Specialist information sessions can also be held at the request of the employer for members who are affected by the bulk transfer of pensions from the LGPS to other pension providers. Specialised presentations given by the pension unit's Communication Officers and a representative from the Gwynedd Pension Fund's AVC provider have also been held to give information to scheme members on the methods of improving pension benefits.

Consultation Sessions (individual appointments)

The pension unit's Communication Officers hold individual consultation sessions for scheme members at the request of scheme employers. Consultation sessions are usually held at employees worksites and they offer the opportunity for scheme members to receive general and specific information about the Local Government Pension Scheme and to ask any questions they may have relating to their Local Government Pension.

Members of the Gwynedd Pension Fund can also arrange an appointment to have an individual meeting with a member of staff from the pension section at the pension office in Caernarfon.

In some cases (e.g. terminal illness) a representative from the Gwynedd Pension Fund will visit a member at their home at the request of their employer.

Pensions Helpline

A single helpline number has been set up for all pension enquiries and a dedicated e-mail address is available for enquires by e-mail.

Retirement Pack

Members are sent a letter at retirement which outlines their benefits due from the scheme and are supplied with forms to complete and return so that the benefits can be brought into payment. The Pension Section intends to develop the retirement pack to include a leaflet giving general information relevant to those retiring from the scheme. The leaflet will be available from April 2010.

Poster campaign

The pension section intends to produce a poster which highlights the options available for increasing pension benefits through the Local Government Pension Scheme. The posters are scheduled to be available from June 2010 and they will be distributed to employers so that they can be displayed at employees work sites.

Internal Dispute Resolution Procedure (IDRP) leaflet

A document covering stage I of the IDRP has been produced and is available on request.

Communication with deferred members

Deferred members are those who have left their employment with a scheme employer and who have preserved benefits in the scheme. The methods of communicating with deferred members are noted below.

Deferred Benefit Statement

A Deferred Benefit Statement is sent each year to members who have preserved benefits with the Gwynedd Pension Fund. The statement outlines the up to date value of the member's benefits and includes a feedback form where members can note any queries or comments they have in relation to their statement.

Website

A section dedicated to deferred members is included in the Gwynedd Pension Fund website. The deferred section provides general information about the Local Government Pension Scheme which is relevant to deferred members and has a section with frequently asked questions. The website continues to be developed and by March 2010, will include an interactive section, enabling deferred members to view their pension details, update their personal details and calculate relevant reductions for different retirement dates from age 60.

Deferred councillor members can access the Councillors section of the Gwynedd Pension Fund website.

Newsletters

Paper based newsletters are sent to the home address of all deferred scheme members as and when needed to inform of relevant changes in the scheme regulations.

Individual Appointments

Deferred members of the Gwynedd Pension Fund can arrange an appointment to have an individual meeting with a member of staff from the pension section at the pension office in Caernarfon.

In some cases (e.g. terminal illness) a representative from the Gwynedd Pension Fund will visit a member at their home at the request of the employer, individual or individual's representative.

Pensions Helpline

A single helpline number has been set up for all pension enquiries and a dedicated e-mail address is available for enquires by e-mail.

Internal Dispute Resolution Procedure (IDRP) leaflet

A document covering stage I of the IDRP has been produced and is available on request.

Communication with Pensioners

Pensioners include retired members and the dependants of deceased members. The methods of communicating with pensioners are noted below.

Website

A section dedicated to pensioner members has been introduced on the Gwynedd Pension Fund website since December 2009. The pensioner section provides general information about the Local Government Pension Scheme which is relevant to pensioner members and has a section with frequently asked questions. By March 2010 the pensioner section of the website will include a Pensions online section which will enable pensioners to view their pension details and update their personal details.

Payslips and P60

A payslip is sent to pensioners when there is a change of 50p or more in their net payment as compared with the previous month. All pensioners receive a combined P60 and payslip at the end of each tax year.

Notice of Pensions Increase

Each April, pensioners receive a notice informing them of the Pensions Increase which is to be applied on their pension (if applicable) and they also receive confirmation of the pay dates for the next 12 months.

Individual appointments

Pensioners of the Gwynedd Pension Fund can arrange an appointment to have an individual meeting with a member of staff from the pension section at the pension's office in Caernarfon.

Pensions Helpline

A single helpline number has been set up for all pension enquiries and a dedicated e-mail address is available for enquires by e-mail.

Birthday Congratulations

From 1st January 2010, pensioners celebrating their 100th birthday will receive a birthday card from the Gwynedd Pension Fund. This includes pensioners who were members of the Local Government Pension Scheme and pensioners who receive a widow's/widower's Local Government Pension.

Internal Dispute Resolution Procedure (IDRP) leaflet

A document covering stage I of the IDRP has been produced and is available on request.

Communication with prospective members

Prospective members are employees who are eligible to join the Local Government Pension Scheme but who have decided not to join. The methods of communicating with prospective members are noted below.

Scheme guide

A short scheme guide giving general information on the Local Government Pension Scheme is issued by scheme employers to all new employees (who are eligible to join the scheme). Copies of the scheme guide are also available (on request) in Braille, large print and audio.

Website

Prospective scheme members can gain general information about the Local Government Pension Scheme from the Gwynedd Pension Fund website. The website also has a section answering frequently asked questions which are relevant to those considering whether or not to join the scheme.

Consultation sessions (individual appointments)

The pension unit's Communications Officers hold individual consultation sessions for scheme members and prospective scheme members at the request of scheme employers. Consultation sessions are usually held at employee's worksites and they offer the opportunity for scheme members to receive general and specific information on the Local Government Pension Scheme and to ask any questions they may have about joining the scheme.

Prospective members can also arrange an appointment to have an individual meeting with a member of staff from the pension section at the pension office in Caernarfon.

Gwynedd Pension Fund Road shows

The Gwynedd Pension Fund encourages employers to include pensions as part of staff induction events and will provide a pensions stand in order for scheme members and also prospective scheme members to ask any questions they may have in relation to the Local Government Pension Scheme. The extensive range of scheme literature and general forms will also be available at road shows.

Poster Campaign

The pension section intends to produce a poster which highlights the benefits of joining the Local Government Pension Scheme. The posters are scheduled to be available from June 2010 and will be distributed to employers so that they can be displayed at employer's work sites.

Communication with Employers

Scheme Employers are the first point of contact for the members of the Local Government Pension Scheme. In order for Gwynedd Council as Administering Authority to effectively run the Scheme, it is essential that the Employing Bodies are aware of the latest information and guidance available, to enable them to carry out their responsibilities.

Annual General Meetings

The Annual General Meeting is held specifically for Employers and Union Representatives to discuss the Annual Report and Accounts. Representatives from various professional advisory bodies, such as the Fund Actuary and Fund Managers also attend in order to answer questions on Funding, investment performance and Valuations.

Biannual meetings

Relevant representatives from each Employing Body are invited to attend informal meetings at Gwynedd Council offices twice yearly, to discuss any practical issues with regard to the Pension Fund or its administration. It is also an opportunity to discuss any legislation changes that will affect them. The first of these pension forum meetings took place in October 2009.

The aim is to improve upon the quality of data received by both parties – the Employers and the Administering Authority, and enhance the standard of service to meet the needs of all scheme members and stakeholders.

Individual Employer Training meetings

These can be arranged on the Employing Body's request, on an individual basis as opposed to the biannual meetings where all can attend.

Employer Seminars

These can be arranged where there has been a significant change in legislation. For example, in October 2007 a meeting for Employing Bodies was held at Gwynedd offices, headed by Terry Edwards from the Local Government Employers association, who gave a presentation on how the changes in the Pension Scheme as from 1st April 2008 affected the Employers.

Contact Database

Regular updates regarding any changes or proposed changes in the LGPS are issued to all Employing Bodies by e-mail or letter. The Employer Contact database is amended as necessary on information received from the Employers.

Communication with Employers continued....

Employer Partnership Agreements and Service Level Agreements

The aim is to improve the standard of service to members by providing guidance on statutory obligations and responsibilities, and by setting targets for both Employers and the Administering Authority -

- to provide correct information
- to act on, and respond to that information within a given timescale

Any targets for the Service Level Agreements will be agreed beforehand.

Employers Guide

The new Employers Guide on procedure is in the process of being completed, and will be circulated in hard copy to all Employing Bodies. This is scheduled for distribution during 2010/2011, and will assist Employers in their responsibilities as regards maintaining accurate data. Limited extra copies can be provided. Updates will be notified by e-mail and uploaded onto the website.

Website

The new Gwynedd website was launched in March 2009. A section giving information specifically dedicated to Employing Bodies will be available in 2010/2011 to coincide with the production of the Employers Guide, which will also appear on the website.

Employers are currently issued with hard copies of: -

- Pension Fund Statement of Accounts
- Funding Strategy Statement
- Governance Policy Statement
- Statement of Investment Principles
- Communication Policy Statement
- Triennial Valuation Report

These will also be available on the Investments section of the website from 2010.

Communication with other bodies

Members Representatives

These can include any individual or group, such as Solicitors or Trade Unions, requesting information on behalf of a Scheme member. This is only provided with the member's authority, in compliance with the Data Protection Act 1998. All Scheme literature is available on request.

External Bodies

The Gwynedd Pension Fund participates in the: -

Shrewsbury Pensions Officers group

Senior pensions Officers from the Gwynedd Pension Fund meet representatives from other Local Authority Funds in the West Pennines area on a quarterly basis to share information, discuss questions on legislation and prevailing regulations as well as any technical or procedural issues.

All Wales Group

The Group meets as and when required, with a view to formalising and unifying the approach to communications within the Welsh Local Government Authorities. In the past two years, they have collectively produced

- Uniform Annual Benefit Statements for both active and deferred members
- A Short Scheme Guide for all members
- Pension fact sheets on various topics which can be distributed to members

The Gwynedd Pension Fund also communicates with: -

Scheme Actuary – with regard to Funding levels and the Triennial Valuation, FRS17 and all Funding issues.

HMRC - with regard to contracting out details and tax issues for Scheme members.

Additional Voluntary Contributions (AVC) Providers – Officers of the Pension Fund have regular contact its AVC providers regarding the funds of individual Scheme members.

Pensions Committee – with regard to reporting on administration, regulations and investment issues in order to advise and form policy.

Fund Managers – in relation to investments and Fund performance.

LGPC - The Local Government Pensions Committee (the pensions section of the Local Government Employers) provides technical advice to Pension Fund Administering Authorities and to employers on the Local Government Pension Scheme (LGPS)

Communication within the Pension Unit

Effective communication is an important part of daily operations, and an open door policy is in place.

Updates to Staff

E-mail— E-mail is the preferred method of communication for general messages within the unit. Where necessary, this will be followed up with individual or team training

Internet - This is available to all staff at any time ensuring timely access to LGPS information.

Internal training – General and pensions-specific training on matters arising with regard to regulatory or procedural changes is given as necessary as part of the Unit's commitment to continuous improvement.

External courses

Professional qualifications can only improve the knowledge and confidence of the team in their communication with stakeholders. All new and existing members of staff are therefore encouraged to study for appropriate Local Government pensions qualifications within the Institute of Payroll Professional (IPP), and also participate in relevant training courses held by the LGPC and Heywood.

Section Meetings

All members the Pensions Unit attend regular bi-monthly section meetings, to discuss any developments in legislation as well as any operational or procedural changes. This means that each member of staff is involved in decisions that affect the whole Unit.

The Operational Plan, including Key Performance Indicators is also discussed on a regular basis to ensure that the members of the team are aware of and are meeting their targets.

Continuous monitoring and appraisal

Service standards are monitored regularly, to ensure staff are aware of their responsibilities in relation to the Scheme. Annually, members of staff have individual appraisals on their personal development. If necessary, more in-depth internal training on specific issues can be tailored to suit Unit members. On a daily basis, communication is encouraged between members of staff and the Management of the section on any issues arising. An automated workflow system is in operation to aid the monitoring process, and to guide officers in individual tasks.

Gwynedd Pension Fund Publications

Sources of scheme information

| Always available |
|---------------------|
| Always available |
| |
| Always available |
| Available from 2010 |
| |

Gwynedd Pension Fund Publications

Publications

| Communication Document | When published/Availability |
|-----------------------------------------------------------|-----------------------------|
| Internal Dispute Resolution Procedure | Always available |
| Poster promoting the LGPS | Available from June 2010 |
| Increasing your pension benefits poster | Available from June 2010 |
| Newsletters | As required |
| Annual benefit statements and deferred benefit statements | Annually |
| Retirement Pack with pension information leaflet | Available from April 2010 |
| Employer's guide | Available during 2010/2011 |
| Annual Report and Accounts | Annually |
| Valuation report | Triennially |
| Communications Policy | Always available |
| Funding Strategy Statement | Always available |
| Statement of Investment Principles | Always available |
| Governance Policy Statement | Always available |
| Governance Compliance Statement | Always available |
| | |

GWYNEDD PENSION FUND

GOVERNANCE POLICY STATEMENT

Version 30/10/08

Governance Policy Statement

This statement sets out the delegation of matters in relation to the Gwynedd Pension Fund, along with the terms of reference, structure and operational procedures of these delegations.

Gwynedd Council is the Administrating Authority for Gwynedd Pension Fund. The Council has delegated to the Pensions Committee various powers and duties in respect of its administration of the Fund.

Pensions Committee

The Committee is comprised of 9 members, 7 of whom are elected members of Gwynedd Council, 1 member from Anglesey County Council and 1 member from Conwy County Borough Council, all of whom have voting rights. There is no member (staff) representation on the Committee.

The Pensions Committee's responsibilities are to:

- 1. Decide on the strategy for investing the Pension Fund's assets;
- 2. Appoint and terminate the appointment of managers and consultants of the Pension Fund, and review their performance with regard to investment;
- 3. Ensure that safe and efficient arrangements are in hand for purchasing, selling and monitoring the council's investments;
- 4. Making some decisions in the context of pension administration.

As a duly constituted Committee of Gwynedd Council, the operation of the matters delegated to the Committee are governed by Gwynedd Council's constitution, and in particular, Parts 4 and 5 which govern the rules of procedure and Codes and Protocols which are to be followed by members of the Pensions Committee and officers.

The Pensions Committee is also charged with ensuring that an annual report on Pensions matters is prepared and presented to an annual meeting of employers and employee representatives, at which any of the said parties can question the Committee, their officers, investment adviser or Fund managers on issues relating to Fund performance, and administration and/or pensions matters in general.

In order to ensure an adequate review of investment performance, the Committee's investment adviser and each Fund manager provides the Committee with a quarterly monitoring report. Informal meetings are also held with the investment adviser and Fund managers in order to challenge performance and resolve any issues which arise.

All employers who are not members of the Pension Committee are afforded the opportunity to influence the Pension Committee's determinations through the series of informal meetings held periodically with various categories of employer.

Any issue requiring formal consideration is considered at a properly convened meeting of the Committee, in order to allow citizens to exercise their rights to attend any meeting of a Council Committee.

Corporate Director

Article 12 of the Council's constitution stipulates that the Corporate Director shall have responsibility for financial strategy, and as such he is responsible to the Pensions Committee for advising on the appropriate financial strategy for the Pension Fund, and for ensuring that appropriate specialist advice is provided.

Chief Finance Officer

Article 12 also stipulates that the Head of Finance (as the Council's Chief Finance Officer) will report to the Council and the Council's external auditor if he considers that any proposal, decision or course of action will involve incurring unlawful expenditure, or is likely to cause a loss or deficiency, or if the Council is about to enter an item of account unlawfully.

Under this Article, the Head of Finance also has responsibility for the proper administration of the Pension Fund's financial affairs

Monitoring Officer

Article 12 also stipulates that the Head of Democracy and Legal (as the Council's Monitoring Officer) will report to the Council if she considers that any proposal, decision or omission would give rise to unlawfulness or if any decision or omission has given rise to maladministration. Such a report will have the effect of stopping the proposal or decision being implemented until the report has been considered.

GWYNEDD PENSION FUND GOVERNANCE COMPLIANCE STATEMENT

Version 30/10/08

Principle A – Structure

| a) | The management of the administration of benefits and strategic management of fund assets clearly rests with the main committee established by the appointing council. |
|----|-----------------------------------------------------------------------------------------------------------------------------------------------------------------------------------------------------------------------------------------------------------------------------------------------------------------------------------------------------------------------------------------------------------------------------------------------------------------------------------------------------------------------------------------------------------------------------------------------------------------------------------------------------------------------------------------------------|
| | Gwynedd Council is fully compliant with this principle. |
| b) | That representatives of participating LGPS employers, admitted bodies and scheme members (including pensioner and deferred members) are members of either the main or secondary committee established to underpin the work of the main committee. |
| | Gwynedd Council is partly compliant with this principle. Representatives from two participating LGPS employers are members of the main committee. Currently there is no representation from admitted bodies or scheme members in order to retain a relatively small committee which can review manager performance in an effective manner. As the pension promise is defined by legislation for scheme members, the actions of the Committee have not hitherto been considered to impinge upon their interests and thus no representation has been afforded. All employers are afforded the opportunity to influence decisions through a series of informal employer meetings. |
| c) | That where a secondary committee or panel has been established, the structure ensures effective communication across both levels. |
| | No secondary committee or panel exists, although the informal employer meetings ensure effective communication. |
| d) | That where a secondary committee or panel has been established, at least one seat on the main committee is allocated for a member from the secondary committee or panel. |
| | No secondary committee or panel exists. |

Principle B – Representation

a) That all key stakeholders are afforded the opportunity to be represented, within the main or secondary committee structure. These include :i) employing authorities (including non-scheme employers, e.g., admitted bodies); scheme members (including deferred and pensioner scheme ii) members), iii) where appropriate, independent professional observers, and iv) expert advisors (on an ad-hoc basis). Partly compliant. We do have LGPS employing authority representation on the main committee, and we also have an expert independent advisor (on an ad-hoc basis). However, no scheme members/committed bodies or independent professional observers are given membership. That where lay members sit on a main or secondary committee, they are b) treated equally in terms of access to papers and meetings, training and are given full opportunity to contribute to the decision making process, with or without

voting rights.

No lay members sit on the Committee (see Part A (b) above).

Principle C – Selection and Role of Lay Members

a) That committee or panel members are made fully aware of the status, role and function they are required to perform on either a main or secondary committee.

Fully compliant. All members are made clear of their responsibility as laid out in the Governance Policy Statement.

b) That at the start of any meeting, committee members are invited to declare any financial or pecuniary interest related to specific matters on the agenda.

Gwynedd Council is fully compliant with this principle.

Principle D – Voting

a) The policy of individual administering authorities on voting rights is clear and transparent, including the justification for not extending voting rights to each body or group represented on main LGPS committees.

The Pensions Committee is comprised of 9 members, all of whom have voting rights, 7 of whom are elected members of Gwynedd Council, and 1 representative from each of the other two participating LGPS employers.

Principle E – Training/Facility Time/Expenses

a) That in relation to the way in which statutory and related decisions are taken by the administering authority, there is a clear policy on training, facility time and reimbursement of expenses in respect of members involved in the decisionmaking process.

Fully compliant – all members are granted equal access to training support and appropriate expenses paid.

b) That where such a policy exists, it applies equally to all members of committees, sub-committees, advisory panels or any other form of secondary forum.

The policy applies to all members of the Committee.

c) That the administering authority considers the adoption of annual training plans for committee members and maintains a log of all such training undertaken.

Gwynedd council is partly compliant with this principle in that a log of all training undertaken is kept and consideration given periodically to members' training needs but no annual formal training plans are established.

Principle F – Meetings (Frequency/quorum)

| a) | That an administering authority's main committee or committees meet at least quarterly. |
|----|-----------------------------------------------------------------------------------------------------------------------------------------------------------------------------------------------------------------------------------------------------------------------------------------------------------------------------------------------------------------------|
| | Fully compliant. |
| b) | That an administering authority's secondary committee or panel meet at least twice a year and is synchronized with the dates when the main committee sits. |
| | No secondary committee or panel exists, although the informal employer meetings are synchronized with the dates of the main committee. |
| c) | That an administering authority that does not include lay members in their formal governance arrangements, provide a forum outside of those arrangements by which the interests of key stakeholders can be represented. |
| | Every July, an Annual Meeting of the Pension Fund takes place. Employers and employee representatives are invited to the meeting, and they can question the Committee, the administering authority's officers, the investment advisers or the Fund managers on issues relating to the Fund's performance, administration and/or pensions matters in general. |

Principle G - Access

a) That subject to any rules in the council's constitution, all members of main and secondary committees or panels have equal access to committee papers, documents and advice that falls to be considered at meetings of the main committee.

Gwynedd Council is fully compliant with this principle.

Principle H – Scope

a) That administering authorities have taken steps to bring wider scheme issues within the scope of their governance arrangements

The Pensions Committee considers all issues relating to the Local Government Pension Scheme.

Principle I - Publicity

a) That administering authorities have published details of their governance arrangements in such a way that stakeholders with an interest in the way in which the scheme is governed, can express an interest in wanting to be part of those arrangements.

The Governance Policy Statement is available in the Pension Fund annual report.

Gwynedd Pension Fund Statement of Investment Principles (SIP)

1.0 Introduction

- 1.1 The Local Government Pension Scheme (Management and Investment of Funds) Regulations 2009 require administering authorities to prepare and review from time to time a written statement of the principles governing its decisions about the investment policy of the Pension Fund. These regulations also require the administering authority to state within the statement the extent to which it complies with a series of principles of good governance known as the Myners Principles. The purpose of this document is to satisfy the requirements of these regulations.
- 1.2 The Local Government Pension Scheme ("the scheme") was established in accordance with statute to provide death and retirement benefits for all eligible employees.
- 1.3 The Council have delegated the investment management of the scheme to the Pensions Committee ("the Committee") who decide on the investment policy most suitable to meet the liabilities of the scheme and the ultimate responsibility for the investment strategy lies with them. Investments and performance are monitored on a regular basis by the Committee and advice is received from professional advisers.
- 1.4 This document outlines the broad investment principles governing the investment policy of the Pension Fund. The Committee have delegated the management of the Pension Fund's investments to professional investment managers whose activities are constrained by detailed investment management agreements.
- 1.5 In preparing this document the committee have taken professional advice from the Fund's actuaries and advisers, Hymans Robertson and have obtained and considered written observations from the scheme's investment managers. Due account has been taken of the maturity profile of the Fund (in terms of the relative proportions of liabilities in respect of pensioners and active members), together with the level of disclosed surplus or deficit.

2.0 Investment Responsibilities

- 2.1 The Committee have responsibility for:
 - preparing the statement of investment principles (SIP),
 - monitoring compliance by the parties listed below with the statement and reviewing its contents from time to time,
 - appointing the investment managers and any external advisers felt to be necessary,
 - approving custodial arrangements and/or appointing the custodian,
 - reviewing on a regular basis the investment managers' performance against established benchmarks, and satisfying themselves as to the managers' expertise and the quality of their internal systems and controls and
 - ensuring that investments are sufficiently diversified, are not over concentrated in any one type of investment, and that the Fund is invested in suitable types of investments.

This responsibility has been delegated by the administering authority in accordance with its scheme of delegation reproduced in **Appendix A**.

- 2.2 The Investment Managers are responsible for:
 - the investment of the Pension Fund assets in compliance with prevailing legislation, the constraints imposed by this document and the detailed investment management agreements,
 - tactical asset allocation around the strategic benchmark set out in Section 4 below,
 - security selection within asset classes,
 - preparation of a quarterly report including a review of investment performance,
 - attending meetings of the Committee as requested,
 - preparation of an annual confirmation that their activities comply with this statement in accordance with the provisions of section 8.1.
 - voting shares in accordance with their published policy.
- 2.3 The Custodians are responsible for:
 - their own compliance with prevailing legislation,
 - providing the administering authority with monthly valuations of the scheme's assets and details of all transactions during the month,
 - providing details in a timely manner to the WM Company,
 - collection of income and tax reclaims.
- 2.4 The Investment Adviser is responsible for:
 - advising the Committee on investment strategy and policy,
 - assisting the Corporate Director, the Head of Finance and the Committee in the selection and appointment of investment managers and custodians,
 - assisting the Corporate Director, the Head of Finance and the Committee in their regular monitoring of the investment managers performance, and
 - assisting the Corporate Director, the Head of Finance and the Committee in the preparation and review of this document.
- 2.5 The Actuary is responsible for:
 - assisting the Corporate Director, the Head of Finance and the Committee in the preparation of this document, and
 - providing advice as to the maturity of the scheme and its funding level in order to aid the committee in balancing the short term and long term objectives of the Pension Fund.
- 2.6 The Corporate Director and the Head of Finance are responsible for:
 - ensuring compliance with this document and bringing breaches thereof to the attention of the Committee,
 - ensuring that this document is regularly reviewed and updated in accordance with the regulations, and
 - preparing an annual report which will include amongst other issues references to investment results.
- 2.7 The Clerk of the Pensions Committee is responsible for:
 - sending reports and papers to members of the committee sufficiently in advance of the meeting to allow them to be read and understood, and
 - asking members to declare if they have a personal interest at the beginning of each meeting.

3.0 Description of the Scheme's Liabilities

- 3.1 The Pension Fund is a defined benefit scheme which provides benefits related to final salary for members on their retirement, or benefits for their dependants on death before or after retirement. Each member's pension is specified in terms of a formula based on salary and service and is unaffected by the investment return achieved on the scheme's assets. Full details of scheme benefits are set out in the LGPS regulations.
- 3.2 All active members of the scheme are required to make pension contributions which are based upon a fixed percentage of their pensionable pay as defined in the LGPS regulations.
- 3.3 The funding objective is to fund the Fund in such a manner that, in normal market conditions, all accrued benefits are fully covered by the value of the Fund's assets, (as calculated in the triennial valuation).
- 3.4 Employers contribution rates are determined triennially based on the advice of the scheme's actuary, and are subject to inter-valuation monitoring. The assumptions used for this test, corresponding with the assumptions used in the latest actuarial valuation, are shown in **Appendix B**. This position will be reviewed at least at each triennial valuation. The committee will be advised by the actuary of any significant changes to the Fund during the inter-valuation period.

4.0 Investment Policy

- 4.1 The investment policy of the Pension Fund is, in a manner which is consistent with adopting a reasonable level of risk, intended to ensure that all statutory payments made from the Fund are at minimal cost to local taxpayers.
- 4.2 The investment policy is to appoint expert investment managers with clear performance benchmarks and to place the maximum accountability for performance against that benchmark on the investment manager. The performance of Fund managers will be assessed on a rolling three year basis.
- 4.3 As a result of a deliberate policy to diversify assets and investment styles, as well as to spread risk, the Fund has a number of investment managers with varying briefs. The details are shown in **Appendix C**.

The Fund has its own bespoke benchmark against which its performance is measured. Each investment manager has their own individual benchmark against which they are measured and their own targets. Details of the current benchmarks are shown in **Appendix C**.

- 4.5 The investment strategy will be reviewed annually, with a major review taking place following the triennial actuarial review.
- 4.6 The individual managers' current activity and transactions are reported quarterly to the Committee.
- 4.7 The investment managers performance is monitored quarterly and reviewed annually.
- 4.8 The Pension Fund has appointed Northern Trust as custodian for the fund's assets. However, where the investments are in pooled funds the investment managers appoint their own custodians.

5.0 Objectives

- 5.1 The investment objectives are to achieve a return on Fund assets which is sufficient, over the long-term, to meet the funding objectives set out above on an ongoing basis.
- 5.2 To achieve these objectives the following have been agreed.

5.3 **Types of Investments to be held**

- 5.3.1 The Committee will ensure that one or more investment managers are appointed who are authorised under the Local Government Pension Scheme (Management and Investment of Funds) Regulations 2009 to manage the assets of the Fund.
- 5.3.2 The Committee, after seeking appropriate advice, may give specific directions as to the strategic asset allocation and will ensure the suitability of assets in relation to the needs of the Fund. The prevailing legislation allows the scheme to invest in the following asset classes:
 - UK Equities;
 - UK Fixed Interest;
 - UK Index Linked;
 - UK Property through pooled funds;
 - Overseas Equities, major classes being North America, Japan, Europe, Far East, Pacific Rim and other Emerging Markets;
 - Private Equity;
 - Global Bonds;
 - Unquoted securities via pooled funds;
 - Emerging market equities via pooled funds, unless specifically authorised;
 - Infrastructure via pooled funds;
 - Direct investment in development capital subject to limit of £5 million at book cost;
 - Use of derivatives and other financial instruments is permitted within pre-agreed limits for specific purposes such as asset allocation switches and currency hedging;
 - Underwriting is permitted provided that the underlying stock is suitable on investment grounds and complies with existing investment criteria;
 - Stock lending is permitted subject to specific approval.
- 5.3.3 Any instrument not explicitly permitted in para. 5.3.2 may only be purchased for the Fund with the express written consent of the Committee via the Corporate Director.
- 5.3.4 The investment managers will be given full discretion over the choice of individual stocks and are expected to maintain a diversified portfolio. However, the investment managers will have to comply with the prevailing legislation on the limits on individual investments specified in Part 1 as set out in the Schedule to the Local Government Pension Scheme (Management and Investment of Funds) Regulations 2009.

The Committee having taken proper advice from the Fund's advisor, have decided to increase the limit on investments in "any single insurance contract". The new limit has now been set at 35%. The decision to increase this limit was taken because it allows the Fund to invest more in pooled funds which are much more diversified than any individual segregated portfolio. The above limit will apply until such time that the decision is revoked by the committee; and that the decision be reviewed before 31 March 2015. This decision complies with the above regulations.

The Committee having taken proper advice from the Fund's advisor, have decided to increase the limit on "all contributions to partnerships". The new limit has now been set at 15%. The decision to increase this limit was taken because investments in infrastructure funds in addition to the current investments in private equity will increase investments in partnerships to around 10% of the Fund. The above limit will apply until such time that the decision is revoked by the committee; and that the decision be reviewed before 31 March 2015. This decision complies with the above regulations.

The Committee having taken proper advice from the Fund's advisor, have decided to increase the limit on "all contributions to any single partnership". The new limit has now been set at 5%. The decision to increase this limit was taken because it allows the Fund to invest in large global infrastructure funds structured as partnerships for which a 5% limit is appropriate. The above limit will apply until such time that the decision is revoked by the committee; and that the decision be reviewed before 31 March 2015. This decision complies with the above regulations.

Full details of the limits permitted by legislation and those adopted by the Pension Fund are shown in **Appendix D**.

5.4 **Balance between different types of Investments**

- 5.4.1 An agreement is in place for each investment manager which sets out the relevant benchmark, performance target, and where appropriate asset allocation ranges and any restrictions, as determined by the Committee.
- 5.4.2 The Committee have agreed a benchmark which provides an efficient balance between risk and return, in the light of the liability profile and funding level of the Fund.

5.5 **Risk**

5.5.1 The Fund needs to manage (rather than avoid) risk on the investment markets in order to achieve rewards in the form of financial returns on assets. However, the Fund is exposed to a number of risks which pose a threat to the Fund meeting its objectives. The principal risks (threats) affecting the Fund are:

5.5.2 **Funding risks:**

- Financial mismatch The risk that Fund assets fail to grow in line with the developing cost of meeting Fund liabilities; or that unexpected inflation increases the pension benefit payments and the Fund assets do not grow fast enough to meet the increased cost.
- Changing demographics The risk that longevity improves and other demographic factors change increasing the cost of Fund benefits.
- Systemic risk The possibility of an interlinked and simultaneous failure of several asset classes and/or investment managers, possibly compounded by financial 'contagion', resulting in an increase in the cost of meeting Fund liabilities.

The Committee measures and manages financial mismatch in two ways. As indicated above, it has set a strategic asset allocation benchmark for the Fund. It assesses risk relative to that benchmark by monitoring the Fund's asset allocation and investment returns relative to the benchmark. It also assesses risk relative to liabilities by monitoring the delivery of benchmark returns relative to liabilities.

The Committee regularly reviews mortality and other demographic assumptions which could influence the cost of the benefits. These assumptions are considered formally at each triennial valuation.

The Committee seeks to mitigate systemic risk through a diversified portfolio, but it is not possible to make specific provision for all possible eventualities that may arise under this heading.

5.5.3 Asset risks:

- Concentration The risk that significant allocation to any single asset category and its underperformance relative to expectation would result in difficulties in achieving funding objectives.
- Illiquidity The risk that the Fund cannot meet its immediate liabilities because it has insufficient liquid assets.
- Manager underperformance The failure by the Fund managers to achieve the rate of investment return assumed in setting their mandates.

The Committee manages asset risks as follows. It provides a practical constraint on Fund investments deviating greatly from the intended approach by setting itself diversification guidelines and by investing in a range of investment mandates each of which has a defined objective, performance benchmark and manager process which, taken in aggregate, constrain risk within the Committees' expected parameters. By investing across a range of assets, including quoted equities and bonds, the Committee has recognised the need for some access to liquidity in the short term. In appointing several investment managers, the Committee has considered the risk of underperformance by any single investment manager. However, it is not possible to eliminate the threat of underperformance without restricting the potential for outperformance.

5.5.4 **Other provider risk**

- Transition risk The risk of incurring unexpected costs in relation to the transition of assets among managers. When carrying out significant transitions, the Committee takes professional advice and considers the appointment of specialist transition managers.
- Custody risk The risk of losing economic rights to Fund assets, when held in custody or when being traded.
- Credit default The possibility of default of a counterparty in meeting its obligations.

The Committee monitors and manages risks in these areas through a process of regular scrutiny of its providers and audit of the operations they conduct for the Fund.

5.6 **Expected Return on Investments**

- 5.6.1 The strategic benchmark is expected to produce a return over the long term in excess of the investment return implied in the actuarial valuation. Investment returns are defined as the overall rates of return (capital growth and income combined).
- 5.6.2 The majority of the Fund's assets are managed on an active basis and are expected to outperform their respective benchmarks over the long term.
- 5.6.3 In this way, the investment performance achieved by the Fund is expected to exceed the rate of return assumed by the actuary in funding the liabilities on an ongoing basis.

5.7 **Realisation of Investments**

- 5.7.1 The majority of stocks held by the Fund's investment managers are quoted on major stock markets and may be realised quickly if required.
- 5.7.2 Property investments, which are relatively illiquid, currently make up around 10% of the Fund's assets.
- 5.7.3 Private equity and infrastructure investments, which are relatively illiquid, currently make up around 5% of the Fund's assets and are due to increase to 7.5% over the short term and to 10% over the medium term.

6.0 Social, Environmental and Ethical considerations

- 6.1 With regard to socially responsible investment, the Committee is mindful of legal principles which are based on decisions in the courts and which apply to all pension schemes. In particular the administering authorities are not entitled to subordinate the interests of members to social, environmental and ethical demands. The financial performance of the Fund consistent with proper diversification and prudence, is paramount.
- 6.2 The Committee have considered the extent to which social, environmental and ethical factors should be taken into account in the selection, retention and realisation of investments. They also recognise that these factors can also affect the return on investments.
- 6.3 The Committee has demonstrated its commitment to the Stewardship Code which was published by the Financial Reporting Council in 2010. The Code aims to enhance the quality of engagement between institutional investors and companies to help improve long-term returns to shareholders and the efficient exercise of governance responsibilities. The Code sets out good practice on engagement with investee companies.
- 6.4 The Fund is a member the of the Local Authority Pension Fund Forum (LAPFF) which exists to promote the investment interests of local authority pension funds, and to maximise their influence as shareholders whilst promoting social responsibility and corporate governance at the companies in which they invest. The LAPFF brings together a number of local authority pension funds providing an opportunity for discussion of investment issues and shareholder action. The influence gained by such funds acting together as shareholders on issues of common concern has considerable potential in relation to companies where they invest. Such influence can be used to address social, environmental and ethical issues within investee companies.
- 6.5 The Committee expects that the boards of companies in which the Pension Fund invests should pay due regard to social, environmental and ethical matters and thereby further long-term financial interests of the shareholders. The Committee looks to the directors of a company to manage that company's affairs taking proper account of the shareholder's long-term interests.
- 6.6 The investment managers have produced statements of investment policy in relation to social, environmental and ethical considerations which the Committee deem to be consistent with the aims outlined in para. 6.3. above. The Committee expects investment managers to act in accordance with their stated socially responsible investment policies.
- 6.7 The Committee believe that this stance is consistent with the long-term objective of the scheme.
- 6.8 The Committee will satisfy themselves annually that the investment managers are following this policy.

7.0 Exercise of the rights including voting rights attaching to investments

- 7.1 The Committee believe that the adoption of good practice in corporate governance will improve the management of companies and thereby add long term shareholder value.
- 7.2 The Committee expect the investment managers to make regular contact at senior executive levels with the companies in which the scheme's assets are invested, both as an important element of the investment process and to ensure good corporate governance.
- 7.3 Investment managers have produced statements regarding their corporate governance policies which the Committee consider compatible with the requirements stated in para. 7.2. The Committee expects investment managers to act in accordance with their stated corporate governance policies.
- 7.4 Voting actions will be reported on an exception basis to the Committee on a regular basis.

8.0 Stock Lending

8.1 Stock lending will be permitted subject to specific approval. The policy on stock lending reflects the nature of the mandates awarded to investment managers by the Committee, which include both pooled and segregated mandates.

9.0 Compliance

- 9.1 Investment managers and custodians will provide the Committee, with annual confirmation that their activities, have in respect of that part of the Fund over which they have control, complied with the investment restrictions set out in this document (to the extent amendments thereto are notified to the Manager) and more particularly set out in their investment management agreement.
- 9.2 The Committee will be responsible for assessing the risks assumed by the scheme at a global level, i.e. assuming that the portfolios of the individual managers were amalgamated.
- 9.3 The Committee is responsible for monitoring the scheme's performance both at global level and manager by manager.
- 9.4 The Committee are responsible for monitoring the qualitative performance of the managers and custodians employed to ensure that they remain suitable investment managers/custodians for the scheme. These qualitative aspects include, inter alia, changes in ownership, changes in personnel, poor administrations etc.
- 9.5 The Committee will consider the scheme's compliance with this statement of investment principles on a regular basis.
- 9.6 The statement will be reviewed as required but at least in full every three years (in conjunction with the other parties to the statement) and a revised statement prepared and published.

10.0 Compliance with Investment Principles

10.1 In response to the Treasury Report "Updating the Myners Principles: A Response to Consultation (October 2008), LGPS administering authorities are required to prepare, publish and maintain statements of compliance against a set of six principles contained in the CIPFA document titled "Investment Decision Making and Disclosure in the Local Government Pension Scheme".

- 10.2 These principles have been adopted by the Department of Communities and Local Government (CLG) and replace the ten Myners principles previously published.
- 10.3 **Appendix E** notes the extent to which the Gwynedd Fund complies with these six principles and if they do not comply, the reasons why.

APPENDIX A

Delegation Scheme for Committees and Sub-Committees

The contents of this scheme are additional to all other delegated powers contained in the Council's Constitution and in particular Articles 6,7,8,9 and 10, in other places in Part 3 of the Constitution, and also any relevant rules of procedure in Part 4 of the Constitution.

The following functions have been delegated to the Pensions Committee:

- (i) Decide on the strategy regarding the investing of surplus money in the superannuation Fund and other trust funds;
- (ii) Appoint and terminate the appointment of managers and consultants of the specialist funds; review their performance with regard to investment;
- (iii) Ensure that safe and efficient arrangements are in hand for purchasing, selling and monitoring the council's investments;
- (iv) Making decisions in the context of pension administration.

APPENDIX B

Main Actuarial Assumptions as at 31 March 2013

| | % per annum | Relative to CPI % per annum |
|--------------------|-------------|-----------------------------|
| CPI Inflation | 3.3 | - |
| Pay Increases | 5.3 | 2.0 |
| Investment Returns | | |
| • equities | 5.9 | 2.6 |
| * | 4.5 | 1.2 |
| • bonds | | |
| | | |

The actuarial valuation has taken the assets of the Fund into account at their market value as indicated in the Fund Accounts for the period ended 31 March 2013. This is consistent with the approach of valuing the liabilities by reference to spot market conditions on the valuation date.

Results Summary

| Value of Accrued | Total Liabilities |
|------------------------------------|-------------------|
| Liabilities | £m |
| Employee members | 699 |
| Deferred pensioners | 185 |
| Pensioners | 521 |
| Total liabilities | 1,405 |
| Value of Fund Assets | 1,195 |
| Deficit | 210 |
| Funding Level (at actuarial value) | 85% |

Based on the actuarial valuation as at 31 March 2013

Asset Mix

| Figures as at 31 March 2013 | % |
|-----------------------------|--------|
| UK Equities | 31 |
| UK Bonds | 14 |
| Overseas Equities | 40 |
| Private Equity | 5 |
| Property | 8 |
| Cash & Net Current Assets | 3 |
| Total | 100.0% |

Assets Held by Managers (as at 31 March 2013)

| Manager | Assets | Active/Passive |
|---------------------------------------------|--------|----------------|
| BlackRock | £413m | Passive |
| Fidelity | £241m | Active |
| Insight | £158m | Active |
| Lothbury | £21m | Active |
| Partners Group | £62m | Active |
| Threadneedle | £11m | Active |
| UBS Global Asset Management (UK) Ltd "UBS") | £56m | Active |
| Veritas | £223m | Active |

Added Voluntary Contribution Arrangements

The options for members' added voluntary contributions (AVCs) are set out below, together with details of the principles governing the range of investment vehicles offered. Members can choose to switch to AVCs between options available to them from time to time, subject to the terms and conditions of each vehicle. At retirement, the accumulated value of a members AVC is used to purchase an annuity on the open market or to buy additional service.

| Provider | Vehicle |
|------------------|------------------------------------------------|
| Clerical Medical | With Profits, Managed & Building Society Funds |
| Equitable Life | Closed |
| Standard Life | Closed |

Standard Life and Equitable Life are no longer offered as an option to employees wishing to start new AVC contracts. However, any employees who were already paying AVC's to Standard Life and Equitable Life may continue to do so.

The objective of the managed fund is to provide returns on members' contributions which at least keep pace with inflation. The building society fund option offers interest at competitive rates.

There is no specific "lifestyle" option. Contributors must take their own actions on switching between funds to protect investment returns.

APPENDIX C

Investment Allocation

| Investment Manager | Brief | Benchmark | Target |
|-----------------------------------|---------|-------------------------|-----------------------|
| BlackRock | Passive | FTSE All-Share and FTSE | Benchmark Return |
| | | All-World Indices | |
| BlackRock | Active | IPD Balanced Property | Benchmark |
| | | Unit Trust Index | |
| Fidelity International (Fidelity) | Active | MSCI AC World Index | Benchmark +2-3% p.a. |
| | | | |
| Insight | Active | Cash (Libor) | Benchmark +2% p.a. |
| | | | |
| Lothbury | Active | IPD Balanced Property | Benchmark |
| | | Unit Trust Index | |
| Partners Group | Active | MSCI World | Benchmark +5.0% p.a * |
| | | | |
| Threadneedle | Active | IPD Balanced Property | Benchmark |
| | | Unit Trust Index | |
| UBS Global Asset Management | Active | IPD UK Pooled Property | Benchmark +0.5% |
| (UK) Ltd ("UBS") | | Fund Index | |
| Veritas Asset Management | Active | MSCI AC World Index | Benchmark +2.0% p.a |
| (Veritas) | | | (gross of fees) |

As a result of a deliberate policy to diversify assets and investment styles, as well as to spread risk, the Fund has seven investment managers with varying briefs. They are as follows:

*Partners Group does not have an official performance target. The target stated above is purely for indicative purposes

The Fund has a bespoke benchmark against which its performance is measured. Each Investment Manager has an individual benchmark for measuring performance against its own targets. Following investment decisions made in 2012 the Fund's benchmark is as follows:

| | Black Rock % | Veritas % | Fidelity % | Insight % | Property* % | Partners % | Total % |
|--------------------------|--------------------|--------------|---------------|--------------|----------------|------------|------------|
| UK Equities | 56.0 | 8.2 | 8.2 | - | - | - | 19.5 |
| Overseas Equities | 44.0 | 91.8 | 91.8 | - | - | - | 48.0 |
| North America | 7.4 | 50.5 | 50.5 | - | - | - | 21.4 |
| Europe ex-UK | 14.1 | 15.4 | 15.4 | - | - | - | 10.1 |
| Japan | 6.0 | 7.9 | 7.9 | - | - | - | 4.8 |
| Pacific Basin | 9.0 | 4.8 | 4.8 | - | - | - | 4.5 |
| Emerging Markets | 7.5 | 13.2 | 13.2 | - | - | - | 7.2 |
| Private Equity | - | - | - | - | - | 66.7 | 5.0 |
| Total Equities | 100.0 | 100.0 | 100.0 | - | - | 50.0 | 72.5 |
| Global Bonds | - | - | - | 100.0 | - | - | 15.0 |
| Total Bonds | - | - | - | 100.0 | - | - | 15.0 |
| Property | - | - | - | - | 100.0 | - | 10.0 |
| Infrastructure | - | - | - | - | - | 33.3 | 2.5 |
| Total | 100.0 | 100.0 | 100.0 | 100.0 | 100.0 | 100.0 | 100.0 |

* Property includes BlackRock, Lothbury, Threadneedle and UBS property investments.

APPENDIX D

Investment Restrictions

The Local Government Pension Scheme (Management and Investment of Funds) Regulations 2009 regulations allow administering authorities to set limits up to those to those noted in Column (B) below. Gwynedd's current restrictions are noted in Column (A) below.

| | The Fund's Current | Regulations: Increase |
|---------------------------------------------------------------------|-----------------------|--------------------------|
| | Restrictions | the Limits to |
| | (A) | (B) |
| 1. Any single sub-underwriting contract. | 1% | 5% |
| 2. All contributions to any single partnership. | 5% | 5% |
| 3. All contributions to partnerships. | 15% | 15% |
| 4. The sum of all loans and any deposits with any local | 10% | 10% |
| authority, or any body with power to issue a precept or | | |
| requisition to a local authority, or to the expenses of which a | | |
| local authority can be required to contribute, which is an | | |
| exempt person (within the meaning of the Financial Services | | |
| and Markets Act 2000 [4]) in respect of accepting deposits as a | | |
| result of an order made under section 38(1) of that Act. | | |
| 5. All investments in unlisted securities of companies. | 10% | 15% |
| 6. Any single holding. | 10% | 10% |
| 7. All deposits with any single bank, institution or person | 10% | 10% |
| (other than the National Savings Bank). | | |
| 8. All sub-underwriting contracts | 15% | 15% |
| 9. All investments in units or shares of the investments subject | 25% | 35% |
| to the trusts of unit trust schemes managed by any one body. | | |
| 10. All investments in open-ended investment companies where | 25% | 35% |
| the collective investment schemes constituted by the companies | | |
| are managed by one body | | |
| 11. All investments in units or other shares of the investments | 25% | 35% |
| subject to the trusts of unit trust schemes and all investments in | | |
| open-ended investment companies where the unit trust schemes | | |
| and the collective investment schemes constituted by those | | |
| companies are managed by any one body. | | |
| 12. Any single insurance contract. | 35% | 35% |
| 13. All securities transferred (or agreed to be transferred) by the | 25% | 35% |
| authority under stock lending arrangements. | | |

APPENDIX E

<u>A statement of the extent to which the Gwynedd Pension Fund complies with the six</u> principles of investment practice set out in the Cipfa document "Investment Decision Making and Disclosure in the Local Government Pension Scheme – A guide to the Application of the Myners Principles" - 2009</u>

Principle 1: Effective Decision Making

Administering authorities should ensure that:

- decisions are taken by persons or organisations with the skills, knowledge, advice and resources necessary to make them effectively and monitor their implementation; and
- those persons or organisations have sufficient expertise to be able to evaluate and challenge the advice they receive, and manage conflicts of interest.

The Gwynedd Fund complies to a large degree with this principle. However, responsibility for the Pensions Committee structure and composition lies with Gwynedd Council and is reviewed on a periodic basis as structural issues arise.

All members of the Pensions Committee are required to attend a three day Trustee Training Fundamentals course, after which they receive an "LGPS Fundamentals" training certificate. Ideally new members are required to complete the course prior to sitting on the Pensions Committee for the first time. From time to time members are also sent on refresher courses.

Members of the Pensions Committee are not paid - they receive the same allowances as other local authority members. No specific allowances are given in relation to their Pensions duties.

No formal annual business plan is prepared.

Principle 2: Clear Objectives

An overall investment objective(s) should be set out for the Fund that takes account of the scheme's liabilities, the potential impact on local tax payers, the strength of the covenant for non-local authority employers, and the attitude to risk of both the administering authority and scheme employers, and these should be clearly communicated to advisors and investment managers.

The Gwynedd Fund complies to a large degree with this principle.

Contracts for advisors have not been subject to separate competition. At the time the service was originally tendered, this was not an issue and hitherto, there are no compelling reasons to place the service out to competition. No formal process exists to assess the advisors performance.

Currently the Pensions Committee do not have a strategy for ensuring that the transactionrelated costs incurred are properly controlled without jeopardising the Fund's other objectives.

Principle 3: Risk and Liabilities

In setting and reviewing their investment strategy, administering authorities should take account of the form and structure of liabilities. These include the implications for local tax payers, the strength of the covenant for participating employers, the risk of their default and longevity risk.

The Gwynedd Fund complies to a large degree with this principle. In order to achieve "full compliance", further work needs to be undertaken with regards to the strength of the covenants for participating employers.

Principle 4: Performance Assessment

Arrangements should be in place for the formal measurement of performance of the investments, investment managers and advisors. Administering authorities should also periodically make a formal assessment of their own effectiveness as a decision-making body and report on this to scheme members.

There is partial compliance with this principle. There are processes to measure the performance of the investments and investment managers. However, no formal process exists to assess the advisors performance. The Committee has had no cause to consider that the advice received in relation to choosing benchmarks and investment managers was not up to the performance level required.

No formal process exists to assess the Committee's own performance. Ultimately in the past this has been measured in terms of the Fund's relative performance in relation to other Pension Funds and the Committee's accountability to employers and employee representatives at the Annual General Meeting.

In the coming months CIPFA will be publishing their knowledge and skills framework, which is a set of standards which Committee's should attain. Once this is published then consideration will be given to the above issues.

Principle 5: Responsible Ownership

Administering authorities should:

- adopt, or ensure their investment managers adopt, the Institutional Shareholders' Committee Statement of Principles (ISC SIP) on the responsibilities of shareholders and agents;
- include a statement of their policy on responsible ownership in the statement of investment principles; and
- report periodically to scheme members on the discharge of such responsibilities.

The Gwynedd Fund partially complies with this principle.

Some of our investment managers have adopted the ISC SIP, others are reviewing it and some haven't adopted it. Our private equity manager does not believe that the ISC SIP applies to them. To the best of their knowledge it only applies to institutional investors located in the UK.

Principle 6: Transparency and Reporting

Administering authorities should:

- act in a transparent manner, communicating with stakeholders on issues relating to their management of investment, its governance and risks, including performance against stated objectives;
- provide regular communication to scheme members in the form they consider most appropriate.

The Gwynedd Fund largely complies with this principle. The Committee do not formally look at published reports and communication policies of other Pension Funds. The Committee don't formally compare the Fund's Annual Report to the regulations either.

Gwynedd Pension Fund Statement of Compliance with the Stewardship Code

Principle 1 – Institutional investors should publicly disclose their policy on how they will discharge their stewardship responsibilities.

The Gwynedd Pension Fund takes its responsibilities as a shareholder seriously. It seeks to adhere to the Stewardship Code and encourages its appointed asset managers to do so too. Stewardship is seen as part of the responsibilities of share ownership, and therefore an integral part of the investment strategy.

In practice the fund's policy is to apply the Code both through its arrangements with its asset managers and through membership of the Local Authority Pension Fund Forum.

Principle 2 – Institutional investors should have a robust policy on managing conflicts of interest in relation to stewardship and this policy should be publicly disclosed.

The fund encourages the asset managers it employs to have effective policies addressing potential conflicts of interest. These are discussed prior to the appointment of a manager, and reviewed as part of the standard manager monitoring process.

In respect of conflicts of interest within the Fund, Pensions Committee members are required to make declarations of interest prior to committee meetings.

Principle 3 – Institutional investors should monitor their investee companies.

Day-to-day responsibility for managing our investments is delegated to our appointed asset managers and the Fund expects them to monitor companies, intervene where necessary, and report back regularly on activity undertaken. Reports on voting and engagement activity are received by the Pensions Committee on a quarterly basis.

In addition, the Fund receives 'alerts' from the Local Authority Pension Fund Forum, which highlight corporate governance issues of concern and are considered accordingly.

Principle 4 – Institutional investors should establish clear guidelines on when and how they will escalate their activities as a method of protecting and enhancing shareholder value.

As highlighted above, responsibility for day-to-day interaction with companies is delegated to the Fund's asset managers, including the escalation of engagement when necessary. Their guidelines for such activities are expected to be disclosed in their own statement of adherence to the Stewardship Code.

However, on occasion, the Fund may participate in escalation of issues, principally through engagement activity through the Local Authority Pension Fund Forum.

Principle 5 – Institutional investors should be willing to act collectively with other investors as appropriate.

The Fund seeks to work collaboratively with other institutional shareholders in order to maximise the influence that it can have on individual companies. The Fund seeks to achieve this through membership of the Local Authority Pension Fund Forum, which engages with companies over environmental, social and governance issues on behalf of its members.

Principle 6 – Institutional investors should have a clear policy on voting and disclosure of voting activity.

In respect of shareholder voting, the Fund seeks to exercise votes attached to its UK equity holdings, and to vote where practical in overseas markets.

Responsibility for the exercise of voting rights has been delegated to the fund's appointed asset managers and this includes consideration of company explanations of compliance with the Corporate Governance Code.

Regular reports are received from the asset managers on how votes have been cast and controversial issues can be discussed at panel meetings.

The Fund does not currently disclose any voting data.

Principle 7 – Institutional investors should report periodically on their stewardship and voting activities

The fund reports annually on stewardship activity through a specific section on "Responsible Investing" in its annual report.

GWYNEDD PENSION FUND FUNDING STRATEGY STATEMENT

1.0 Introduction

This is the Funding Strategy Statement (FSS) of the Gwynedd Pension Fund ("the Fund"), which is administered by Gwynedd Council, ("the Administering Authority").

It has been prepared by the Administering Authority in collaboration with the Fund's actuary, Hymans Robertson LLP, and after consultation with the Fund's employers and investment adviser and is effective from 1 April 2014.

1.1 Regulatory Framework

Members' accrued benefits are guaranteed by statute. Members' contributions are fixed in the Regulations at a level which covers only part of the cost of accruing benefits. Employers pay the balance of the cost of delivering the benefits to members. The FSS focuses on the pace at which these liabilities are funded and, insofar as is practical, the measures to ensure that employers or pools of employers pay for their own liabilities.

The FSS forms part of a framework which includes:

- the Local Government Pension Scheme (Benefits, Membership and Contributions) Regulations 2007 (as amended), the Local Government Pension Scheme (Administration) Regulations 2008 (as amended) and the Local Government Pension Scheme Regulations 2013.
- the Rates and Adjustments Certificate, which can be found appended to the Fund actuary's triennial valuation report;
- actuarial factors for valuing early retirement costs and the cost of buying extra service; and
- the Statement of Investment Principles.

This is the framework within which the Fund's actuary carries out triennial valuations to set employers' contributions and provides recommendations to the Administering Authority when other funding decisions are required, such as when employers join or leave the Fund. The FSS applies to all employers participating in the Fund.

In publishing the FSS the Administering Authority has to have regard to guidance published by the Chartered Institute of Public Finance and Accountancy (CIPFA), most recently in 2012.

1.2 Reviews of FSS

The FSS is reviewed in detail at least every three years ahead of triennial valuations being carried out, with the next full review due to be completed by 31 March 2017. More frequently, **Annex A** is updated to reflect any changes to employers.

The FSS is a summary of the Fund's approach to funding liabilities. It is not an exhaustive statement of policy on all issues. If you have any queries please contact Mrs Caroline Roberts, in the first instance at carolineroberts@gwynedd.gov.uk or on 01286 679128.

2. Purpose

2.1 **Purpose of FSS**

The Department of Communities and Local Government (CLG)) has stated that the purpose of the FSS is:

- "to establish a clear and transparent fund-specific strategy which will identify how employers' pension liabilities are best met going forward;
- to support the desirability of maintaining as nearly constant employer contribution rates as possible; and
- to take a prudent longer-term view of funding those liabilities."

This framework is designed to ensure the funding strategy is both cohesive and comprehensive for the fund as a whole, recognising that there will sometimes be conflicting objectives that need to be balanced and reconciled.

This statement focuses on the best long-term interests of the fund and sets out how the Administering Authority will balance the objectives of affordability of contributions, transparency of processes, stability of employers' contributions, and prudence in the funding strategy.

The requirement to maintain and publish a FSS is contained in LGPS Regulations

2.2 **Purpose of the Fund**

The Fund is a vehicle by which scheme benefits are delivered.

The purpose of the Fund is to:

- receive contributions, transfer payments and investment income;
- pay scheme benefits, transfer values and administration costs.

2.3 **Responsibilities of Key Parties**

The roles and responsibilities of the key parties involved in the management of the Fund are summarised in Annex B.

2.4 Aims of the Funding Strategy

The objectives of the Fund's funding strategy include the following:

- to ensure the long-term solvency of the Fund [and of the share of the Fund attributable to individual employers];
- to ensure that sufficient funds are available to meet all benefits as they fall due for payment;
- not to restrain unnecessarily the investment strategy of the Fund so that the Administering Authority can seek to maximise investment returns (and hence minimise the cost of the benefits) for an appropriate level of risk;

- to help employers recognise and manage pension liabilities as they accrue;
- to minimise the degree of short-term change in the level of each employer's contributions where the Administering Authority considers it reasonable to do so;
- to use reasonable measures to reduce the risk to other employers and ultimately to the Council Tax payer from an employer defaulting on its pension obligations; and
- to address the different characteristics of the disparate employers or groups of employers to the extent that this is practical and cost-effective.

3. Solvency Issues and Target Funding Levels

3.1 Derivation of Employer Contributions

Employer contributions are normally made up of two elements:

- a) the estimated cost of future benefits being accrued, referred to as the "*future service rate*"; plus
- b) an adjustment for the funding position (or "solvency") of accrued benefits relative to the Fund's solvency target, "*past service adjustment*". If there is a surplus there may be a contribution reduction; if a deficit a contribution addition, with the surplus or deficit spread over an appropriate period.

The Fund's actuary is required by the regulations to report the *Common Contribution Rate¹*, for all employers collectively at each triennial valuation. It combines items (a) and (b) and is expressed as a percentage of pay. For the purpose of calculating the Common Contribution Rate, the surplus or deficit under (b) is currently spread over a period of 20 years – the maximum deficit recovery period applicable to the largest employers in the Fund.

The Fund's actuary is also required to adjust the Common Contribution Rate for circumstances which are deemed "peculiar" to an individual employer². It is the adjusted contribution rate which employers are actually required to pay. The sorts of peculiar factors which are considered are discussed in Section 3.5.

In effect, the *Common Contribution Rate* is a notional quantity. Separate future service rates are calculated for each employer together with individual past service adjustments according to employer-specific spreading and phasing periods.

For some employers it may be agreed to pool contributions, see Section 3.7.4.

At the 2013 valuation, the Administering Authority decided that any employer's past service deficit adjustment would be expressed as a cash amount (rather than a percentage of pay) spread over an appropriate period. This move to cash deficit repayment contributions protects the Fund as it will continue to receive the right level of deficit contribution in the event of any future reduction in pay.

Annex A, contains a breakdown of each employer's contributions following the 2013 valuation for the financial years 2014/15, 2015/16 and 2016/17. It also identifies which employers' contributions have been pooled with others.

 $[\]frac{1}{2}$ See Regulation 77(4)

² See Regulation 77(6)

Any costs of non ill-health early retirements must be paid as lump sum payments at the time of the employer's decision in addition to the contributions described above (or by instalments shortly after the decision).

Employers' contributions are expressed as minima, with employers able to pay regular contributions at a higher rate. Employers should discuss with the Administering Authority before making one-off capital payments.

If an employer is in a surplus position but the rate payable in 2013/14 is lower than the 2013 valuation future service rate, the minimum contribution rate they will pay for the financial years 2014/15, 2015/16 and 2016/17 is the 2013/14 rate.

3.2 Solvency and Target Funding Levels

The Fund's actuary is required to report on the "solvency" of the whole fund at least every three years.

'Solvency' for ongoing employers is defined to be the ratio of the market value of assets to the value placed on accrued benefits on the Fund actuary's *ongoing funding basis*. This quantity is known as a funding level.

The ongoing funding basis is that used for each triennial valuation and the Fund actuary agrees the financial and demographic assumptions to be used for each such valuation with the Administering Authority.

The fund operates the same target funding level for all ongoing employers of 100% of its accrued liabilities valued on the ongoing basis. Please refer to paragraph 3.8 for the treatment of departing employers.

3.3 Ongoing Funding Basis

The demographic assumptions are intended to be best estimates of future experience in the Fund. As a member of Club Vita, the longevity assumptions that have been adopted at this valuation are a bespoke set of VitaCurves that are specifically tailored to fit the membership profile of the Fund. These curves are based on the data we have provided the Actuary with for the purposes of this valuation. There is a consensus amongst actuaries that life expectancy will continue to improve in the future. However, there is no clear consensus about the pace of this improvement (and how long it will persist). The view of the actuarial profession is that the allowance for future longevity improvements should be at the discretion of each individual pension fund, after taking advice from their actuary.

Contributions may increase in future if life expectancy exceeds the funding assumptions. The approach taken is considered reasonable in light of the long term nature of the Fund and the assumed level of security underpinning members' benefits. The demographic assumptions vary by type of member and so reflect the different membership profiles of employers.

The key financial assumption is the anticipated return on the Fund's investments. The investment return assumption makes allowance for anticipated returns from equities in excess of bonds. There is, however, no guarantee that equities will out-perform bonds. The risk is greater when measured over short periods such as the three years between formal actuarial valuations, when the actual returns and assumed returns can deviate sharply.

It is therefore normally appropriate to restrict the degree of change to employers' contributions at triennial valuation dates.

Given the very long-term nature of the liabilities, a long term view of prospective returns from equities is taken. For the purpose of the triennial funding valuation at 31 March 2013 and setting contribution rates effective from 1 April 2014, the Fund actuary has assumed that future investment returns earned by the Fund over the long term will be 1.7% per annum greater than the long term yield on fixed interest UK Government bonds at the time of the valuation. The long term in this context would be 20 to 30 years or more. In the opinion of the Fund actuary, based on the current investment strategy of the Fund, an asset outperformance assumption (AOA) of 1.7% per annum is within a range that would be considered acceptable for the purposes of the funding valuation.

To reflect current expectations for short term pay growth, the Fund actuary has assumed a pay growth assumption of 1% per annum for 3 years from 31 March 2013, reverting to a long term assumption thereafter.

The same financial assumptions are adopted for all ongoing employers. All employers have the same asset allocation.

3.4 Future Service Contribution Rates

The future service element of the employer contribution rate is calculated on the ongoing funding basis, with the aim of ensuring that there are sufficient assets built up to meet future benefit payments in respect of future service. The approach used to calculate each employer's future service contribution rate depends on whether or not new entrants are being admitted. Employers should note that it is only Admission Bodies that may have the power not to admit automatically all eligible new staff to the Fund, depending on the terms of their Admission Agreements and employment contracts.

3.4.1 Employers that admit new entrants

The employer's future service rate will be based upon the cost (in excess of members' contributions) of the benefits which employee members earn from their service each year. Technically these rates will be derived using the *Projected Unit Method* of valuation with a one year control period.

If future experience is in line with assumptions, and the employer's membership profile remains stable, this rate should be broadly stable over time. If the membership of employees matures (e.g. because of lower recruitment) the rate would rise.

The Projected Unit Method is described in the Actuary's report on the valuation.

3.4.2 Employers that do not admit new entrants

Currently one Admission Body has closed the scheme to new entrants. It is expected that the closure will lead to the average age of employee members increasing over time and hence, all other things being equal, the future service rate would be expected to increase as the membership ages. In such cases the *Attained Age* funding method is adopted. This limits the degree of future contribution rises by paying higher rates at the outset.

Future service rates will include expenses of administration to the extent that they are borne by the Fund and include an allowance for benefits payable on death in service and ill health retirement.

3.5 Adjustments for Individual Employers

Adjustments to individual employer contribution rates are applied both through the calculation of employer-specific future service contribution rates and the calculation of the employer's funding position. The combined effect of these adjustments for individual employers applied by the Fund actuary relate to:

- past contributions relative to the cost of accruals of benefits;
- different liability profiles of employers (e.g. mix of members by age, gender, manual/non manual);
- the effect of any differences in the valuation basis on the value placed on the employer's liabilities;
- any different deficit/surplus spreading periods or phasing of contribution changes;
- the difference between actual and assumed rises in pensionable pay;
- the difference between actual and assumed increases to pensions in payment and deferred pensions;
- the difference between actual and assumed retirements on grounds of ill-health from active status;
- the difference between actual and assumed amounts of pension ceasing on death;
- the additional costs of any non ill-health retirements relative to any extra payments made;

over the period between each triennial valuation.

Actual investment returns achieved on the Fund between each valuation are applied proportionately across all employers. Transfers of liabilities between employers within the Fund occur automatically within this process, with a sum broadly equivalent to the reserve required on the ongoing basis being exchanged between the two employers.

The Fund actuary does not allow for certain relatively minor events occurring in the period since the last formal valuation including, but not limited to:

- the actual timing of employer contributions within any financial year;
- the effect of more or fewer withdrawals than assumed;
- the effect of the premature payment of any deferred pensions on grounds of incapacity.

These effects are swept up within a miscellaneous item in the analysis of surplus, which is split between employers in proportion to their liabilities.

3.6 Asset Share Calculations for Individual Employers

The Fund's actuary is required to apportion the assets of the whole fund between the employers at each triennial valuation using the income and expenditure figures provided for certain cash flows for each employer. This process adjusts for transfers of liabilities between employers participating in the Fund, but does make a number of simplifying assumptions. The split is calculated using an actuarial technique known as "analysis of surplus". The methodology adopted means that there will inevitably be some difference

between the asset shares calculated for individual employers and those that would have resulted had they participated in their own ring-fenced section of the Fund. The asset apportionment is capable of verification but not to audit standard.

The Administering Authority recognises the limitations in the process, but having regard to the extra administration cost of building in new protections, it considers that the Fund actuary's approach addresses the risks of employer cross-subsidisation to an acceptable degree.

3.7 Stability of Employer Contributions

3.7.1 Deficit Recovery Periods

The Administering Authority instructs the actuary to adopt specific deficit recovery periods for all employers when calculating their contributions.

The Administering Authority targets the recovery of any deficit over a period which takes into account the risk status of employers and to a lesser extent the wider resource implications. The general principles followed are as follows:

| Type of Employer | Maximum Length of Deficit Recovery Period |
|--------------------------------------------------------------------------------------|---------------------------------------------------------------------------------------------------------------------------------|
| Statutory bodies with tax raising powers. | a period not exceeding 20 years. |
| Community Admission Bodies with funding guarantees. | a period not exceeding 20 years. |
| Further Education Colleges which are scheduled bodies and not admitted bodies. | a period not exceeding 15 years. |
| Best Value Admission Bodies. | the period from the start of the revised contributions to the end of the employer's contract. |
| Community Admission Bodies that are closed to new entrants | a period equivalent to the expected future working lifetime of the remaining scheme members allowing for expected leavers |
| All other types of employer. | a period equivalent to the expected future working lifetime of the remaining scheme members |

This *maximum* period is used in calculating each employer's *minimum* contributions. Employers may opt to pay higher regular contributions than these minimum rates.

The deficit recovery period starts at the commencement of the revised contribution rate (1 April 2014 for 2013 valuation). The Administering Authority would normally expect the same period to be used at successive triennial valuations, but would reserve the right to propose alternative spreading periods, for example to improve the stability of contributions.

The deficit recovery will be expressed as a monetary value to be paid over the relevant period and a fixed amount will be paid each month.

3.7.2 Phasing in of Contribution Increases and Decreases

Best Value Admission Bodies are not eligible for phasing in of contribution rises. For employers facing an increase in their contributions this will be phased in over period of 6 years subject to the Administering Authority's overall satisfaction relating to the security of the Fund. Similarly, any reductions in contributions will be phased down over 3 years.

Major bodies with tax raising powers will continue to pay the same contribution rate (expressed as a percentage of payroll) as their 2013/14 rate.

The Actuary has developed four key measures which capture the essence of the Fund's strategies, both funding and investment:

- Prudence the Fund should have a reasonable expectation of being fully funded in the long term;
- Affordability how much can employers afford;
- Stewardship the assumptions used should be sustainable in the long term, without having to resort to overly optimistic assumptions about the future to maintain an apparently healthy funding position;
- Stability employers should not see significant moves in their contribution rates from one year to the next, and this will help to provide a more stable budgeting environment.

The key problem is that the key objectives often conflict. For example, minimising the long term cost of the scheme (i.e. keeping employer rates affordable) is best achieved by investing in higher returning assets e.g. equities. However, equities are also very volatile (i.e. go up and down fairly frequently in fairly large moves), which conflicts with the objective to have stable contribution rates.

Therefore a balance needs to be maintained between risk and reward, which has been considered by the use of Asset Liability Modelling: this is a set of calculation techniques applied by the Fund's actuary, to model the range of potential future solvency levels and contribution rates.

The Actuary has modelled the impact of these four key areas, for the purpose of setting a stabilisation approach. The modelling demonstrated that retaining the present investment strategy, coupled with statutory bodies with tax raising powers continuing to pay their 2013/14 contribution rate (expressed as a percentage of payroll), struck an appropriate balance between the above objectives. In particular the stabilisation approach currently adopted meets the need for stability of contributions without jeopardising the Administering Authority's aims of prudent stewardship of the Fund.

Whilst the current stabilisation mechanism is to remain in place until 2017, it should be noted that this will need to be reviewed following the 2016 valuation.

3.7.3 The Effect of Opting for Longer Spreading or Phasing-In

Employers who are permitted and elect to use a longer deficit spreading period or to phasein contribution changes will be assumed to incur a greater loss of investment returns on the deficit by opting to defer repayment. Thus, deferring paying contributions will lead to higher contributions in the long-term.

However any adjustment is expressed for different employers the overriding principle is that the discounted value of the contribution adjustment adopted for each employer will be equivalent to the employer's deficit.

3.7.4 Pooled Contributions

3.7.4.1 Smaller Employers

The Administering Authority has previously allowed smaller employers [of similar types] to pool their contributions as a way of sharing experience and smoothing out the effects of costly but relatively rare events such as ill-health retirements or deaths in service in the past. For the 2013 valuation these pools have been discontinued and each employer will receive their own individual contribution rate.

Smaller employers who were in the pools at the 2010 valuation and smaller employers who are closed to new entrants will be required to participate in ill-health retirement insurance. This will be arranged on a mandatory basis by the Fund. The employer's contribution to the Fund each year is used in part to pay that year's insurance premium so that the total employer contribution is unchanged.

3.7.4.2 Other Contribution Pools

Schools are also pooled with their funding Council.

Those employers that have been pooled are identified in Annex A.

3.8 Admission Bodies ceasing

Notwithstanding the provisions of the Admission Agreement, the Administering Authority may consider any of the following as triggers for the cessation of an admission agreement with any type of body:

- Last active member ceasing participation in the Fund;
- The insolvency, winding up or liquidation of the Admission Body;
- Any breach by the Admission Body of any of its obligations under the Agreement that they have failed to remedy to the satisfaction of the Fund;
- A failure by the Admission Body to pay any sums due to the Fund within the period required by the Fund; or
- The failure by the Admission Body to renew or adjust the level of the bond or indemnity, or to confirm an appropriate alternative guarantor, as required by the Fund.

On cessation, the Administering Authority will instruct the Fund actuary to carry out a cessation valuation to determine whether there is any deficit or surplus. Where there is a deficit, payment of this amount in full would normally be sought from the Admission Body;

where there is a surplus it should be noted that current legislation does not permit a refund payment to the Admission Body.

For non-Transferee Admission Bodies whose participation is voluntarily ended either by themselves or the Fund, or where a cessation event has been triggered, the Administering Authority must look to protect the interests of other ongoing employers. The actuary will therefore adopt an approach which, to the extent reasonably practicable, protects the other employers from the likelihood of any material loss emerging in future:

- a) Where there is a guarantor for future deficits and contributions, the cessation valuation will normally be calculated using the ongoing basis;
- b) Alternatively, it may be possible to simply transfer the former Admission Body's liabilities and assets to the guarantor, without needing to crystallise any deficit. This approach may be adopted where the employer cannot pay the contributions due, and this is within the terms of the guarantee;
- c) Where a guarantor does not exist then, in order to protect other employers in the Fund, the cessation liabilities and final deficit will normally be calculated using a "gilts cessation basis", which is more prudent than the ongoing basis. This has no allowance for potential future investment outperformance above gilt yields, and has added allowance for future improvements in life expectancy. This could give rise to significant cessation debts being required.

Under (a) and (c), any shortfall would usually be levied on the departing Admission Body as a single lump sum payment. If this is not possible then the Fund would look to any bond, indemnity or guarantee in place for the employer.

In the event that the Fund is not able to recover the required payment in full, then the unpaid amounts fall to be shared amongst all of the other employers in the Fund. This may require an immediate revision to the Rates and Adjustments Certificate affecting other employers in the Fund, or instead be reflected in the contribution rates set at the next formal valuation following the cessation date.

3.9 Early Retirement Costs

3.9.1 Non Ill Health retirements

The actuary's funding basis makes no allowance for premature retirement except on grounds of ill-health. Employers are required to pay additional contributions wherever an employee retires before attaining the age at which the valuation assumes that benefits are payable.

It is assumed that members' benefits on age retirement are payable from the earliest age that the employee could retire without incurring a reduction to their benefit and without requiring their employer's consent to retire.

The additional costs of premature retirement are calculated by reference to these ages.

4. Links to Investment Strategy

Funding and investment strategy are inextricably linked. Investment strategy is set by the Administering Authority, after consultation with the employers and after taking investment advice.

4.1 Investment Strategy

The investment strategy currently being pursued is described in the Fund's Statement of Investment Principles.

The investment strategy is set for the long-term, but is reviewed from time to time, normally every three years, to ensure that it remains appropriate to the Fund's liability profile. The Administering Authority has adopted a benchmark, which sets the proportion of assets to be invested in key asset classes such as equities, bonds and property. As at 31 March 2013, the asset allocation of the fund was as follows:

| Asset Allocation | Benchmark % | Actual % |
|-----------------------|----------------|-------------|
| Equities | 72.5 | 76.0 |
| Property | 10.0 | 8.9 |
| Absolute Return Bonds | 15.0 | 13.3 |
| Infrastructure | 2.5 | 0.3 |
| Cash | 0.0 | 1.5 |
| TOTAL | 100.0 | 100.0 |

The investment strategy of lowest risk – but not necessarily the most cost-effective in the long-term – would be 100% investment in index-linked government bonds.

The Fund's benchmark includes a significant holding in equities in the pursuit of long-term higher returns than from fixed interest bonds. The Administering Authority's strategy recognises the relatively immature liabilities of the Fund and the secure nature of most employers' covenants.

The same investment strategy is currently followed for all employers. The Administering Authority does not currently have the facility to operate different investment strategies for different employers.

4.2 Consistency with Funding Basis

The current funding policy for the purpose of placing a value on liabilities at the triennial valuation at 31 March 2013 and setting contribution rates effective from 1 April 2014, is to assume that future investment returns earned by the Fund over the long term will be 1.7% per annum greater than the long term yield on fixed interest UK Government bonds at the time of the valuation. The long term in this context would be 20 to 30 years or more. The asset outperformance assumption has been increased from 1.4% per annum at the 2010 valuation to 1.7% per annum at 31 March 2013. This increase is in recognition of unusual economic conditions that have led to relatively low levels of bond yields. The Fund believes

that these conditions are likely to be temporary. The level of the asset outperformance assumption will be reviewed again at the 2016 valuation.

In the opinion of the Fund actuary, the current funding policy is consistent with the current investment strategy of the Fund, the asset outperformance assumption is within a range that would be considered acceptable for the purposes of the funding valuation and consistent with the requirement to take a "prudent longer-term view" of the funding of liabilities (see para 3.1).

However, in the short term – such as the three yearly assessments at formal valuations – there is the scope for considerable volatility and there is a material chance that in the short-term and even medium term, asset returns will fall short of this target. The stability measures described in Section 3 will dampen down, but not remove, the effect on employers' contributions. The Fund does not hold a contingency reserve to protect it against the volatility of equity investments.

4.3 Balance between risk and reward

Prior to implementing its current investment strategy, the Administering Authority considered the balance between risk and reward by altering the level of investment in potentially higher yielding, but more volatile, asset classes like equities. This process was informed by the use of Asset-Liability techniques to model the range of potential future solvency levels and contribution rates.

4.4 Intervaluation Monitoring of Funding Position

The Administering Authority monitors investment performance relative to the growth in the liabilities by means of measuring investment returns relative to the returns on a least risk portfolio of index-linked bonds.

5. Key Risks & Countermeasures

5.1 Types of Risk

The Administering Authority's has an active risk management programme in place. The measures that the Administering Authority has in place to control key risks are summarised below under the following headings:

- Investment;
- Employer;
- Liquidity/maturity;
- Liability
- Regulatory and compliance.

5.2 Investment Risk

| Number | Risk | Summary of Control Mechanisms | | | | |
|--------|---------------------------------------------------------------------------------------------------------|----------------------------------------------------------------------------------------------------------------------------------------------------------------------------------------------------------------------------------------------------------------|--|--|--|--|
| I1 | Fund assets fail to deliver the required returns. | Only anticipate long-term return on a relatively prudent basis to reduce risk of under-performing. | | | | |
| | | Analyse progress at three yearly valuations for all employers. | | | | |
| | Active investment manager under-performance relative to benchmark. | Short term (quarterly) investment monitoring analyses market performance and active managers relative to their benchmark. This is now supplemented with an analysis of absolute returns against those under- pinning the valuation. | | | | |
| | | This gives an early warning of contribution rises ahead. In the short term, volatility damped down by stability measures on contributions. However, if underperformance is sustained over periods over 5 years contributions would rise more | | | | |
| I2 | Systemic risk with the possibility of interlinked and simultaneous financial market volatility | The Fund has an investment strategy with risk spread over a number of asset categories. | | | | |

| 13 | Inappropriate long-term investment strategy. | Set Fund-specific benchmark, informed by Asset-Liability modelling of liabilities. Consider measuring performance and setting managers' targets relative to bond based target, absolute returns or a Liability Benchmark Portfolio and not relative to indices. |
|----|---------------------------------------------------------|------------------------------------------------------------------------------------------------------------------------------------------------------------------------------------------------------------------------------------------------------------------------------------------------------------------------------------------------------|
| 14 | Counterparty failure | The Fund uses independent custodians for the safe-keeping of investment assets to protect against failure of an investment manager. Cash balances are invested in accordance with the Pension Fund Treasury Management Strategy Statement which prescribes the size and length of deposits with permitted counterparties. |
| 15 | Specific risks associated with assets and asset classes | The Fund holds a diversified portfolio of investments over asset classes, countries, currencies and individual stocks to mitigate these risks. |

5.3 Employer Risk

| Number | Risk | Summary of Control Mechanisms |
|--------|--------------------------------------------------------------------------------------------------------------------------|----------------------------------------------------------------------------------------------------------------------|
| E1 | The mix of employers changes significantly | The five secure scheduled bodies comprise 95 of the Fund's members. |
| | | The Administering Authority monitors membership movements on an annual basis. |
| E2 | Effect of possible increase in employer's contribution rate on service delivery and admission/scheduled bodies. | <i>Mitigate impact through deficit spreading and phasing in of contribution rises.</i> |
| E3 | Deteriorating patterns of early retirements. | Employers are charged the extra capital cost of non ill health retirements following each individual decision. |

| E4 1) Administering Authority unaware of structural changes in an employer's membership (e.g. large fall in employee members, large number of retirements). 2) Administering Authority not advised of an employer closing to new entrants. | | The Administering Authority monitors membership movements on an annual basis. The Actuary may be instructed to consider revising the Rates and Adjustments certificate to increase an employer's contributions (under Regulation 78) between triennial valuations Deficit recovery contributions are expressed as monetary amounts and will be collected as monetary amounts from 1 April 2014. |
|-----------------------------------------------------------------------------------------------------------------------------------------------------------------------------------------------------------------------------------------------------------------------------------------------------|----------------------------------------------------------------------------------------------------------------------------------------------------------------------------------------------------|-------------------------------------------------------------------------------------------------------------------------------------------------------------------------------------------------------------------------------------------------------------------------------------------------------------------------------------------------------------------------------------------------------------------------------------|
| E5 | Administering Authority failing to commission the Fund Actuary to carry out a termination valuation for a departing Admission Body and losing the opportunity to call in a debt. | In addition to the Administering Authority monitoring membership movements on an annual basis, it requires employers with Best Value contractors to inform it of forthcoming changes. It also operates a diary system to alert it to the forthcoming termination of Best Value Admission Agreements. |

| E6 | An employer ceasing to exist with insufficient funding or adequacy of a bond. | The Administering Authority believes that it would normally be too late to address the position if it was left to the time of departure. The risk is mitigated by: | | | | |
|----|-------------------------------------------------------------------------------------|-------------------------------------------------------------------------------------------------------------------------------------------------------------------------------------------------------------------------|--|--|--|--|
| | | • Seeking a funding guarantee from another scheme employer, or external body, wherever possible. | | | | |
| | | • Alerting the prospective employer to its obligations and encouraging it to take independent actuarial advice. | | | | |
| | | • Vetting prospective employers before admission | | | | |
| | | • Setting a minimum limit of 20 employees for prospective employers. | | | | |
| | | • The Administering Authority will consider where permitted under the regulations, requiring a bond to protect the scheme from the extra cost of early retirements on redundancy if the employer failed. | | | | |
| | | • | | | | |

5.4 Liquidity / Maturity Risk

| Number | Risk | Summary of Control Mechanisms |
|--------|---------------------------------------------------------------------------------------------------------------------------------------------------------------------------------|----------------------------------------------------------------------------------------------------------------------------------------------------------------------------------------------------------------------------------------------------------------------------------------------------------------------------------------|
| M1 | Insufficient funds to meet liabilities as they fall due | The Fund currently has a positive cash flow and monitors the position regularly to ensure that sufficient funds are available to pay pensions and other costs. |
| M2 | Changes to the scheme which impact on the maturity profile and future opt-out rates | The actuarial valuation takes account of the planned changes to the scheme. Actual changes in the maturity profiles and opt-out rates will be monitored against the assumptions. |
| M3 | Implications of spending cuts which will result in reduced membership, reduced contributions increased early retirements | Deficit recovery contributions will be collected as cash amounts, rather than as a percentage of pay, from 1 April 2014. The Fund continually monitors employer contributions for major changes and assesses the impact of any reductions. Additional costs of early retirements will be payable by employers. |

5.5 Liability Risk

| Number | Risk | Summary of Control Mechanisms |
|--------|---------------------------------------------------------------------------------------------------------|------------------------------------------------------------------------------------------------------------------------------------------------------------------------------------------------------------------------------------|
| L1 | Fall in risk-free returns on Government bonds, leading to rise in value placed on liabilities. | Some investment in bonds helps to mitigate this risk. |
| L2 | Pay and price inflation significantly more than anticipated. | The focus of the actuarial valuation process is on real returns on assets, net of price and pay increases. Some investment in bonds also helps to mitigate this risk. Employers pay for their own salary awards. |

| L3 | Pensioners living longer. | Set mortality assumptions with some allowance for future increases in life expectancy. |
|----|---------------------------|----------------------------------------------------------------------------------------------------------------------------------------------------------------------------------------------------------------------------------------------------------------------------------------------------------------------------------------------------------------------------------------------------------------------------------------------------------------------------------------------------------------------------------------------------------------------------------------------------------------|
| | | expectancy. At the most recent valuation at 31 March 2013, analysis of current longevity specific to the Gwynedd Pension Fund was provided by Club Vita. In addition the actuary has made a separate allowance for future improvements. The allowance made at the March 2013 valuation was greater than allowed for at the last valuation in 2010. The actuary will continue to monitor emerging evidence of improvements from Club Vita and other sources and will advise at the next valuation (2016) what further allowance for future improvements is needed. |

5.6 Regulatory and Compliance Risk

| Number | Risk | Summary of Control Mechanisms |
|--------|----------------------------------------------------------------------------------------------------------------------------|--------------------------------------------------------------------------------------------------------------------------------------------------------------------------------------------------|
| R1 | Changes to regulations, e.g. introduction of the new scheme in 2014 | The Administering Authority is alert to the potential creation of additional liabilities and administrative difficulties for employers and itself. |
| R2 | Changes to national pension requirements and/or HMRC rules e.g. annual pensions accrual rules for tax purposes | It considers all consultation papers issued by the DCLG and comments where appropriate. The Administering Authority consults employers where it considers that it is appropriate. |

Annex A – Employers' Contributions, Spreading and Phasing Periods

Following the 2013 valuation, the minimum employer contributions shown in the Rates and Adjustment certificate attached to the 2013 valuation report are based on the deficit recovery periods and phasing periods shown in the table below. The table also shows the individual adjustments under Regulation 77(6) to each employer's contributions from the 'Common Contribution Rate'.

Some employers have indicated that they are considering their future membership of the Pension Fund. It will be necessary to amend the table below if individual employers decide to change or terminate their membership.

| CODE | Employer Name or Pool | Proposed Maximum Deficit Recovery Period (In years) | Phasing Period (In years) | Cont FSR 31.03.15 % | Deficit | FSR | Sums for th Deficit 31.03.16 £'000 | FSR | Deficit |
|----------|-----------------------------------------------|--------------------------------------------------------------------|---------------------------------|------------------------------|----------------|--------------|---------------------------------------------|--------------|----------------|
| 400 | Major Scheduled Bodies | 00 | | 40.0 | 0.005 | 40.0 | 0.045 | 40.0 | 0.045 |
| 100 | Gwynedd | 20 20 | S S | 18.3 18.6 | 2,985 1.269 | 18.3 18.6 | 3,015 1.282 | 18.3 | 3,045 1.294 |
| 200 | Isle of Anglesey | 20 | 5 | 18.6 | 1,269 | 18.6 | 1,282 | 18.6 | 1,294 |
| Pool | Conwy Pool | 20 | 6 | 10.1 | 1 000 | 10.1 | 1 204 | 10.1 | 1 200 |
| 300 | - Conwy County Borough Council | 20 20 | S | 19.1 19.1 | 1,280 10.5 | 19.1 19.1 | 1,294 10.7 | 19.1 | 1,306 10.8 |
| 55 56 | - Ysgol Emrys ap Iwan - Eirias High School | 20 | S S | 19.1 | 13.3 | 19.1 | 10.7 | 19.1 19.1 | 13.6 |
| 50 | - Einas High School - Ysgol Bryn Elian | 20 | S S | 19.1 | 8.9 | 19.1 | 9.0 | 19.1 | 9.0 |
| 58 | - Ysgol Bryn Ellan - Ysgol Pen y Bryn | 20 | s S | 19.1 | | 19.1 | 9.0 7.2 | | 9.0 7.3 |
| 00 | Major Admission Bodies | 20 | 3 | 19.1 | 7.1 | 19.1 | 1.2 | 19.1 | 1.5 |
| 37 | Careers Wales North West | FWL | 6 | 17.2 | 43 | 19.4 | 48 | 19.8 | 50 |
| 38 | Cwmni Cynnal | FWL | 3 | 17.2 | 72 | 17.0 | 73 | 17.0 | 74 |
| 43 | Snowdonia National Park | 20 | S | 19.5 | 72 | 19.5 | 70 | 19.5 | 74 |
| 76 | Cartrefi Conwy | FWL | 0 | 17.0 | 0 | 17.0 | 0 | 17.0 | 0 |
| 70 | Cartrefi Cymunedol Gwynedd | FWL | 0 | 16.4 | 0 | 16.4 | 0 | 16.4 | 0 |
| 78 | Grwp Llandrillo Menai | 15 | 6 | 18.8 | 118 | 18.8 | 159 | 18.8 | 200 |
| 81 | Police and Crime Commissioner North Wales | 20 | s | 16.3 | 827 | 16.3 | 835 | 16.3 | 844 |
| | Other Scheduled Bodies | | | | | | | | |
| 13 | Caernarfon T.C. | 20 | 3 | 15.4 | 1.1 | 15.4 | 0.7 | 15.4 | 0.2 |
| 14 | Menai Bridge T.C. | 20 | 6 | 20.7 | 0.2 | 20.7 | 0.4 | 20.7 | 0.5 |
| 16 | Bangor C.C. | 20 | 6 | 19.3 | 1.8 | 19.3 | 2.6 | 19.3 | 3.3 |
| 17 | Llangefni T.C. | 20 | 6 | 21.6 | 0 | 21.6 | 0.4 | 21.6 | 0.6 |
| 22 | Beaumaris T.C. | 20 | 6 | 23.0 | 0 | 24.8 | 0 | 26.6 | 0 |
| 27 | Holyhead T.C. | 20 | 6 | 20.2 | 1.3 | 20.2 | 1.5 | 20.2 | 1.6 |
| 28 | Llandudno T.C. | 20 | 3 | 16.3 | 1.3 | 16.3 | 0.9 | 16.3 | 0.6 |
| 66 | Tywyn T.C. | 20 | 6 | 22.8 | 0 | 24.5 | 0 | 26.1 | 0 |
| 68 | Llanllyfni C.C. | 20 | 6 | 21.7 | 0 | 22.3 | 0 | 22.8 | 0 |

| | | Proposed Maximum Deficit | | Contribution Rates and Sums for the year ending | | | | ding | |
|------|------------------------------------------------------|----------------------------------|---------------------------------|-------------------------------------------------|------------------------------|----------------------|------------------------------|----------------------|------------------------------|
| CODE | Employer Name or Pool | Recovery Period (In years) | Phasing Period (In years) | FSR 31.03.15 % | Deficit 31.03.15 £'000 | FSR 31.03.16 % | Deficit 31.03.16 £'000 | FSR 31.03.17 % | Deficit 31.03.17 £'000 |
| 70 | Towyn a Kinmel Bay T.C. | 20 | 3 | 14.2 | 1.8 | 14.2 | 1.0 | 14.2 | 0.2 |
| 72 | Abergele T.C. | 20 | 6 | 19.5 | 0.5 | 19.5 | 0.6 | 19.5 | 0.6 |
| 73 | Colwyn Bay T.C. | 20 | 3 | 17.4 | 1.7 | 17.4 | 1.3 | 17.4 | 0.9 |
| 74 | Blaenau Ffestiniog T.C. | 20 | 6 | 22.2 | 0 | 23.2% | 0 | 24.2% | 0 |
| | Small Admission Bodies | | | | | | | | |
| 11 | North Wales Society for the Blind | FWL | 6 | 18.3 | 6.4 | 18.3 | 8.2 | 18.3 | 10.1 |
| 25 | Cyd-Bwyllgor Claddu Caergybi | FWL | 6 | 24.1 | 0 | 25.0 | 0.5 | 25.0 | 1.3 |
| 34 | Coleg Harlech | FWL | 6 | 19.1 | 21.3 | 19.1 | 30.3 | 19.1 | 38.9 |
| 41 | Cwmni'r Fran Wen | FWL | 3 | 13.7 | 6.9 | 13.7 | 5.4 | 13.7 | 3.8 |
| 61 | Conwy Voluntary Services | FWL | 6 | 20.8 | 3.5 | 20.8 | 5.1 | 20.8 | 7.1 |
| 62 | Medrwn Môn | FWL | 6 | 19.7 | 6.3 | 19.7 | 7.9 | 19.7 | 9.6 |
| 63 | Mantell Gwynedd | FWL | 0 | 22.6 | 0 | 22.6 | 0 | 22.6 | 0 |
| 64 | Canolfan Cynghori Ynys Môn Citizens Advice Bureau | FWL | 6 | 18.0 | 3.1 | 18.0 | 4.3 | 18.0 | 5.5 |
| 67 | Menter Môn | FWL | 3 | 15.9 | 39.1 | 15.9 | 31.9 | 15.9 | 25.4 |
| 69 | Conwy Citizens Advice Bureau | FWL | 6 | 22.5 | 0.5 | 22.5 | 1.3 | 22.5 | 2.1 |
| 71 | CAIS | FWL | 6 | 23.9 | 0 | 24.1 | 6.7 | 24.1 | 13.7 |
| 80 | Jewsons Ltd | FWL | 0 | 18.0 | 0 | 18.0 | 0 | 18.0 | 0 |

*FWL = Future Working Lifetime *S = Statutory tax raising body – no increase in contribution rate * FSR = Future Service Rate

Annex B – Responsibilities of Key Parties

The Administering Authority is required to:

- operate the Fund as per the LGPS Regulations;
- effectively manage any potential conflicts of interest arising from its dual role as Administering Authority and a Fund employer;
- collect employer and employee contributions, and investment income and other amounts due to the Fund;
- ensure that cash is available to meet benefit payments as and when they fall due;
- pay from the Fund the relevant benefits and entitlements that are due;
- invest surplus monies in accordance with the Fund's Statement of Investment Principles (SIP) and LGPS Regulations;
- communicate appropriately with employers so that they fully understand their obligations to the Fund;
- take appropriate measures to safeguard the Fund against the consequences of employer default;
- manage the valuation process in consultation with the Fund's actuary;
- prepare and maintain a FSS and a SIP, after consultation;
- notify the Fund's actuary of material changes which could affect funding (this is covered in a separate agreement with the actuary); and
- monitor all aspects of the fund's performance and funding and amend the FSS/SIP as necessary and appropriate.

The Individual Employer is required to:

- deduct contributions from employees' pay correctly;
- pay all contributions, including their own as determined by the actuary, promptly by the due date;
- have a policy and exercise discretions within the regulatory framework;
- make additional contributions in accordance with agreed arrangements in respect of, for example, augmentation of scheme benefits, early retirement strain; and
- notify the Administering Authority promptly of all changes to its circumstances, prospects or membership, which could affect future funding.

The Fund actuary should:-

- prepare valuations, including the setting of employers' contribution rates. This will involve agreeing assumptions with the Administering Authority, having regard to the FSS and LGPS Regulations, and targeting each employer's solvency appropriately;
- provide advice relating to new employers in the Fund, including the level and type of bonds or other forms of security (and the monitoring of these);
- prepare advice and calculations in connection with bulk transfers and individual benefitrelated matters;
- assist the Administering Authority in considering possible changes to employer contributions between formal valuations, where circumstances suggest this may be necessary;
- advise on the termination of Admission Bodies' participation in the Fund; and
- fully reflect actuarial professional guidance and requirements in the advice given to the Administering Authority.